







REGIONAL REPORT

ON ARMS EXPORTS IN 2017



REGIONAL REPORTON ARMS EXPORTS IN 2017

The South Eastern and Eastern Europe Clearinghouse for the Control of Small Arms and Light Weapons (SEESAC) has a mandate from the United Nations Development Programme (UNDP) and the Regional Cooperation Council (RCC) to support all national and international stakeholders by strengthening national and regional capacity to control and reduce the proliferation and misuse of small arms and light weapons, and thus contribute to enhanced stability, security and development in South Eastern and Eastern Europe.

For further information contact:

SEESAC Coordinator Bulevar Zorana Đinđića 64 11000 Belgrade Serbia

Tel: +381 11 415 5300 Fax: +381 11 415 5359 www.seesac.org

Regional Report on Arms Exports in 2017

Acknowledgements

We would like to express our gratitude to the national authorities responsible for arms exports control in Albania, Bosnia and Herzegovina, Montenegro, Republic of North Macedonia and Serbia, who have made this report possible. The publication of the Regional Report on Arms Exports in 2017 was facilitated by the contribution of the European Union, through the EU Council Decision (CFSP) 2016/2356 in Support of SEESAC Disarmament and Arms Control Activities in South-East Europe adopted within the framework of the EU Strategy to Combat Illicit Accumulation and Trafficking of SALW and their Ammunition.

© SEESAC 2019 - All rights reserved ISBN: 978-86-7728-251-6

Printed by:

Cicero d.o.o. Jovana Žujovića 8 11000 Beograd, Serbia

Circulation: 100 copies

Editor: Nenad Bošković, SEESAC Programme Assistant

This publication has been produced with the financial assistance of the European Union. The views expressed herein can in no way be taken to reflect the official opinion of the European Union, the United Nations Development Programme, or the Regional Cooperation Council. The designations employed and the presentation of material in this publication do not imply the expression of any opinion whatsoever on the part of the European Union, the United Nations Development Programme, or the Regional Cooperation Council, concerning the legal status of any country, territory or area or of its authorities or armed groups, or concerning the delimitation of its frontiers or boundaries.

INTRODUCTION



The decision to produce the regional annual report on arms exports for South East Europe was made in July 2009 in Montenegro, at the "Conference on a Regional Report on Arms Exports" facilitated by SEESAC. On this occasion, representatives of Albania, Bosnia and Herzegovina, Montenegro, Republic of North Macedonia and Serbia agreed on a methodology and committed to publish their arms exports data in a joint publication. Consequently, the first report was published in December 2009. In 2012, Croatia began contributing its data as well, making the Annual Report on Arms Exports in 2010 first six-state effort.

The participating states had, at that time, already been producing national reports that contained detailed information on their respective arms exports. Since 2007, with the support of SEESAC, thirty-nine (39) of these reports have been translated into English language and printed. The national reports should remain the primary source of information on each country's arms exports.

The production of a regional annual report on arms exports is intended to help to consolidate the gains in transparency that have already been made in the region, while also demonstrating an ability and willingness to uphold the commitments associated with the Council Common Position 2008/944/CFSP, defining common rules governing control of exports of military technology and equipment. By contributing to confidence building, through regional cooperation, the Report perfectly aligns with the core purpose of the Arms Trade Treaty (ATT), which all five states are a party to. The report is a practical example of successful co-operation within the framework of the Regional Co-operation Council (RCC).

The present report contains detailed information on conventional arms exports of Albania, Bosnia and Herzegovina, Montenegro, Republic of North Macedonia and Serbia during 2017. A single, unified method for data collection and reporting has been used by all five participating countries and it includes the number and value of all arms export licenses issued in 2017, as well as the value of all exports which were realized based on those licenses, regardless of whether the utilization took place in 2017 or 2018.

Furthermore, the report contains data on transfers to United Nations-mandated or other international missions, key national legislation governing arms transfers, details of regional activities in which at least two states in the region have participated, and contact information for different ministries tasked with controlling transfers of conventional weapons.

While Croatia partook in the compilation of four Regional Reports on Arms Exports covering years 2010 through 2013, following its accession to the European Union on 1 July 2013, Croatia began contributing its data to the EU's Annual Report on Arms Exports instead. Furthermore, starting with the report covering year 2014, Croatia is listed under the European Union countries.

The publication of the Regional Report on Arms Exports in 2017 was made possible by the contribution of the European Union, through the EU Council Decision (CFSP) 2016/2356 in Support of SEESAC Disarmament and Arms Control Activities in South-East Europe adopted within the framework of the EU Strategy to Combat Illicit Accumulation and Trafficking of SALW and their Ammunition.

CONTENTS



ANNEXES

I. BRIEF DESCRIPTION OF EU COMMON MILITARY LIST CATEGORIES	9
II. TABLES SETTING OUT EXPORTS WORLDWIDE, PER DESTINATION AND PER REGION	10
Exports Worldwide	11
Exports Per Destination	11
Exports Per Region	11
Central America and the Caribbean (Antigua and Barbuda, Bahamas, Barbados, Belize, Costa Rica, Cuba, Dominica, Dominican Republic, El Salvador, Grenada, Guatemala, Haiti, Honduras, Jamaica, Mexico, Nicaragua, Panama, Saint Kitts and Nevis, Saint Lucia, Saint Vincent and Grenadines, Trinidad and Tobago)	35
Central Asia (Kazakhstan, Kyrgyzstan, Tajikistan, Turkmenistan, Uzbekistan)	36
European Union (Austria, Belgium, Bulgaria, Croatia, Cyprus, Czech Republic, Denmark, Denmark (Greenland), Denmark (Faeroes), Estonia, Finland, France, France (French Polynesia), France (Mayotte), France (New Caledonia), Germany, Greece, Hungary, Ireland, Italy, Latvia, Lithuania, Luxembourg, Malta, Netherlands, Netherlands (Aruba), Netherlands (Netherlands Antilles), Poland, Portugal, Romania, Slovakia, Slovenia, Spain, Sweden, United Kingdom, United Kingdom (Bermuda), United Kingdom (Cayman Islands), United Kingdom (Channel Islands), United Kingdom (Gibraltar), United Kingdom (St Helena), United Kingdom (Turcs and Caicos Islands)	38
Middle East (Bahrain, Egypt, Iran, Iraq, Israel, Jordan, Kuwait, Lebanon, Oman, Palestinian controlled territories, Qatar, Saudi Arabia, Syria, United Arab Emirates, Yemen)	40
South Asia (Afghanistan, Bangladesh, Bhutan, India, Maldives, Nepal, Pakistan, Sri Lanka)	42
North America (Canada, United States)	44

North East Asia (China (Mainland), China (Hong Kong), China (Macao), Korea (Democratic People's Republic of), Korea (Republic of), Japan, Mongolia, Taiwan)	46
Oceania (Australia, Fiji, Kiribati, Marshall Islands, Micronesia (Fed. States of), Nauru, New Zealand, Palau, Papua New Guinea, Samoa, Solomon Islands, Tonga, Tuvalu, Vanuatu)	47
Other European Countries (Albania, Andorra, Armenia, Azerbaijan, Belarus, Bosnia and Herzegovina, Georgia, Holy See, Iceland, Liechtenstein, Republic of North Macedonia, Kosovo*, Republic of Moldova, Monaco, Montenegro, Norway, Russian Federation, Serbia, St Marino, Switzerland, Turkey, Ukraine)	48
South America (Argentina, Bolivia, Brazil, Chile, Colombia, Ecuador, Guyana, Paraguay, Peru, Suriname, Uruguay, Venezuela)	50
North Africa (Algeria, Libya, Morocco, Tunisia)	51
South East Asia (Brunei, Cambodia, Indonesia, Laos, Malaysia, Myanmar, Philippines, Singapore, Thailand, Timor Leste, Vietnam)	52
Sub-Saharan Africa (Angola, Benin, Botswana, Burkina Faso, Burundi, Cameroon, Cape Verde, Central African Republic, Chad, Comoros, Congo (Republic of), Congo (Democratic Republic of), Djibouti, Equatorial Guinea, Eritrea, Ethiopia, Gabon, Gambia, Ghana, Guinea, Guinea-Bissau, Ivory Coast, Kenya, Lesotho, Liberia, Madagascar, Malawi, Mali, Mauritania, Mauritius, Mozambique, Namibia, Niger, Nigeria, Rwanda, Sao Tome and Principe, Senegal, Seychelles, Sierra Leone, Somalia, South Africa, Sudan, South Sudan, Swaziland, Tanzania, Togo, Uganda, Zambia, Zimbabwe)	54
III. TABLE SHOWING EXPORTS TO UNITED NATIONS-MANDATED OR OTHER INTERNATIONAL MISSIONS IN 2017	56
IV. INFORMATION ON NATIONAL LEGISLATION RELEVANT TO ARMS EXPORT CONTROL	57
V. TABLE OF REGIONAL ACTIVITIES, WHICH STATES PARTICIPATED IN DURING 2017	61
VI. TABLE SHOWING INTERNET ADDRESSES AND CONTACT DETAILS OF NATIONAL AUTHORITIES RESPONSIBLE FOR ARMS EXPORT CONTROL	62

[&]quot;References to Kosovo shall be understood to be in the context of Security Council resolution 1244 (1999)."

ANNEXES



The information on Conventional Arms Exports by Albania, Bosnia and Herzegovina, Montenegro, Republic of North Macedonia and Serbia based on the licenses issued in the period from 1 January to 31 December 2017. The attached tables contain the following information:

- I. BRIEF DESCRIPTION OF EU COMMON MILITARY LIST CATEGORIES
- II. TABLES SETTING OUT EXPORTS WORLDWIDE, PER DESTINATION AND PER REGION
 Figures are broken down by state, and where possible by EU Common Military List category, where
 (a) = number of licenses issued, (b) = value of licenses issued in Euros and (c) = the value of arms exports in Euros (1) (2) (3) (4) (5)
- III. TABLE SHOWING EXPORTS TO UNITED NATIONS-MANDATED OR OTHER INTERNATIONAL MISSIONS IN 2017
- IV. INFORMATION ON NATIONAL LEGISLATION RELEVANT TO ARMS EXPORT CONTROL
- V. TABLE OF REGIONAL ACTIVITIES WHICH STATES PARTICIPATED IN DURING 2017
- VI. TABLE SHOWING INTERNET ADDRESSES AND CONTACT DETAILS OF NATIONAL AUTHORITIES RESPONSIBLE FOR ARMS EXPORT CONTROL

³ Concerning the Republic of Serbia:

The Annual Report of the Republic of Serbia includes, inter alia, data on arms exports broken down by export destination – i.e. the country of the buyer, together with the data on the end-user country - while agreed method in the Regional Report is to have data broken down only by end-user country. For this reason, data from the annual report of the Republic of Serbia may be different from the data published in the Regional Report on Arms Exports.

The Republic of Serbia's national regulations allow for situations where a number of different products, which may cover a range of different control categories, are attached to one license. Such transfers have been marked with a single asterisk (*).

⁴ Concerning Montenegro:

Montenegro's national regulations allow for situation where a number of different products, which may cover a range of different control categories, are attached to one license. Such transfers have been marked with two asterisks (**).

Concerning Albania:

In instances when Albania donates items covered by the Military List categories, no monetary value is assigned to the export license or the utilized export. These instances are marked with three asterisks (***).

In many cases, transfers of controlled goods may pass through two or more states covered by this report before being delivered to their final destination. For this reason, there is likely to be a considerable amount of 'double counting' in this report, with the same transfer being reported multiple times by different states. The report should not, therefore, be used to generate an estimate of the combined value of the region's arms exports.

² To make the table more readable, nil values are omitted, and empty rows deleted.

BRIEF DESCRIPTION OF EU COMMON MILITARY LIST CATEGORIES FOR 2017⁽⁶⁾



As adopted by the Council on 6 March 2017 (CFSP 2017/C 097/01)

- ML1 Smooth-bore weapons with a calibre of less than 20 mm, other arms and automatic weapons with a calibre of 12,7 mm (calibre 0,50 inches) or less and accessories and specially designed components therefor
- ML2 Smooth-bore weapons with a calibre of 20 mm or more, other weapons or armament with a calibre greater than 12,7 mm (calibre 0,50 inches), projectors and accessories, and specially designed components therefor
- ML3 Ammunition and fuze setting devices, and specially designed components therefor
- ML4 Bombs, torpedoes, rockets, missiles, other explosive devices and charges and related equipment and accessories, and specially designed components therefor
- ML5 Fire control, and related alerting and warning equipment, and related systems, test and alignment and countermeasure equipment, specially designed for military use, and specially designed components and accessories therefor
- ML6 Ground vehicles and components
- ML7 Chemical agents, "biological agents", "riot control agents", radioactive materials, related equipment, components and materials
- ML8 'Energetic materials', and related substances
- ML9 Vessels of war (surface or underwater), special naval equipment, accessories, components and other surface vessels
- ML10 'Aircraft', 'lighter-than-air vehicles', 'Unmanned Aerial Vehicles' ('UAVs'), aero-engines and 'aircraft' equipment, related equipment and components, specially designed or modified for military use
- ML11 Electronic equipment, 'spacecraft' and components, not specified elsewhere on the EU Common Military List
- ML12 High velocity kinetic energy weapon systems and related equipment, and specially designed components therefor
- ML13 Armoured or protective equipment, constructions and components
- ML14 'Specialised equipment for military training' or for simulating military scenarios, simulators specially designed for training in the use of any firearm or weapon specified by ML1 or ML2, and specially designed components and accessories therefor
- ML15 Imaging or countermeasure equipment, specially designed for military use, and specially designed components and accessories therefor
- ML16 Forgings, castings and other unfinished products, specially designed for items specified by ML1 to ML4, ML6, ML9, ML10, ML12 or ML19
- ML17 Miscellaneous equipment, materials and 'libraries', and specially designed components therefor
- ML18 'Production' equipment and components
- ML19 Directed Energy Weapon (DEW) systems, related or countermeasure equipment and test models, and specially designed components therefor
- ML20 Cryogenic and 'superconductive' equipment, and specially designed components and accessories therefor
- ML21 'Software'
- ML22 'Technology'

⁶ Full description of the military list categories as adopted by the Council on 07 March 2017 (CFSP 2017/C 097/01) can be found on http://www.seesac.org/f/docs/SALW-Resources/EU-Common-Military-List-2017.pdf

2 TABLES SETTING OUT EXPORTS PER DESTINATION, PER REGION AND WORLDWIDE

ARMS EXPORTS WORLDWIDE IN 2017

		ML 1	ML 2	ML 3	ML 4	ML 5	ML 6	ML 7	ML 8
Albania***	а	2	2	1	1		1		
	b	9 059	57 241	1 515 114	535 000				
	С	9 059	57 241	1 430 781	535 000				
Bosnia and Herzegovina	а	25	17	160	6	5	7		1
	b	3 572 009	4 063 172	226 064 479	4 119 696	7 704 093	192 923		30 723
	С	1 361 830	3 286 593	86 540 274	4 073 696	7 704 093	192 923		30 723
Republic of North Macedonia	а			20	8				
	b			12 108 800	224 442				
	С			12 108 800	224 442				
Montenegro**	а	14		1	13				6
	b	399 325		516 021	3 598 710				2 470 375
	С	211 199		500 974	2 728 761				1 471 795
Serbia*	а	84	19	146	23	5	3	1	58
	b	115 070 041	9 948 054	463 112 989	63 276 352	2 543 005	517 030	10 000	63 223 093
	С	22 852 683	5 775 485	153 281 593	29 423 026	2 543 005	517 030	10 000	27 473 428
TOTAL PER ML category	а	125	38	328	51	10	11	1	65
	b	119 050 434	14 068 467	703 317 402	71 754 200	10 247 098	709 953	10 000	65 724 191
	С	24 434 771	9 119 319	253 862 422	36 984 925	10 247 098	709 953	10 000	28 975 946

		ML 9	ML 10	ML 11	ML 13	ML 14	ML 15	ML 18	ML 22	TOTAL per destination
Albania***	а									7
	b									2 116 414
	С									2 032 081
Bosnia and Herzegovina	а			1		1		1		224
Herzegovina	b			104 225		50 250 000		5 755		296 107 075
	С			104 225		348 500		5 755		103 648 612
Republic of North Macedonia	а									28
	b									12 333 242
	С									12 333 242
Montenegro**	а		13							47
	b		1 519 856							8 504 287
	С		1 478 700							6 391 429
Serbia*	а	11	3		6		11	7	8	367
	b	44 844	940 265	203	1 709 368		15 000	2 536 387	3 847 759	726 794 389
	С	44 844	341 858	203	598 888		15 000	649 748	1 357 577	244 884 367
TOTAL PER ML		1	16	1	6	1	1	0	0	670
category	<u>а</u> b	44 844	2 460 121	104 428	1 709 368	50 250 000	15 000	<u>8</u> 2 542 142	8 3 847 759	673 1 045 855 406
	С	44 844	1 820 558	104 428	598 888	348 500	15 000	655 503	1 357 577	369 289 731

EXPORTS WORLDWIDE



369,289,731 €

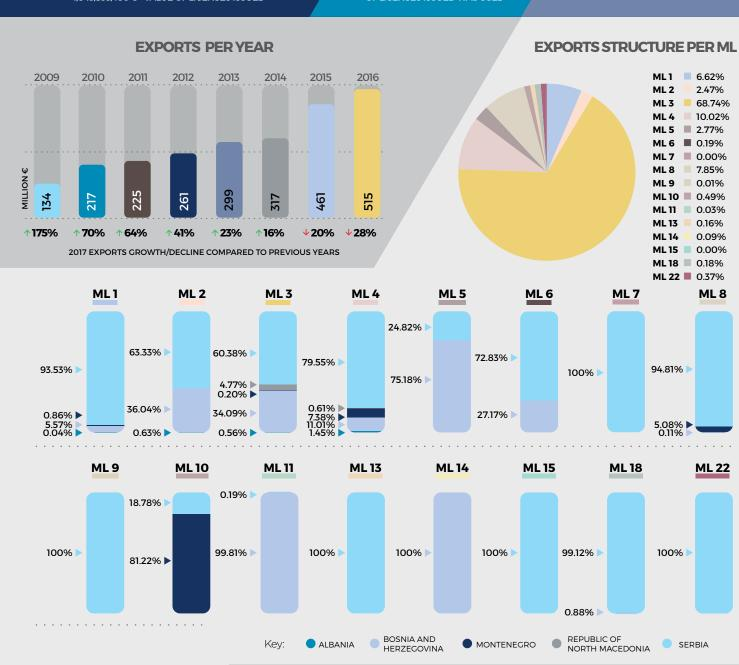
1,045,855,406 € - VALUE OF LICENSES ISSUED

35.31%

OF LICENSES ISSUED WAS USED

†673

LICENSES ISSUED WORLDWIDE



0.55%

28.07%

1.73% 🔻 🔻 3.34%

STRUCTURE OF REALIZED EXPORTS

66.31%

ARMS EXPORTS PER DESTINATION IN 2017

ML 1

78 796

78 796

78 796

78 796

フ
5
Q
-
S
フ
5
Q
_
O
Ľ

Serbia	а
	b
	С
TOTAL PER ML	
category	а
	b
	С

Bosnia and Herzegovina

		ML3	TOTAL per destination
Bosnia and			
Herzegovina	a	11	1
	b	224 000	224 000
	С	224 000	224 000
TOTAL PER ML category	а	1	1
	b	224 000	224 000
	С	224 000	224 000

а

b

ALGERIA

ALBANIA

		ML 1	ML 2	ML 3	ML 18	ML 22	TOTAL per destination
Serbia*	а	1		1	1		3
	b	375 321	217 401	998 340	980 928	116 000	2 687 989
	С	137 035					137 035
TOTAL PER ML category	а	1		1	1		3
	b	375 321	217 401	998 340	980 928	116 000	2 687 989
	С	137 035					137 035

TOTAL per destination

17 127 207

17 127 207

36 469 056

36 469 056

53 596 263

53 596 263

7

10

ML 5

7 604 700

7 604 700

7 604 700

7 604 700

ML3

9 522 507

9 522 507

36 390 260

36 390 260

45 912 767

45 912 767

8

ANGOLA

	ML1	TOTAL per destination
а	1	1
b	1 045 750	1 045 750
С	684 205	684 205
а	1	1
b	1 045 750	1 045 750
С	684 205	684 205
	b c a b	a 1 b 1045 750 c 684 205 a 1 b 1045 750

ARGENTINA

		ML 10	TOTAL per destination
Montenegro	а	1	1
	b	2 600	2 600
	С	2 600	2 600
TOTAL PER ML category	а	1	1
	b	2 600	2 600
	С	2 600	2 600

⋖
<u>ے</u>
щ
Σ
r
7

		ML 2	ML 3	TOTAL per destination
Serbia*	а	1	1	2
	b	444 912	316 653	761 565
	С	169 110	316 653	485 763
TOTAL PER ML category	а	1	1	2
	b	444 912	316 653	761 565
	С	169 110	316 653	485 763

AUSTRALIA

		ML 1	ML 3	TOTAL per destination
Bosnia and Herzegovina	а		1	1
	b		956	956
	С		956	956
Serbia	а	1	2	3
	b	10 288	1 775 595	1 785 883
	С		1 748 595	1 748 595
TOTAL PER ML category	а	1	3	4
	b	10 288	1 776 551	1 786 839
	С		1 749 551	1 749 551

AUSTRIA

		ML 1	ML 3	ML 4	ML 8	ML 13	TOTAL per destination
Bosnia and							
Herzegovina	а	3	3_	2			8
	b	711 941	3 428 000	37 800			4 177 741
	С	68 688	347 800				416 488
Montenegro	а	4					4
	b	270 748	15 047				285 795
	С	122 802					122 802
Serbia*	а	2	3		4	1	10
	b	192 927	6 309 482		158 200	1 020 000	7 680 609
	С	192 927	653 367		158 200	14 580	1 019 074
TOTAL PER ML							
category	а	9	6	2	4	1	22
	b	1 175 616	9 752 529	37 800	158 200	1 020 000	12 144 145
	С	384 417	1 001 167		158 200	14 580	1 558 364

AZERBAIJAN

		ML 1	ML 2	ML 4	ML 8	ML 18	ML 22	TOTAL per destination
Serbia*	а	2	2	1	2	3		10
	b	112 700	454 713	2 032 628	374 250	311 926	54 000	3 340 218
	С	13 804	454 713	2 032 628		41 110		2 542 256
TOTAL PER ML category	а	2	2	1	2	3		10
	b	112 700	454 713	2 032 628	374 250	311 926	54 000	3 340 218
	С	13 804	454 713	2 032 628		41 110		2 542 256

		ML 1	ML 3	ML 5	ML 6	ML 10	TOTAL per destination
Bosnia and Herzegovina	а			2			2
	b			84 542	·		84 542
	С			84 542			84 542
Montenegro**	а					3	3
	b		6 469			105 230	111 699
	С		6 469			105 230	111 699
Serbia	а	1	1		1		3
	b	315 064	1 131 714		441 411		1 888 188
	С	315 064	1 131 714		441 411		1 888 188
TOTAL PER ML			,				
category	а	1	1	2	11	3	8
	b	315 064	1 138 183	84 542	441 411	105 230	2 084 429
	С	315 064	1 138 183	84 542	441 411	105 230	2 084 429

		ML 3	ML 8	TOTAL per destination
Serbia	а	1	2	3
	b	40 090	168 200	208 290
	С			
TOTAL PER ML category	а	1	2	3
	b	40 090	168 200	208 290

		ML 3	ML 8	ML 18	TOTAL per destination
Bosnia and		1		1	2
Herzegovina	a_			!	2
	b	11 920		5 755	17 675
	С	11 920		5 755	17 675
Serbia	а	6	2		8
	b	11 333 146	319 854		11 653 000
	С	2 490 530	319 854		2 810 384
TOTAL PER ML					
category	а	7	2	1	10
	b	11 345 066	319 854	5 755	11 670 675
	С	2 502 450	319 854	5 755	2 828 059

		ML 1	ML 2	ML 3	ML 4	ML 6	ML 7	ML 8
Montenegro	а	1			1			
	b	2 500			16 200			
	С	2 500			7 020			
Serbia	а	8	2	7		1	1	8
	b	646 932	37 041	584 875		6 600	10 000	10 859 030
	С	646 332	37 041	584 875		6 600	10 000	9 517 113
TOTAL PER ML			,					
category	а	9	2	7	1	11	11	8
	b	649 432	37 041	584 875	16 200	6 600	10 000	10 859 030
	С	648 832	37 041	584 875	7 020	6 600	10 000	9 517 113

		ML 18	ML 22	TOTAL per destination
Montenegro	а			2
	b			18 700
	С			9 520
Serbia	а	1	1	29
	b	3 630	27 309	12 175 416
	С	3 630	27 309	10 832 899
TOTAL PER ML				
category	а	1_	1	31
	b	3 630	27 309	12 194 116
	С	3 630	27 309	10 842 419

		ML 1	ML 2	ML 3	ML 4	ML 8	ML 10
Albania	а	1	1	1	1		
	b	9 059	57 241	1 515 114	535 000		
	С	9 059	57 241	1 430 781	535 000		
Bosnia and Herzegovina	а		1	3			
	b		910 000	11 711 433			
	С		910 000	3 193 644			
Republic of North Macedonia	а				1		
	b				24 250		
	С				24 250		
Serbia*	а	1		7	3	20	1
	b	9 788		8 413 855	4 925 000	36 411 308	498 892
	С	9 788		5 844 535	2 722 000	9 986 128	298 185
TOTAL PER ML category	а	2	2	11	5	20	1
Category -	a b	18 847	967 241	21 640 402	5 484 250	36 411 308	498 892
	С	18 847	967 241	10 468 960	3 281 250	9 986 128	298 185

		ML 22 TOTAL per destination
Albania	а	4
	b	2 116 414
	С	2 032 081
Bosnia and Herzegovina	а	4
	b	12 621 433
	С	4 103 644
Republic of North Macedonia	а	1
	b	24 250
	С	24 250
Serbia*	а	32
	b	1 200 000 51 458 843
	С	18 860 636
TOTAL PER ML category	а	41
	b	1 200 000 66 220 940
	С	25 020 611

		ML1	TOTAL per destination
Serbia	а	1	1
	b	309 542	309 542
	С	309 542	309 542
TOTAL PER ML category	а	1	1
	b	309 542	309 542
	С	309 542	309 542

-	١
E	į
Z	2
=	5
7	į
H	
Ξ	9
n	f

		ML 1	ML 3	TOTAL per destination
Bosnia and Herzegovina	а	1		1
	b	231 173		231 173
	С			
Serbia	а	1	2	3
	b	533 333	5 670 851	6 204 183
	С			
TOTAL PER ML category	а	2	2	4
	b	764 506	5 670 851	6 435 356
	С			

CAMEROON

		ML 2	ML 3	ML 4	ML 13	ML 22	TOTAL per destination
Bosnia and			-				
Herzegovina	a		l				<u> </u>
	b		385 200				385 200
	С		183 340				183 340
Republic of North Macedonia	а	·		1			1
	b			3 000			3 000
	С			3 000			3 000
Serbia*	а		1	1		1	3
	b	10 797	3 271 850	465 500	390 500	33 786	4 172 432
	С	10 797	869 360	465 500	390 500	33 786	1 769 942
TOTAL PER ML							
category	а		2	2		1_	5_
	b	10 797	3 657 050	468 500	390 500	33 786	4 560 632
	С	10 797	1 052 700	468 500	390 500	33 786	1 956 282

CANADA

		ML 1	ML 3	TOTAL per destination
Serbia	а	1	4	5
	b	156 863	1 370 872	1 527 735
	С	9 412	739 339	748 751
TOTAL PER ML category	а	1	4	5
	b	156 863	1 370 872	1 527 735
	С	9 412	739 339	748 751

CHAD

		ML 3	TOTAL per destination
Bosnia and Herzegovina	а	1	1
Herzegovilla	а	1	<u> </u>
	b	239 250	239 250
	С	239 250	239 250
TOTAL PER ML		·	_
category	а	1	1
	b	239 250	239 250
	С	239 250	239 250

ш
=
ı

		ML 3	TOTAL per destination
Bosnia and Herzegovina	а	1	1
	b	8 049	8 049
	С	8 049	8 049
Serbia	а	2	2
	b	4 385 123	4 385 123
	С	4 385 123	4 385 123
TOTAL PER ML category	а	3	3
	b	4 393 172	4 393 172
	C	4 393 172	4 393 172

		ML 1	TOTAL per destination
Serbia	а	1	1
	b	4 260	4 260
	С	4 260	4 260
TOTAL PER ML category	а	1	1
	b	4 260	4 260
	С	4 260	4 260

		ML 1	ML 3	TOTAL per destination
Bosnia and Herzegovina	а	1		1
	b	43 865		43 865
	С	43 865		43 865
Serbia	а		1	1
	b		108 758	108 758
	С		108 758	108 758
TOTAL PER ML				
category	а	1	1	2
	b	43 865	108 758	152 623
	С	43 865	108 758	152 623

		ML1	ML 13	TOTAL per destination
Montenegro	а	1		1
	b	2 807		2 807
	С	2 807		2 807
Serbia	а	2	1	3
	b	369 978	16 063	386 041
	С			
TOTAL PER ML				
category	а	3	1	4
	b	372 785	16 063	388 847
	С	2 807		2 807

	ŀ		
	Ę	<u> </u>	
	ί)
	L	Ī	
į			

		ML1	ML 3	ML 4	ML 5	ML 6	TOTAL per destination
Bosnia and Herzegovina	а		4		1	3	8
	b		4 065 547		9 339	15 603	4 090 489
	С		3 785 827		9 339	15 603	3 810 769
Montenegro	а	1					1
	b	2 264					2 264
	С	2 264					2 264
Serbia	а	1	1	1			3
	b	13 695	108 649	15 180			137 524
	С	13 695	54 513	15 180			83 388
TOTAL PER ML							
category	а	2	5	11	1	3	12
	b	15 959	4 174 196	15 180	9 339	15 603	4 230 277
	С	15 959	3 840 340	15 180	9 339	15 603	3 896 421

		ML 1	ML 2	ML 3	ML 4	ML 22	TOTAL per destination
Bosnia and		,	1	1			
Herzegovina	а		<u> </u>	l			2
	b		55 196	546 720			601 916
	С			341 700			341 700
Republic of North Macedonia	а	,		1			1
	b			26 000			26 000
	С			26 000			26 000
Serbia*	а	2		3			5
	b	220 537	25 935	1 922 311	1 803	2 020	2 172 606
	С	55 185	25 935	11 877	1 803	2 020	96 820
TOTAL PER ML							
category	а	2	11	5			8
	b	220 537	81 131	2 495 031	1 803	2 020	2 800 522
	С	55 185	25 935	379 577	1 803	2 020	464 520

		ML 3	TOTAL per destination
Bosnia and Herzegovina	а	7	7
	b	719 415	719 415
	С	585 864	585 864
TOTAL PER ML category	а	7	7
	b	719 415	719 415
	С	585 864	585 864

		ML 1	ML 3	ML 4	ML 9	ML 13	TOTAL per destination
Bosnia and Herzegovina	а	3	5	1			9
Tierzegovina				000 1 41			
	b	844 543	5 175 483	923 141			6 943 167
	С	53 079	4 830 483	923 141			5 806 703
Serbia	а		1		1	1	3
	b		2 007 840		44 844	22 380	2 075 064
	С		2 007 840		44 844	22 380	2 075 064
TOTAL PER ML							
category	а	3	6	11	11	11_	12
	b	844 543	7 183 323	923 141	44 844	22 380	9 018 231
	С	53 079	6 838 323	923 141	44 844	22 380	7 881 767

		ML 3	TOTAL per destination
Bosnia and Herzegovina	а	1	1
	b	110	110
	С	110	110
TOTAL PER ML category	а	1	1
	b	110	110
·	С	110	110

		ML 1	ML 2	ML 3	ML 4	ML 8	ML 10
Bosnia and Herzegovina	а			1			
Tierzegovina							
	b			70 140			
	С			70 140			
Montenegro	а	1					
	b	3 950		10	153		366
	С	3 950		10	153		366
Serbia*	а	1	1	1		2	
	b	19 190	17 575	1 018 495		2 043 600	
	С	19 190	17 575	724 780		2 043 600	
TOTAL PER ML							
category	а	2	11	2		2	
	b	23 140	17 575	1 088 645	153	2 043 600	366
	С	23 140	17 575	794 930	153	2 043 600	366

		ML 18	TOTAL per destination
Bosnia and			
Herzegovina	a		1
	b		70 140
	С		70 140
Montenegro**	а		1
	b		4 479
	С		4 479
Serbia*	а	1	6
	b	9 395	3 108 255
	С		2 805 145
TOTAL PER ML			
category	а	1	8
	b	9 395	3 182 874
	С		2 879 764

FRANCE (NEW CALEDONIA)

		ML 1	TOTAL per destination
Serbia	а	1	1
	b	9 452	9 452
	С	9 452	9 452
TOTAL PER ML category	а	1	1
	b	9 452	9 452
	С	9 452	9 452

>
_
4
◁
>
~
n
ш
/ -

		ML 1	ML 3	TOTAL per destination
Bosnia and				
Herzegovina	а	1_	2	3_
	b	126 500	865 884	992 384
	С	72 500	865 844	938 344
Republic of North Macedonia	а		1	1
	b		1 300 000	1 300 000
	С		1 300 000	1 300 000
Serbia	а	2		2
	b	170 750		170 750
	С	5 750		5 750
TOTAL PER ML				
category	а	3	3	6
	b	297 250	2 165 884	2 463 134
	С	78 250	2 165 844	2 244 094

CHANA

		ML 3	TOTAL per destination
Serbia	а	1	1
	b	537 516	537 516
	С	537 516	537 516
TOTAL PER ML category	а	1	1
	b	537 516	537 516
	С	537 516	537 516

GREECE

		ML 3	TOTAL per destination
Bosnia and Herzegovina	а	1	1
	b	230 200	230 200
	С		
TOTAL PER ML category	а	1	1
	b	230 200	230 200
	С		

GUATEMALA

		ML 3	TOTAL per destination
Bosnia and			
Herzegovina	a	I	<u> </u>
	b_	131 800	131 800
	С	131 800	131 800
Serbia	а	1	1
	b	205 569	205 569
	С	205 569	205 569
TOTAL PER ML			
category	а	2	2
	b	337 369	337 369
	С	337 369	337 369

		ML1	ML 3	ML 8	TOTAL per destination
Bosnia and Herzegovina	а		3		3
	b		1 042 355		1 042 355
	С		518 480		518 480
Serbia	а	1	1	2	4
	b	84	185 000	619 610	804 694
	С		185 000	255 610	440 610
TOTAL PER ML category	а	1	4	2	7
	b	84	1 227 355	619 610	1 847 049
	С		703 480	255 610	959 090

		ML 3	TOTAL per destination
Serbia	а	1	1
	b	2 008	2 008
	С		
TOTAL PER ML category	а	1	1
	b	2 008	2 008
	С		

		ML 2	ML 3	ML 4	ML 8	ML 10	TOTAL per destination
Bosnia and Herzegovina	а		2				2
	b		2 895 899				2 895 899
	С		2 895 899				2 895 899
Montenegro**	а				1		1
	b				63 375	74 560	137 935
	С				63 375	74 560	137 935
Serbia*	а	1	7	1			9
	b	810 000	12 704 058	196 309			13 710 367
	С	810 000	12 703 652	196 309			13 709 960
TOTAL PER ML							
category	а	1	9	11_	1		12
	b	810 000	15 599 957	196 309	63 375	74 560	16 744 201
	С	810 000	15 599 551	196 309	63 375	74 560	16 743 794

		ML 1	ML 3	ML 4	ML 10	TOTAL per destination
Montenegro**	а	1	,			1
	b	3 222	2	16	76	3 316
	С	3 222	2	16	76	3 316
Serbia	а	1	1			2
	b	2 529 878	1 063 734			3 593 612
	С	2 529 878				2 529 878
TOTAL PER ML category	а	2	1			3
	b	2 533 100	1 063 736	16	76	3 596 928
	С	2 533 100	2	16	76	2 533 194

		ML3	ML 4	ML 8	TOTAL per destination
Bosnia and Herzegovina	а	5			5
	b	300 223			300 223
	С	157 353			157 353
Republic of North Macedonia	а		3		3
	b		195 000		195 000
	С		195 000		195 000
Serbia	а	11	2	1	
	b	52 288	1 727 077	2 197 800	3 977 165
	С	23 007	701 863	1 195 193	1 920 063
TOTAL PER ML category	а	6	5	1	12
	b	352 511	1 922 077	2 197 800	4 472 388
	С	180 360	896 863	1 195 193	2 272 416
		ML 3	ML 8	TOTAL per destination	
Bosnia and Herzegovina	а	3		3	
	b	457 274		457 274	
	С	64 112		64 112	

		ML3	ML 8	101AL per destination
Bosnia and Herzegovina	а	3		3
	b	457 274		457 274
	С	64 112		64 112
Serbia	а	1	1	2
	b	6 009 070	358 375	6 367 445
	С	368 870	11 750	380 620
TOTAL PER ML				
category	а	4	1	5
	b	6 466 344	358 375	6 824 719
	С	432 982	11 750	444 732
·			·	·

		ML 1	ML 2	ML 3	TOTAL per destination
Bosnia and Herzegovina	а			1	1
	b			243 638	243 638
	С			243 638	243 638
Serbia*	а		1		1
	b	39 237	69 020		108 256
	С	39 237	69 020		108 256
TOTAL PER ML category	а		1	1	2
	b	39 237	69 020	243 638	351 894
	С	39 237	69 020	243 638	351 894

		ML 1	ML 2	ML 6	TOTAL per destination
Albania***	а	1	1	1	3
	b				
	С				
TOTAL PER ML category	а	1	1	1	3
	b		·		
	С				

IVORY COAST

		ML 2	ML 3	ML 10	ML 13	TOTAL per destination
Montenegro	а			1		1
	b			50 214		50 214
	С			50 214		50 214
Serbia*	а	1			1	2
	b	9 350	1 056		168 601	179 007
	С	9 350	1 056		79 603	90 009
TOTAL PER ML category	а	1		1	1	3
	b	9 350	1 056	50 214	168 601	229 221
	С	9.350	1 056	50 214	79 603	140 223

		ML 1	ML 2	ML 3	ML 4	TOTAL per destination
Bosnia and Herzegovina	а		1	2		3
	b		7 506	458 200		465 706
	С		7 506	236 200		243 706
Serbia*	а	1		7		8
	b	710 000		3 018 891	52 442	3 781 334
	С	710 000		1 776 391	52 442	2 538 834
TOTAL PER ML category	а	1	1	9		11
	b	710 000	7 506	3 477 091	52 442	4 247 040
	С	710 000	7 506	2 012 591	52 442	2 782 540

		ML 3	TOTAL per destination
Bosnia and Herzegovina	а	1	1
	b	1 606	1 606
	С	1 606	1 606
TOTAL PER ML category	а	1	1
	b	1 606	1 606
	С	1 606	1 606

		ML 4	TOTAL per destination
Republic of			
North Macedonia	a_	1	1
	b	154	154
	С	154	154
TOTAL PER ML			
category	а	1	1
	b	154	154
	С	154	154

		ML 3	TOTAL per destination
Bosnia and Herzegovina	а	3	3
	b	173 955	173 955
	С	64 655	64 655
TOTAL PER ML category	а	3	3
	b	173 955	173 955
	С	64 655	64 655

		ML1	ML 3	ML 8	TOTAL per destination
Bosnia and Herzegovina	а		3		3
	b		649 903		649 903
	С		504 337		504 337
Montenegro	а	2			2
	b	3 210			3 210
	С	2 530			2 530
Serbia	а	11		1	2
	b	7 680		375 299	382 979
	С	7 680		375 299	382 979
TOTAL PER ML					
category	а	3	3	1	7
	b	10 890	649 903	375 299	1 036 092
	С	10 210	504 337	375 299	889 846

		ML 1	TOTAL per destination
Serbia	а	2	2
	b	21 540	21 540
	С	17 830	17 830
TOTAL PER ML category	а	2	2
	b	21 540	21 540
	С	17 830	17 830

		ML 1	ML 3	ML 4	ML 5	ML 8	ML 11	ML 13
Bosnia and Herzegovina	а		1		1			
	b		1 598 000		5 512			
	С		2 800		5 512			
Serbia*	а	2	8			1	·	1
	b	35 402	1 889 947	1 378		43 783	203	50 375
	С	35 402	944 497	1 378		43 783	203	50 375
TOTAL PER ML category	а	2	9		1	1		1
	b	35 402	3 487 947	1 378	5 512	43 783	203	50 375
	С	35 402	947 297	1 378	5 512	43 783	203	50 375

		ML 22	TOTAL per destination
Bosnia and			
Herzegovina	a		2
	b		1 603 512
	С		8 312
Serbia*	а	1	13
	b	39 996	2 061 083
	С	33 610	1 109 247
TOTAL PER ML			
category	а	1	15
	b	39 996	3 664 595
	С	33 610	1 117 559

		ML 1	ML 5	ML 10	ML 18	ML 22	TOTAL per destination
Serbia*	а	2	2	2	1	2	9
	b	98 198	2 291 619	441 373	625 500	1 401 927	4 858 617
	С		2 291 619	43 673		697 252	3 032 544
TOTAL PER ML category	а	2	2	2	1	2	9
	b	98 198	2 291 619	441 373	625 500	1 401 927	4 858 617
	С		2 291 619	43 673		697 252	3 032 544

		ML 1	ML 3	ML 14	ML 18	ML 22	TOTAL per destination
Bosnia and Herzegovina	а	1	1	1			3
	b	18 819	525 000	50 250 000			50 793 819
	С		525 000	348 500			873 500
Serbia*	а				1		1
	b				70 000	30 000	100 000
	С				70 000	30 000	100 000
TOTAL PER ML category	а	1	1	1	1		4
	b	18 819	525 000	50 250 000	70 000	30 000	50 893 819
	С	·	525 000	348 500	70 000	30 000	973 500

		ML3	TOTAL per destination
Serbia	а	1	1
	b	511 310	511 310
	С	511 310	511 310
TOTAL PER ML category	а	1	1
	b	511 310	511 310
	С	511 310	511 310

		ML 3	TOTAL per destination
Serbia	а	2	2
	b	278 210	278 210
	С	278 210	278 210
TOTAL PER ML category	а	2	2
	b	278 210	278 210
	С	278 210	278 210

		ML 4	ML 10	TOTAL per destination
Montenegro**	а	1		1
	b	99 450	40 920	140 370
	С	99 450	40 920	140 370
TOTAL PER ML category	а	1		1
	b	99 450	40 920	140 370
	С	99 450	40 920	140 370

	<	1	ĺ
ì			
È			
þ	į	2	

		ML 1	ML 3	ML 4	TOTAL per destination
Montenegro**	а	1			1
	b	67 265	64 062		131 326
	С	67 265	64 062		131 326
Serbia*	а	1		1	2
	b	376 470	209 150	388 182	973 802
	С	376 470	209 150	388 182	973 802
TOTAL PER ML category	а	2		1	3
	b	443 735	273 212	388 182	1 105 128
	С	443 735	273 212	388 182	1 105 128

S
4
S
<
~
뜻
\mathbf{O}
7
_

		ML 3	TOTAL per destination
Bosnia and Herzegovina	а	1	1
	b	148	148
	С	148	148
Serbia	а	2	2
	b	705 140	705 140
	С	705 140	705 140
TOTAL PER ML category	а	3	3
	b	705 288	705 288
	С	705 288	705 288

OMAN

		ML 1	ML 3	TOTAL per destination
Bosnia and Herzegovina	а		1	1
	b		922 380	922 380
	С		237 718	237 718
Serbia	а	3		3
	b	2 114 925		2 114 925
	С	2 114 925		2 114 925
TOTAL PER ML category	а	3	1	4
	b	2 114 925	922 380	3 037 305
·	С	2 114 925	237 718	2 352 643

PAKISTAN

		ML 1	ML 3	TOTAL per destination
Bosnia and Herzegovina	а		2	2
	b		2 375 805	2 375 805
	С		196 406	196 406
Serbia	а	2		2
	b	84 794		84 794
	С	84 794		84 794
TOTAL PER ML category	а	2	2	4
	b	84 794	2 375 805	2 460 599
	С	84 794	196 406	281 200

		ML 3	TOTAL per destination
Bosnia and Herzegovina	а	2	2
	b	984 321	984 321
	С	751 446	751 446
TOTAL PER ML category	а	2	2
	b	984 321	984 321
	С	751 446	751 446

		ML 3	TOTAL per destination
Bosnia and Herzegovina	а	2	2
	b	3 066 911	3 066 911
	С	683 993	683 993
Serbia	а	1	1
	b	3 478 140	3 478 140
	С	3 462 682	3 462 682
TOTAL PER ML category	а	3	3
	b	6 545 051	6 545 051
	С	4 146 675	4 146 675

							TOTAL por
		ML 1	ML 2	ML 3	ML 4	ML 6	TOTAL per destination
Bosnia and				_			
Herzegovina	а	11		2	,	1	4
	b	58		672 740		144 000	816 798
	С			194 740		144 000	338 740
Montenegro	а				1		1
	b				956 340		956 340
	С				497 546		497 546
Serbia	а		1	1	1	1	4
	b		6 275	219 000	56 889	69 020	351 183
	С		6 275	219 000	56 889	69 020	351 183
TOTAL PER ML							
category	а	1	1	3	2	2	9
	b	58	6 275	891 740	1 013 228	213 020	2 124 320
	С		6 275	413 740	554 435	213 020	1 187 469

REPUBLIC OF NORTH MACEDONIA

		ML 3	TOTAL per destination
Bosnia and Herzegovina	а	9	9
	b	850 242	850 242
	С	505 242	505 242
TOTAL PER ML category	а	9	9
	b	850 242	850 242
	С	505 242	505 242

<		
-		
7	į	
-		
<		
₹		
2	į	
	١	
L	Į	
	Į	

		ML 3	ML 4	ML 8	TOTAL per destination
Bosnia and		0	1		10
Herzegovina	a_	9	I		10
	b	1 513 997	555		1 514 552
	С	1 119 497	555		1 120 052
Serbia*	а	8	1	11	20
	b	1 173 449	209 652	4 105 555	5 488 655
	С	1 173 449		3 410 245	4 583 693
TOTAL PER ML					
category	а	17	2	11	30
	b	2 687 446	210 207	4 105 555	7 003 207
	С	2 292 946	555	3 410 245	5 703 745

RUSSIAN FEDERATION

		ML 1	TOTAL per destination
Serbia	а	7	7
	b_	266 993	266 993
	С	266 993	266 993
TOTAL PER ML category	а	7	7
	b	266 993	266 993
	С	266 993	266 993

SAUDI ARABIA

		ML 1	ML 2	ML 3	ML 4	ML 5	TOTAL per destination
Bosnia and Herzegovina	а		1	7	1		9
	b		325 000	42 616 333	3 150 000		46 091 333
	С		325 000	23 427 725	3 150 000		26 902 725
Montenegro	а				4		4
	b				524 857		524 857
	С				524 857		524 857
Serbia*	а	5	1	14	3	1	23
	b	10 189 117	2 929 606	72 427 226	4 243 695	35 070	89 824 714
	С	8 526 680	920 093	35 291 869	4 243 695	35 070	49 017 407
TOTAL PER ML category	а	5	2	21	8	1	36
	b	10 189 117	3 254 606	115 043 559	7 918 552	35 070	136 440 904
	С	8 526 680	1 245 093	58 719 594	7 918 552	35 070	76 444 989

SENEGAL

		ML 3	ML 5	ML 13	ML 15	ML 18	TOTAL per destination
Serbia*	а	4	1	1	1		7
	b	629 799	7 500	41 450	15 000	1 569	695 317
	С	629 799	7 500	41 450	15 000	1 569	695 317
TOTAL PER ML		4	1	1	1		7
category	а	4	l l	I	ı		/
	b	629 799	7 500	41 450	15 000	1 569	695 317
	С	629 799	7 500	41 450	15 000	1 569	695 317

		ML 1	ML 2	ML 3	ML 4	ML 6	ML 8	TOTAL per destination
Bosnia and Herzegovina	а	6	9	12		3	1	31
	b	13 374	1 286 020	17 122 575		33 320	30 723	18 486 012
	С	9 254	564 637	5 623 587		33 320	30 723	6 261 521
Republic of North Macedonia	а				2			2
	b				2 038			2 038
	С				2 038			2 038
Montenegro	а			1	1		5	7
	b			207 402	81 900		2 381 800	2 671 102
	С			207 402	81 900		1 383 220	1 672 522
TOTAL PER ML								
category	а	6	9	13	3_	3	6	40
	b	13 374	1 286 020	17 329 977	83 938	33 320	2 412 523	21 159 152
	С	9 254	564 637	5 830 989	83 938	33 320	1 413 943	7 936 081

		ML 1	TOTAL per destination
Montenegro	а	1	1
	b	460	460
	С	460	460
TOTAL PER ML category	а	1	1
	b	460	460
	С	460	460

		ML 2	ML 3	ML 4	TOTAL per destination
Bosnia and			3		2
Herzegovina	а		3		3
	b		683 883		683 883
	С		293		293
Republic of North Macedonia	а		12		12
	b		8 032 800		8 032 800
	С		8 032 800		8 032 800
Serbia	а	1	1	1	3
	b	16 213	787 500	114 400	918 113
	С	16 213		114 400	130 613
TOTAL PER ML					_
category	а	1	16	11	18
	b	16 213	9 504 183	114 400	9 634 796
	С	16 213	8 033 093	114 400	8 163 706

		ML 1	ML 3	ML 4	ML 22	TOTAL per destination
Bosnia and Herzegovina	а	2	8			10
	b	100 013	1 337 450			1 437 463
	С	375	1 008 485			1 008 860
Serbia	а	1	1	1	1	4
	b	11 355	322 697	55 600	72 900	462 552
	С	11 355	322 697	55 600	72 900	462 552
TOTAL PER ML category	а	3	9	1	1	14
, , , , , , , , , , , , , , , , , , , ,	b	111 368	1 660 147	55 600	72 900	1 900 015
	С	11 730	1 331 182	55 600	72 900	1 471 412

SOUTH AFRICA

		ML1	ML 3	TOTAL per destination
Bosnia and Herzegovina	а	1	6	7
	b	1 100 000	389 327	1 489 327
	С	1 100 000	217 727	1 317 727
Serbia	а	4		4
	b	147 377		147 377
	С	147 377		147 377
TOTAL PER ML category	а	5	6	11
	b	1 247 377	389 327	1 636 704
	С	1 247 377	217 727	1 465 104

SPAIN

		ML 3	TOTAL per destination
Bosnia and Herzegovina	а	3	3
	b	689 919	689 919
	С	98 259	98 259
TOTAL PER ML category	а	3	3
	b	689 919	689 919
	С	98 259	98 259

SWAZILAND

		ML 3	TOTAL per destination
Serbia	а	1	1
	b	60 172	60 172
	С	60 172	60 172
TOTAL PER ML category	а	1	1
	b	60 172	60 172
	С	60 172	60 172

SWEDEN

		ML 3	TOTAL per destination
Serbia	а	1	1
	b	456 958	456 958
	С	456 958	456 958
TOTAL PER ML category	а	1	1
	b	456 958	456 958
	С	456 958	456 958

		ML1	ML 3	TOTAL per destination
Bosnia and Herzegovina	а	1	2	3
	b	375 000	1 750 080	2 125 080
	С	12 276	271 080	283 356
Montenegro	а	1		1
	b	42 900		42 900
	С	3 400		3 400
Serbia	а		1	1
	b		219 900	219 900
	С		219 900	219 900
TOTAL PER ML category	а	2	3	5
	b	417 900	1 969 980	2 387 880
	С	15 676	490 980	506 656

		ML 3	ML 10	TOTAL per destination
Montenegro	а		1	1
	b		15 600	15 600
	С		15 600	15 600
Serbia	а	4		4
	b	2 637 214		2 637 214
	С	2 637 214		2 637 214
TOTAL PER ML category	а	4	1	5
	b	2 637 214	15 600	2 652 814
	С	2 637 214	15 600	2 652 814

		ML 3	TOTAL per destination
Bosnia and Herzegovina	а	1	1
	b	78 200	78 200
	С	78 200	78 200
TOTAL PER ML category	а	1	1
	b	78 200	78 200
	С	78 200	78 200

		ML 3	ML 4	TOTAL per destination
Bosnia and				
Herzegovina	a	12	1	13_
	b	12 864 232	8 200	12 872 432
	С	12 227 343		12 227 343
Serbia	а	5		5
	b	2 768 186		2 768 186
	С	2 768 186		2 768 186
TOTAL PER ML				
category	а	17	1_	18
	b	15 632 418	8 200	15 640 618
	С	14 995 529		14 995 529

32

UKRAINE

UNITED ARAB EMIRATES

		ML 3	ML 4	ML 10	TOTAL per destination
Republic of					
North Macedonia	а	2			2
	b	1 350 000			1 350 000
	С	1 350 000			1 350 000
Montenegro**	а		1	5	6
	b	221 029	614 625	439 514	1 275 168
	С	221 029	212 650	398 358	832 037
TOTAL PER ML					
category	а	2	1	5	8
	b	1 571 029	614 625	439 514	2 625 168
	С	1 571 029	212 650	398 358	2 182 037

		ML1	ML 2	ML 3	ML 4	ML 5	TOTAL per destination
Bosnia and Herzegovina	а	2					2
Heizegovilla	a						
	b	6 406					6 406
	С	1 476					1 476
Montenegro	а				3		3
	b				1 261 169		1 261 169
	С				1 261 169		1 261 169
Serbia	а		4	1	1	1	7
	b		2 646 973	1 281 671	18 070 560	208 815	22 208 020
	С		2 646 973	1 281 671	11 836 217	208 815	15 973 676
TOTAL PER ML							
category	а	2	4	1	4	1	12
	b	6 406	2 646 973	1 281 671	19 331 729	208 815	23 475 595
	С	1 476	2 646 973	1 281 671	13 097 386	208 815	17 236 321

_
_
$\mathbf{\mathcal{Q}}$
13
\sim
7
_
_
_
_
=
_
$\overline{}$

		ML 1	ML 3	TOTAL per destination
Bosnia and Herzegovina	а		3	3
Tierzegovina				
	b		718 874	718 874
	С		6 840	6 840
Serbia	а	1	1	2
	b	3 656	542 588	546 244
	С	3 572	540 398	543 970
TOTAL PER ML				
category	а	1	4	5
	b	3 656	1 261 462	1 265 118
	С	3 572	547 238	550 810

		ML 1	ML 2	ML 3	ML 4	ML 8	ML 10	TOTAL per
						2 0	71.2 10	destination
Bosnia and Herzegovina	а	2	4	13				19
	b	317	1 479 450	91 744 395				93 224 162
	С	317	1 479 450	10 334 231	-			11 813 998
Montenegro**	а				1		1	2
	b				44 000	25 200	18 160	87 360
	С				44 000	25 200	18 160	87 360
Serbia*	а	16	4	14		1		35
	b	93 732 616	2 252 244	261 368 219	244 130	5 188 230		362 785 440
	С	5 410 460	582 391	27 497 549		156 653		33 647 053
TOTAL PER ML								
category	а	18	8	27	1	1	1	56
	b	93 732 933	3 731 694	353 112 614	288 130	5 213 430	18 160	456 096 962
	С	5 410 777	2 061 841	37 831 780	44 000	181 853	18 160	45 548 411

		ML 3	ML 4	ML 10	ML 11	ML 18	ML 22	TOTAL per destination
Bosnia and Herzegovina	<u> </u>			,	1			1
	b				104 225			104 225
	С				104 225			104 225
Montenegro**	а			1				1
	b	2 000		772 616				774 616
	С	2 000		772 616				774 616
Serbia*	а		5					5
	b		30 420 563			533 439	864 522	31 818 524
	С		6 483 576			533 439	455 400	7 472 415
TOTAL PER ML								
category	а		5	11	11			7
	b	2 000	30 420 563	772 616	104 225	533 439	864 522	32 697 365
	С	2 000	6 483 576	772 616	104 225	533 439	455 400	8 351 256

		ML1	TOTAL per destination
Serbia	а	2	2
	b	32 015	32 015
	С	30 465	30 465
TOTAL PER ML category	а	2	2
	b	32 015	32 015
	С	30 465	30 465

		ML 1	TOTAL per destination
Serbia	а	1	1
	b	12 389	12 389
	С	12 389	12 389
TOTAL PER ML category	а	1	1
	b	12 389	12 389
	С	12 389	12 389

ARMS EXPORTS PER REGION IN 2017

EXPORTS TO

CENTRAL AMERICA AND THE CARIBBEAN



337,369 €

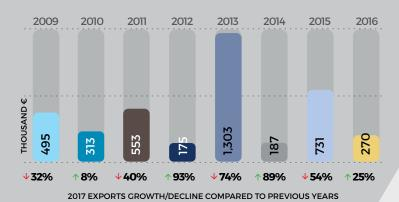
337,369 € - VALUE OF LICENSES ISSUED

100%

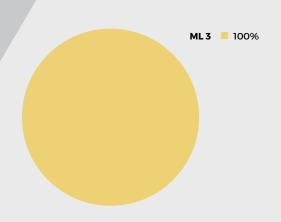
OF LICENSES ISSUED WAS USED

2 LICENSES ISSUED FOR CENTRAL AMERICA AND THE CARIBBEAN

EXPORTS PER YEAR

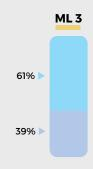


EXPORTS STRUCTURE PER ML



CENTRAL AMERICA AND THE CARIBBEAN

		ML 3	TOTAL per destination
Bosnia and Herzegovina	а	1	1
	b	131 800	131 800
	С	131 800	131 800
Serbia	а	1	1
	b	205 569	205 569
	С	205 569	205 569
TOTAL PER ML category	а	2	2
	b	337 369	337 369
	С	337 369	337 369

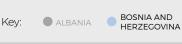


Key:

a = number of licences issued

b = value of licences issued in Euros

c = value of arms exports in Euros









STRUCTURE OF REALIZED EXPORTS

39%

EXPORTS TO CENTRAL ASIA



140,223 €

229,221 € - VALUE OF LICENSES ISSUED

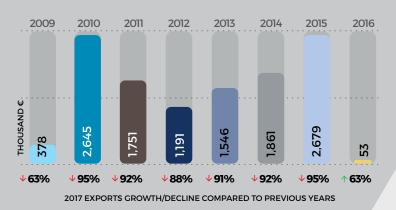
61.17%

OF LICENSES ISSUED WAS USED

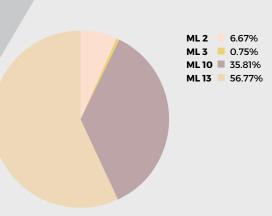
+3


LICENSES ISSUED FOR CENTRAL ASIA

EXPORTS PER YEAR



EXPORTS STRUCTURE PER ML







STRUCTURE OF REALIZED EXPORTS

35.81% ▼ 64.19%

CENTRAL ASIA

Montenegro a 1 1 b 50 214 50 214 c 50 214 50 214 Serbia* a 1 1 2 b 9 350 1 056 168 601 179 007 c 9 350 1 056 79 603 90 009 TOTAL PER ML category a 1 1 1 3 b 9 350 1 056 50 214 168 601 229 221 c 9 350 1 056 50 214 79 603 140 223			ML 2	ML 3	ML 10	ML 13	TOTAL per destination
c 50 214 50 214 Serbia* a 1 2 b 9 350 1 056 168 601 179 007 c 9 350 1 056 79 603 90 009 TOTAL PER ML category a 1 1 1 3 b 9 350 1 056 50 214 168 601 229 221	Montenegro	а			1		1
Serbia* a 1 2 b 9 350 1 056 168 601 179 007 c 9 350 1 056 79 603 90 009 TOTAL PER ML category a 1 1 1 3 b 9 350 1 056 50 214 168 601 229 221		b			50 214		50 214
b 9 350 1 056 168 601 179 007 c 9 350 1 056 79 603 90 009 TOTAL PER ML category a 1 1 1 3 b 9 350 1 056 50 214 168 601 229 221		С			50 214		50 214
c 9 350 1 056 79 603 90 009 TOTAL PER ML category a 1 1 1 3 b 9 350 1 056 50 214 168 601 229 221	Serbia*	а	1			1	2
TOTAL PER ML category a 1 1 1 3 3 b 9 350 1 056 50 214 168 601 229 221		b	9 350	1 056		168 601	179 007
category a 1 1 1 3 b 9 350 1 056 50 214 168 601 229 221		С	9 350	1 056		79 603	90 009
b 9 350 1 056 50 214 168 601 229 221	TOTAL PER ML						
	category	а	11		11	1	3
c 9 350 1 056 50 214 79 603 140 223		b	9 350	1 056	50 214	168 601	229 221
		С	9 350	1 056	50 214	79 603	140 223

EXPORTS TO EUROPEAN UNION



59,099,559 €

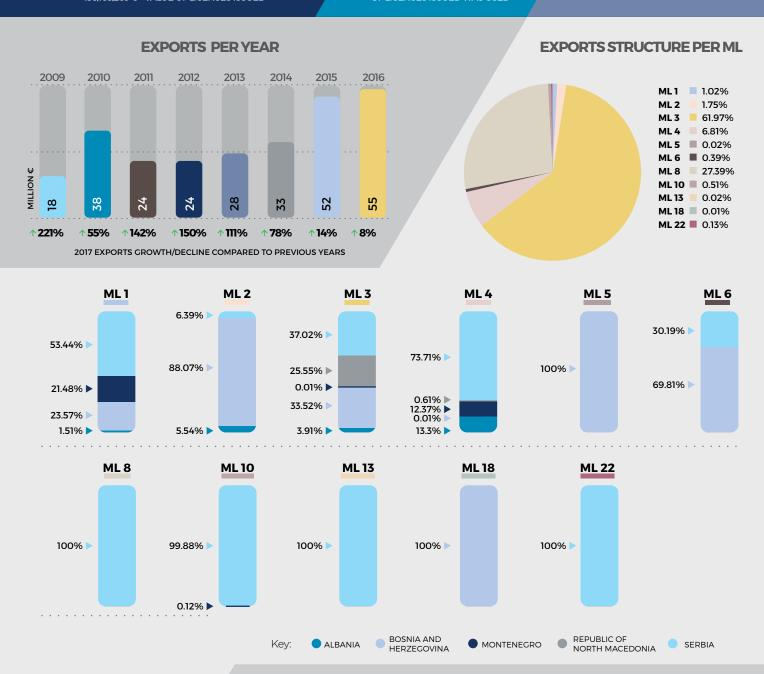
136,103,265 € - VALUE OF LICENSES ISSUED

43.42%

OF LICENSES ISSUED WAS USED

+214

LICENSES ISSUED FOR EUROPEAN UNION







		ML 1	ML 2	ML 3	ML 4	ML 5	ML 6	ML 8
Albania	а	1	1	1	1			
	b	9 059	57 241	1 515 114	535 000			
	С	9 059	57 241	1 430 781	535 000			
Bosnia and Herzegovina	а	7	2	61	3	1	4	
	b	938 512	965 196	28 939 816	38 355	9 339	159 603	
	С	141 563	910 000	12 278 210	555	9 339	159 603	
Republic of North Macedonia	а			14	2			
	b			9 358 800	24 404			
	С			9 358 800	24 404			
Montenegro**	а	6			1			
	b	276 962		15 057	956 493			
	С	129 016		10	497 699			
Serbia*	а	13	3	36	8		1	42
	b	651 435	65 997	39 313 509	5 378 524		69 020	44 016 502
	С	320 915	65 997	13 557 282	2 965 872		69 020	16 185 387
TOTAL PER ML category	а	27	6	112	15	1	5	42
	b	1 875 968	1 088 434	79 142 296	6 932 776	9 339	228 623	44 016 502
	С	600 553	1 033 238	36 625 083	4 023 530	9 339	228 623	16 185 387

		M. 10	M. 10	NAL 10	N41 00	TOTAL per
		ML 10	ML 13	ML 18	ML 22	destination
Albania	а					4
	b					2 116 414
	С					2 032 081
Bosnia and Herzegovina	а			1		79
	b			5 755		31 056 576
	С			5 755		13 505 025
Republic of North Macedonia	а					16
	b					9 383 204
	С					9 383 204
Montenegro**	а					7
	b	366				1 248 878
	С	366				627 091
Serbia*	а	1	1	1	1	108
	b	498 892	1 020 000	9 395	1 274 920	92 298 194
	С	298 185	14 580		74 920	33 552 158
TOTAL PER ML						
category	а	11	1_	2	1	214
	b	499 258	1 020 000	15 150	1 274 920	136 103 265
	С	298 551	14 580	5 755	74 920	59 099 559

EXPORTS TO MIDDLE EAST



108,722,936 €

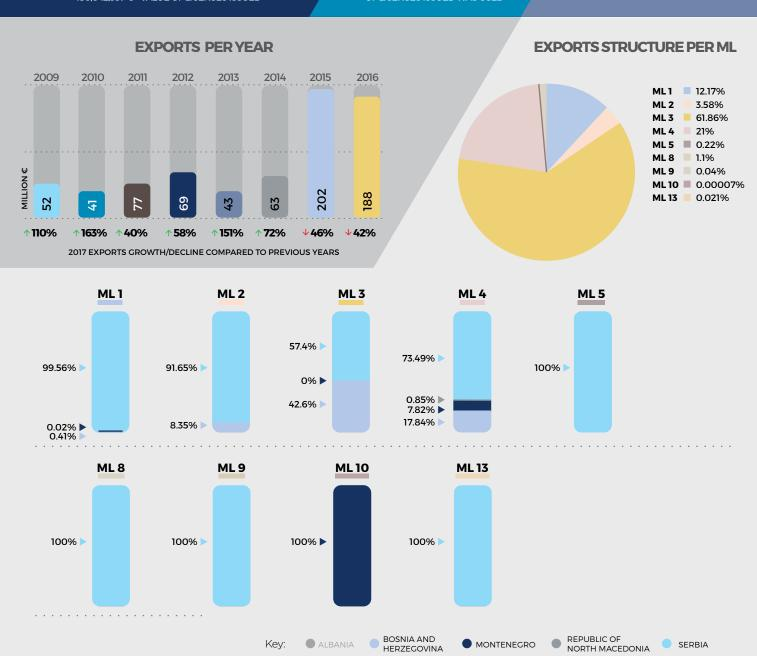
180,042,957 € - VALUE OF LICENSES ISSUED

60.39%

OF LICENSES ISSUED WAS USED

†83

LICENSES ISSUED FOR MIDDLE EAST



TRANSFERS OF CONTROLLED GOODS MAY PASS THROUGH TWO OR MORE STATES COVERED BY THIS REPORT BEFORE BEING DELIVERED TO THEIR FINAL DESTINATION. FOR THIS REASON, THERE IS LIKELY TO BE A CONSIDERABLE AMOUT OF DOUBLE COUNTING IN THIS REPORT, WITH THE SAME TRANSFER BEING REPORTED MULTIPLE TIMES BY DIFFERENT STATES. THE REPORT SHOULD NOT, THEREFORE, BE USED TO GENERATE AN ESTIMATE OF THE COMBINED VALUE OF THE REGION'S ARMS EXPORTS.

30.45%

1.65% ▼▼ 0.18%

STRUCTURE OF REALIZED EXPORTS

67.72%

		ML 1	ML 2	ML 3	ML 4	ML 5	ML 6	ML 8
Albania***	а	1	1				1	
	b				-			
	С							
Bosnia and Herzegovina	а	5	1	19	2			
	b	850 949	325 000	49 016 025	4 073 141			
	С	54 555	325 000	28 654 885	4 073 141			
Republic of North Macedonia	а				3			
	b				195 000			
	С				195 000			
Montenegro**	а	1			7			
	b	3 222		2	1 786 042			
	С	3 222		2	1 786 042			
Serbia*	а	9	5	18	6	2		1
	b	14 833 920	5 576 579	76 832 758	24 041 332	243 885		2 197 800
	С	13 171 483	3 567 066	38 604 386	16 781 775	243 885		1 195 193
TOTAL PER ML category	а	16	7	37	18	2	1	1
Category	a_ b	15 688 091	5 901 579	125 848 785	30 095 515	243 885		2 197 800
	C	13 229 260	3 892 066	67 259 273	22 835 958	243 885		1 195 193

		ML 9	ML 10	ML 13	TOTAL per destination
Albania***	<u> </u>	IVIL	IVIL TO	IVIL TO	3
7 Hibarita	b				
	C				
Bosnia and					
Herzegovina	а				27
	b				54 265 115
	С				33 107 581
Republic of North Macedonia	а				3
	b				195 000
	С				195 000
Montenegro**	а				8
	b		76		1 789 342
	С		76		1 789 342
Serbia*	а	1		1	42
	b	44 844		22 380	123 793 500
	С	44 844		22 380	73 631 013
TOTAL PER ML category	а	1		1	83
	b	44 844	76	22 380	180 042 957
	С	44 844	76	22 380	108 722 936

EXPORTS TO SOUTH ASIA



55,961,892€

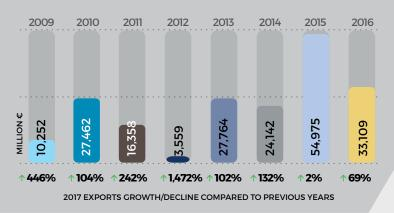
58,143,299 € - VALUE OF LICENSES ISSUED

6.25%

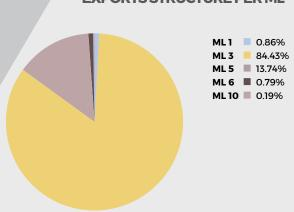
OF LICENSES ISSUED WAS USED

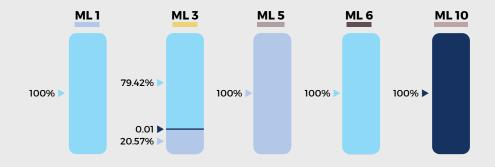
LICENSES ISSUED FOR SOUTH ASIA





EXPORTS STRUCTURE PER ML





ALBANIA

BOSNIA AND HERZEGOVINA

MONTENEGRO

REPUBLIC OF NORTH MACEDONIA SERBIA

STRUCTURE OF REALIZED EXPORTS

31.1%

0.2% \

68.7%

SOUTH ASIA

		ML1	ML 3	ML 5	ML 6	ML 10	TOTAL per destination
Bosnia and Herzegovina	а		4	3			7
Tierzegovina	b		11 898 312	7 689 242			19 587 554
	С		9 718 913	7 689 242			17 408 155
Montenegro**	а					3	3
	b		6 469			105 230	111 699
	С		6 469			105 230	111 699
Serbia	а	4	8		1		13
	b	478 654	37 523 981		441 411		38 444 045
	С	478 654	37 521 973		441 411		38 442 038
TOTAL PER ML							
category	а	4	12	3	1	3_	23
	b	478 654	49 428 762	7 689 242	441 411	105 230	58 143 299
	С	478 654	47 247 355	7 689 242	441 411	105 230	55 961 892

EXPORTS TO NORTH AMERICA



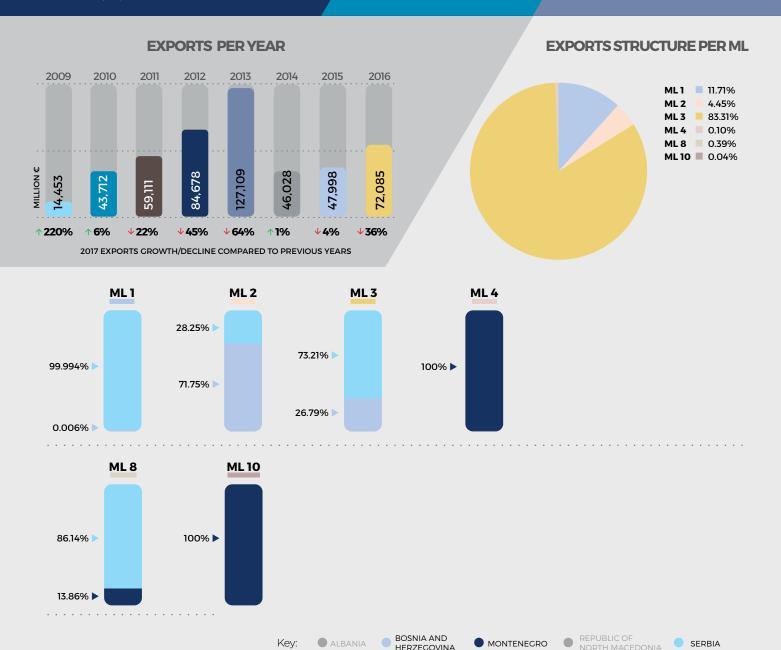
46,297,162 €

457,624,696 € - VALUE OF LICENSES ISSUED

10.12%

OF LICENSES ISSUED WAS USED





STRUCTURE OF REALIZED EXPORTS

MONTENEGRO

25.51% 0.19%

ALBANIA

74.3%

REPUBLIC OF NORTH MACEDONIA SERBIA

HERZEGOVINA

NORTH AMERICA

		ML 1	ML 2	ML 3	ML 4	ML 8	ML 10	TOTAL per destination
Bosnia and Herzegovina	а	2	4	13				19
	b	317	1 479 450	91 744 395				93 224 162
	С	317	1 479 450	10 334 231				11 813 998
Montenegro**	а				1		1	2
	b				44 000	25 200	18 160	87 360
	С				44 000	25 200	18 160	87 360
Serbia*	а	17	4	18		1		40
	b	93 889 479	2 252 244	262 739 092	244 130	5 188 230		364 313 174
	С	5 419 871	582 391	28 236 888		156 653		34 395 804
TOTAL PER ML								
category	а	19	8	31	11	1_	1_	61
	b	93 889 796	3 731 694	354 483 487	288 130	5 213 430	18 160	457 624 696
	С	5 420 188	2 061 841	38 571 119	44 000	181 853	18 160	46 297 162

EXPORTS TO NORTH EAST ASIA



17,830 €

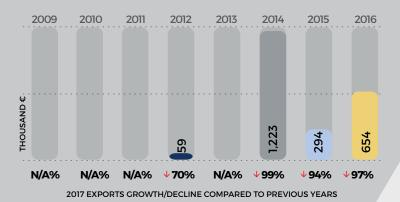
21,540 € - VALUE OF LICENSES ISSUED

82.78%

OF LICENSES ISSUED WAS USED

ISSUED FOR

EXPORTS PER YEAR



EXPORTS STRUCTURE PER ML



		ML 1	destination
Serbia	а	2	2
	b	21 540	21 540
	С	17 830	17 830
TOTAL PER ML category	а	2	2
	b	21 540	21 540
	С	17 830	17 830

a = number of licences issued

b = value of licences issued in Euros

c = value of arms exports in Euros



BOSNIA AND
 HERZEGOVINA

REPUBLIC OF NORTH MACEDONIA SERBIA

STRUCTURE OF REALIZED EXPORTS

100%

OCEANIA



2,027,761 €

2,065,049 € - VALUE OF LICENSES ISSUED

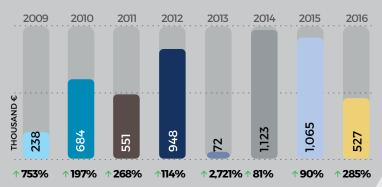
98.19%

OF LICENSES ISSUED WAS USED



LICENSES ISSUED FOR OCEANIA

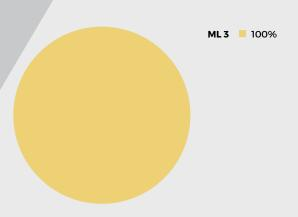
EXPORTS PER YEAR



2017 EXPORTS GROWTH/DECLINE COMPARED TO PREVIOUS YEARS

		ML 1	ML 3	TOTAL per destination
Bosnia and Herzegovina	а		1	1
	b		956	956
	С		956	956
Serbia	а	1	4	5
	b	10 288	2 053 805	2 064 093
	С		2 026 805	2 026 805
TOTAL PER ML category	а	1	5	6
	b	10 288	2 054 761	2 065 049
	С		2 027 761	2 027 761

EXPORTS STRUCTURE PER ML



	ML 3
99.95% >	
0.05% >	

Key

OCEANIA

a = number of licences issued

b = value of licences issued in Euros

c = value of arms exports in Euros

......



STRUCTURE OF REALIZED EXPORTS

0.05% 99.95%

EXPORTS TO

OTHER EUROPEAN COUNTRIES



44,001,792 €

65,758,504 € - VALUE OF LICENSES ISSUED

66.91%

OF LICENSES ISSUED WAS USED

†162

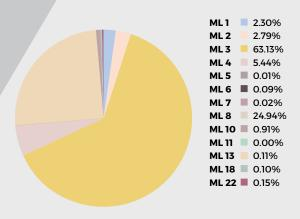
LICENSES ISSUED FOR OTHER EUROPEAN COUNTRIES

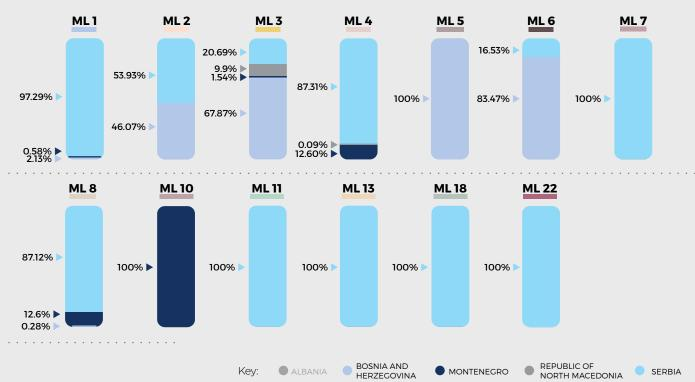




2017 EXPORTS GROWTH/DECLINE COMPARED TO PREVIOUS YEARS

EXPORTS STRUCTURE PER ML





STRUCTURE OF REALIZED EXPORTS

44.34% 5.72% **▼ ▼** 6.25% 43.69%

		ML 1	ML 2	ML 3	ML 4	ML 5	ML 6	ML 7
Bosnia and		_						
Herzegovina	а	7	9	38	11	11	3	
	b	388 374	1 286 020	34 409 277	8 200	5 512	33 320	
	С	21 530	564 637	18 854 200		5 512	33 320	
Republic of North Macedonia	а			6	2			
	b			2 750 000	2 038			
	С			2 750 000	2 038			
Montenegro**	а	2		1	3			
	b	45 400		428 431	712 725			
	C	5 900		428 431	301 570			
Serbia*	а	20	5	28	2		1	1
	b	1 123 176	936 667	6 733 356	2 089 370		6 600	10 000
	C	985 270	660 865	5 747 816	2 089 370		6 600	10 000
TOTAL PER ML		300 270	000 000	0747010	2 00 7 0 7 0		0 000	10 000
category	а	29	14	73	8	1	4	1
	b	1 556 950	2 222 687	44 321 065	2 812 333	5 512	39 920	10 000
	С	1 012 700	1 225 502	27 780 448	2 392 978	5 512	39 920	10 000
		ML 8	ML 10	ML 11	MI 10	N. 40		TOTAL per
Bosnia and Herzegovina			1112 10	141 - 1 1	ML 13	ML 18	ML 22	destination
	а	1	IVIL TO	IVIC 11	IVIL 13	ML 18	ML 22	
	a b	<u>`</u>	WE TO	WETT	ML 13	ML 18	ML 22	destination 60
	b	30 723	WE 10	WETT	ML 13	ML 18	ML 22	destination 60 36 161 426
Republic of	b c	<u>`</u>	WE 10		ML 13	ML 18	ML 22	destination 60 36 161 426 19 509 922
Republic of North Macedonia	b c a	30 723			ML 13	ML 18	ML 22	destination 60 36 161 426 19 509 922
	b c a b	30 723			ML 13	ML 18	ML 22	destination 60 36 161 426 19 509 922 8 2 752 038
North Macedonia	b c a b	30 723 30 723			ML 13	ML 18	ML 22	destination 60 36 161 426 19 509 922 8 2 752 038 2 752 038
	b c a b c	30 723 30 723 5	5		ML 13	ML 18	ML 22	destination 60 36 161 426 19 509 922 8 2 752 038 2 752 038
North Macedonia	b c a b c a b	30 723 30 723 5 2 381 800	5 439 514		ML 13	ML 18	ML 22	destination 60 36 161 426 19 509 922 8 2 752 038 2 752 038 16 4 007 870
North Macedonia Montenegro**	b c a b c a b	30 723 30 723 5 2 381 800 1 383 220	5					destination 60 36 161 426 19 509 922 8 2 752 038 2 752 038 16 4 007 870 2 517 479
North Macedonia	b c a b c a b	30 723 30 723 5 2 381 800 1 383 220 13	5 439 514		1	4	3	destination 60 36 161 426 19 509 922 8 2 752 038 2 752 038 4 007 870 2 517 479
North Macedonia Montenegro**	b c a b c a b	30 723 30 723 5 2 381 800 1 383 220 13 11 445 263	5 439 514	203	1 50 375	4 315 556	3 126 605	destination 60 36 161 426 19 509 922 8 2 752 038 2 752 038 4 007 870 2 517 479 78 22 837 170
Montenegro** Serbia*	b c a b c a b	30 723 30 723 5 2 381 800 1 383 220 13	5 439 514		1	4	3	destination 60 36 161 426 19 509 922 8 2 752 038 2 752 038 4 007 870 2 517 479 78 22 837 170
North Macedonia Montenegro**	b c a b c a b	30 723 30 723 5 2 381 800 1 383 220 13 11 445 263	5 439 514	203	1 50 375	4 315 556	3 126 605	destination 60 36 161 426 19 509 922 8 2 752 038 2 752 038 4 007 870 2 517 479 78 22 837 170 19 222 353
Montenegro** Serbia* TOTAL PER ML	b c a b c a b c a b c	30 723 30 723 5 2 381 800 1 383 220 13 11 445 263 9 560 896	5 439 514 398 358	203	1 50 375 50 375	4 315 556 44 740	3 126 605 66 219	destination 60 36 161 426 19 509 922 8 2 752 038 2 752 038

EXPORTS TO SOUTH AMERICA



5,147,218 €

5,380,093 € - VALUE OF LICENSES ISSUED

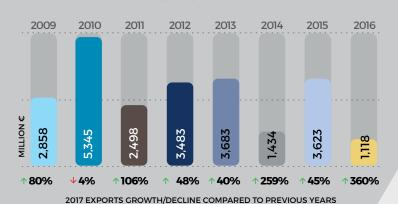
95.67%

OF LICENSES ISSUED WAS USED

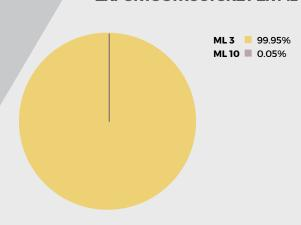


LICENSES ISSUED FOR SOUTH AMERICA

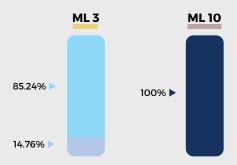
EXPORTS PER YEAR



EXPORTS STRUCTURE PER ML



	ML3	ML 10	TOTAL per destination
а	3		3
b	992 370		992 370
С	759 495		759 495
а		1	1
b		2 600	2 600
С		2 600	2 600
а	2		2
b	4 385 123		4 385 123
С	4 385 123		4 385 123
а	5	1	6
b	5 377 493	2 600	5 380 093
С	5 144 618	2 600	5 147 218
	b c a b c a b b	a 3 b 992 370 c 759 495 a b c a 2 b 4 385 123 c 4 385 123 a 5 b 5 377 493	a 3 b 992 370 c 759 495 a 1 b 2 600 c 2 600 a 2 b 4 385 123 c 4 385 123 a 5 1 b 5 377 493 2 600



Key:

a = number of licences issued

b = value of licences issued in Euros

c = value of arms exports in Euros



STRUCTURE OF REALIZED EXPORTS

14.76% ▼ 0.05% 85.19% V

EXPORTS TO NORTH AFRICA

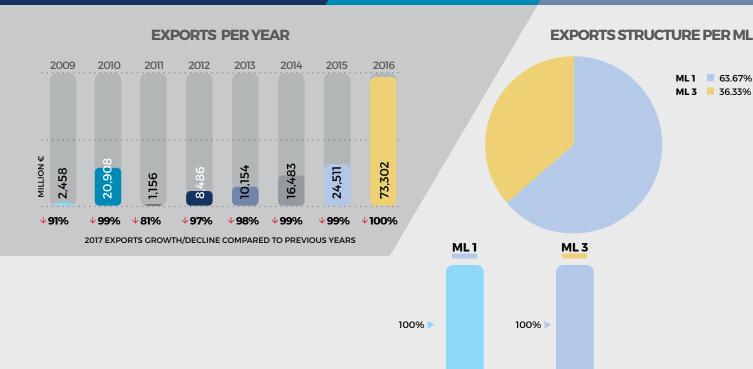


215,235 €

7.78% OF LICENSES ISSUED WAS USED

LICENSES ISSUED FOR NORTH AFRICA

2,766,189 € - VALUE OF LICENSES ISSUED



		ML 1	ML 2	ML 3	ML 18	ML 22	TOTAL per destination
Bosnia and Herzegovina	а			1			1
	b			78 200			78 200
	С			78 200			78 200
Serbia*	а	1		1	1		3
	b	375 321	217 401	998 340	980 928	116 000	2 687 989
	С	137 035					137 035
TOTAL PER ML							_
category	а	1		2	1_		4
	b	375 321	217 401	1 076 540	980 928	116 000	2 766 189
	С	137 035		78 200			215 235

ALBANIA

Key:

a = number of licences issued

b = value of licences issued in Euros

c = value of arms exports in Euros

STRUCTURE OF REALIZED EXPORTS

MONTENEGRO

36.33%

63.67%

REPUBLIC OF NORTH MACEDONIA

BOSNIA AND

HERZEGOVINA

EXPORTS TO SOUTH EAST ASIA



35,817,389 €

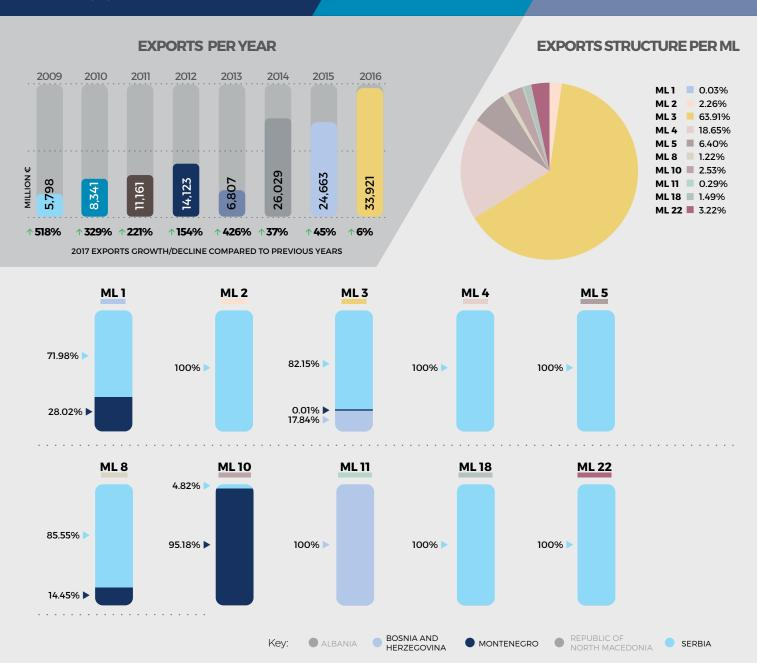
64,534,599 € - VALUE OF LICENSES ISSUED

55.5%


OF LICENSES ISSUED WAS USED

144

LICENSES ISSUED FOR SOUTH EAST ASIA







		ML 1	ML 2	ML 3	ML 4	ML 5	ML 8	ML 10
Bosnia and Herzegovina	а			7				
	b			6 612 713				
	С			4 084 229				
Montenegro**	а	3					1	2
	b	3 670		2 000			63 375	862 776
	С	2 990		2 000			63 375	862 776
Serbia*	а	3	1	12	6	2	1	2
	b	105 878	810 000	18 819 412	30 616 871	2 291 619	375 299	441 373
	С	7 680	810 000	18 803 547	6 679 884	2 291 619	375 299	43 673
TOTAL PER ML								
category	а	6	1_	19	6	22	2	4
	b	109 548	810 000	25 434 125	30 616 871	2 291 619	438 674	1 304 149
	С	10 670	810 000	22 889 776	6 679 884	2 291 619	438 674	906 449

					TOTAL per
		ML 11	ML 18	ML 22	destination
Bosnia and					
Herzegovina	а	11			8
	b	104 225			6 716 938
	С	104 225			4 188 454
Montenegro**	а				6
	b				931 821
	С				931 141
Serbia*	а		1	2	30
	b		1 158 939	2 266 449	56 885 840
	С		533 439	1 152 652	30 697 794
TOTAL PER ML					
category	а	11	11	2	44
	b	104 225	1 158 939	2 266 449	64 534 599
	С	104 225	533 439	1 152 652	35 817 389

EXPORTS TO SUB-SAHARAN AFRICA



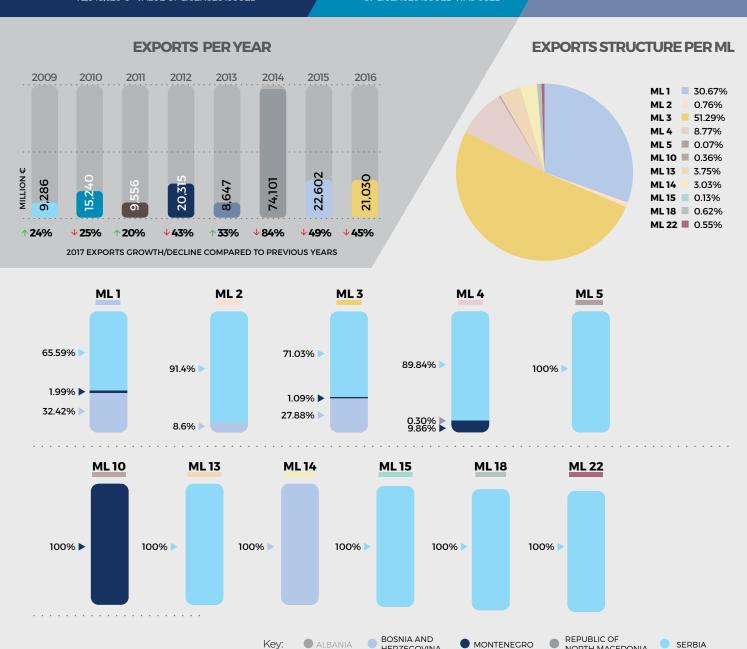
11,503,365 €

72,848,626 € - VALUE OF LICENSES ISSUED

15.79%

OF LICENSES ISSUED WAS USED

LICENSES ISSUED FOR SUB-SAHARAN **AFRICA**





NORTH MACEDONIA

2.39% ▼▼ 0.03% 70.25% 27.34%

			1					_
		ML 1	ML 2	ML 3	ML 4	ML 5	ML 10	ML 13
Bosnia and Herzegovina	а	4	1	12				
	b	1 393 857	7 506	2 240 615				
	С	1 143 865	7 506	1 645 155				
Republic of North Macedonia	а				1			
	b				3 000			
	С				3 000			
Montenegro**	а	2			1			
	b	70 071		64 062	99 450		40 920	
	С	70 071		64 062	99 450		40 920	
Serbia*	а	15	1	17	2	1		2
	b	3 580 350	79 816	13 506 987	906 125	7 500		448 013
	С	2 313 945	79 816	4 191 146	906 125	7 500		431 950
TOTAL PER ML								
category	а	21	2	29	4	111		2
	b	5 044 279	87 322	15 811 664	1 008 575	7 500	40 920	448 013
	С	3 527 881	87 322	5 900 363	1 008 575	7 500	40 920	431 950

		ML 14	ML 15	ML 18	ML 22	TOTAL per destination
Bosnia and						
Herzegovina	a	1_				18_
	b	50 250 000				53 891 978
	С	348 500				3 145 026
Republic of North Macedonia	а					1
	b					3 000
	С					3 000
Montenegro**	а					3
	b					274 503
	С					274 503
Serbia*	а		1	1	1	41
	b		15 000	71 569	63 786	18 679 145
	С		15 000	71 569	63 786	8 080 836
TOTAL PER ML						
category	а	1_	1_	1	1_	63
	b	50 250 000	15 000	71 569	63 786	72 848 626
	С	348 500	15 000	71 569	63 786	11 503 365
				<u> </u>		

TABLE SHOWING EXPORTS TO UNITED NATIONS-MANDATED OR OTHER INTERNATIONAL MISSIONS IN 2017

Exporting State	United Nations-Mandated or Other International Missions	Description of Goods
Serbia	European Union-United Nations Interim Force in Lebanon (UNFIL)	 Smooth-bore weapons with a calibre of less than 20 mm, other arms and automatic weapons with a calibre of 12,7 mm (calibre 0,50 inches) Electronic equipment Ammunition and fuzes Armoured or protective equipment Chemical or biological toxic agents
	Platinium Eagle 17.1 (Romania)	 Smooth-bore weapons with a calibre of less than 20 mm, other arms and automatic weapons with a calibre of 12,7 mm (calibre 0,50 inches) Ammunition and fuzes Armoured or protective equipment Directed energy weapon systems Imaging or countermeasure equipment
	United Nations Peacekeeping Force in Cyprus (UNFICYP) (Cyprus)	 Smooth-bore weapons with a calibre of less than 20 mm, other arms and automatic weapons with a calibre of 12,7 mm (calibre 0,50 inches) Ammunition and fuzes

4 INFORMATION ON NATIONAL LEGISLATION RELEVANT TO ARMS EXPORT CONTROL

State	National Legislation	EU Code of Conduct/ EU Common Position	Brokering Provisions
Albania	The Council of Ministers' Decision No. 604, dated 28.8.2003 "On Approval, in Principle, of the European Union Code of Conduct on Arms Exports". Law No. 9707, dated 5.4.2007, "On State Control of Import-Export of Military Goods and Dual-Use Goods and Technologies", as amended. The Council of Ministries' Decision No. 106, dated 9.2.2011 "On the Adoption of the Updated List of Military Goods and the List of Dual-use Goods and Technologies subject to State Import-Export Control." The Council of Ministers' Decision No. 43, dated 16.1.2008, "On the Organization, Function and Status of the State Export Control Authority", as amended. The Council of Ministers' Decision No. 76, dated 30.12.2008, "On Designated Format, Schedules and Presentation Time of Reports". The Council of Ministers' Decision No. 304, dated 25.3.2009 "On the Procedures of the State Export Control Authority (AKSHE) to Carry Out the Expertise and Control". The Council of Ministers' Decision No. 305, dated 25.3.2009, "On Defining the Procedures of Issuing Legal Documents of Guarantee in the Field of State Control of Import-Export of Military Goods and Dual-Use Goods and Technologies". The Council of Ministers' Decision No. 341, dated 8.4.2009, "On the Definition of Fares for Legal Documents Issued by the State Export Control Authority (AKSHE) to Subjects Involved in International Transfers of Military Goods and Dual-Use Goods and Technologies". Arms Trade Treaty (ATT), ratified with the Law No. 6/2014, dated 30.1.2014, "On the Ratification of the Arms Trade Treaty". Law No. 74/2014 "On Weapons," dated 10.7.2014.	The Council of Ministers' Decision No. 604, dated 28.8.2003, "On Approval, in Principle, of the European Union Code of Conduct on Arms Exports". Alignment with the Council's Common Position 2008/944/CFSP.	Law No. 9707, dated 5.4.2007, "On State Control of Import-Export of Military Goods and Dual-Use Goods And Technologies".

State	National Legislation	EU Code of Conduct/ EU Common Position	Brokering Provisions
Bosnia and Herzegovina	Law on control of foreign trade in weapons, military equipment and special-use goods ("Official Gazette of BiH" No. 53/16). Book of rules on keeping the register of operators of foreign trade in weapons, military equipment and special-use goods ("Official Gazette of BiH" No. 68/17). Book of rules on the design and contents of documents for foreign trade in weapons, military equipment and special-use goods ("Official Gazette of BiH" No. 68/17). Instruction on the requirements and procedure for issuing documents for foreign trade in weapons, military equipment and special-use goods ("Official Gazette of BiH" No. 69/17). Guidelines on Conducting Oversight of Legal Entities and Individuals that Have Been Licensed or Registered for the Performance of International Transfers of Goods from the Control Lists ("Official Gazette of BiH" No. 28/10). EU Council Common Position 2008/944/ CFSP of 8 December 2008, Defining Common Rules Governing Control of Exports of Military Technology and Equipment ("Official Gazette of BiH" No. 30/10). Common Military List ("Official Gazette of BiH" No. 6/17). List of Dual-Use Goods ("Official Gazette of BiH" No. 9/17). List of Special-Use Goods ("Official Gazette of BiH" No. 9/17).	The Law has been harmonized with the: EU Council Common Position 2008/944/CFSP dated 8.12.2008, Defining Common Rules Governing Control of Exports of Military Technology and Equipment. Common Position 2003/468/CFSP on the Control of Arms Brokering. EU Council Joint Action 2000/401/CFSP Concerning the Control of Technical Assistance Related to Certain Military End-Uses. Standards established by the UN SC Resolution 1540 on the Prevention of Proliferation of Weapons of Mass Destruction.	The Law has been harmonized with the Common Position of the Council of Europe on the Controls of Arms Brokering.

State	National Legislation	EU Code of Conduct/ EU Common Position	Brokering Provisions
Montenegro	Law on Foreign Trade in Arms and Military Equipment ("Official Journal of Montenegro", No. 40/16 dated 30.6.2016)	In May 2008 the Montenegrin Ministry of Interior officially informed the European Commission of its intention to observe all the criteria of the EU Code of Conduct in its procedures of control of exports of weapons, military equipment and dual-use goods. In February 2009 the Ministry of Economic Development officially informed the European Commission that the Republic of Montenegro will observe the Council's Common Position 2008/944/CFSP. In addition, the criteria of EU Code of Conduct have been incorporated in the Law on Foreign Trade in Arms and Military Equipment (Articles 22, 23 and 24).	Provisions of Art. 2, 3, 16, 18 and Art. 22 of the Law define the term and regulate the control of brokering activities. By expanding controls so as to include brokering and brokering activities, the area of arms brokering control has been brought into conformity with the European Union Council's Common Position (2003/468/CFSP), which prescribes that a brokering license shall be required from the authorities of the country where brokering takes place, or the country where the broker is seated or resides.
State	National Legislation	EU Code of Conduct/ EU Common Position	Brokering Provisions
Republic of North Macedonia	Law on Weapons ("Official Newspaper of Republic of Macedonia" number 7/05, 47/06, 42/07, 86/08, 72/10, 142/10, 158/11, 119/13, 164/13, 152/2015, 193/2015 and 55/2016). Law on the production and trade of weapons and military equipment ("Official Newspaper of Republic of	Republic of North Macedonia unilaterally adhered to the European Code of Conduct on Arms Exports in November 2004. In June 2010, Republic of North Macedonia aligned with the Council	Law on Weapons ("Official Gazette of the Republic of Macedonia", No. 119/2013).
	Macedonia" number 54/02, 84/07, 161/09, 145/10, 119/13, 164/13, 41/14, 192/15 and 39/16).	Common Position 2008/944/CFSP dated 8 December 2008."	

State	National Legislation	EU Code of Conduct/ EU Common Position	Brokering Provisions
Republic of Serbia	Law on export and import of Arms and Military Equipment (entered into force in October 2014).	Fully harmonized.	Included.
	Decision on establishing National Control List of Arms and Military Equipment ("Official Gazette RoS no.61/17)		
	Rule-book on the Register of Persons Licensed to Conduct Export and Import of Arms and Military Equipment, Brokering Activities and Technical Assistance ("Official Gazette RoS", no 28/15).		
	Rule-book on the application form for the issuance of license, license form and other forms of documents accompanying export and import of arms and military equipment ("Official Gazette RoS", no 28/15).		
	Rule-book on the specific security checks. ("Official Gazette RoS", no 28/15).		

TABLE OF REGIONAL ACTIVITIES IN WHICH STATES PARTICIPATED DURING 2017⁽⁷⁾

Event Location, Host Country & Date	Participants	State or Organization Supporting the Activity	Description of the Activity
Belgrade, Republic of Serbia, 31 January – 1 February 2017	Albania, Bosnia and Herzegovina, Montenegro, Republic of North Macedonia, Serbia	U.S. State Department/ EXBS	Regional Seminar on Trade and Export Control of Strategic Goods/ Restrictive Measures
Ljubljana, Slovenia 07-11 March 2017	Albania, Bosnia and Herzegovina, Montenegro, Republic of North Macedonia, Serbia	U.S. State Department/ EXBS	Regional Workshop on Investigations in Illegal Transfer of Arms and Ammunition
Skopje, Republic of North Macedonia 26-27 April 2017	Albania, Bosnia and Herzegovina, Montenegro, Republic of North Macedonia, Serbia	EU/COARM - BAFA	Regional Workshop for South East European Countries on Arms Export Control
Brussels, Belgium 7-9 November 2017	Albania, Bosnia and Herzegovina, Montenegro, Republic of North Macedonia, Serbia	EU/COARM - BAFA	Final Assessment Event

⁷ The table only includes activities related to conventional arms export controls in which at least two states in the region participated.

TABLE SHOWING INTERNET ADDRESSES AND CONTACT DETAILS OF NATIONAL AUTHORITIES RESPONSIBLE FOR ARMS EXPORT CONTROL

State	Institution	Contact Details	Website
Albania	State Export Control Authority	Address: Rr. "Skënderbej", Pall, 4 Kati V 1000 Tiranë Tel/Fax: +355 4 2416 096 E-mail: info_akshel@mod.gov.al	www.akshe.gov.al
Bosnia and Herzegovina	Ministry of Foreign Trade and Economic Relations	Address: Musala 9 71000 Sarajevo Tel: +387 33 220 546 Fax: +387 33 220 091	www.mvteo.gov.ba
	Ministry of Defence	E-mail: dragisa.mekic@mvteo.gov.ba	
	Ministry of Foreign Affairs	Address: Hamdije Kreševljakovića 98 71000 Sarajevo Tel: +387 33 286 545	www.mod.gov.ba
	Ministry of Security	Address: Musala 2 71000 Sarajevo Tel: +387 33 281 100	www.mfa.gov.ba
		Address: Trg BiH 2 71000 Sarajevo Tel: +387 33 213 623	www.msb.gov.ba
Montenegro	Ministry of Economy	Address: Rimski trg 45 81000 Podgorica Tel: +382 20 482 294 Fax: +382 20 234 576	www.mek.gov.me
	Ministry of Defence	Address: Jovana Tomasevica 29 81000 Podgorica Tel: + 382 20 483 297 Fax: +382 20 483 261	www.mod.gov.me/ ministarstvo
	Ministry of Interior Affairs	Address: Bulevar Svetog Petra Cetinjskog 22 81000 Podgorica Tel: + 382 20 481 801 Fax: +382 20 227 325	www.mup.gov.me
	Ministry of Foreign Affairs and European Integration	Address: Stanka Dragojevića 2 81000 Podgorica Tel: + 382 20 244 413 Fax: +382 20 225 702	www.mvp.gov.me/ ministarstvo

State	Institution	Contact Details	Website
Republic of North Macedonia	Ministry of Interior	Address: Dimce Mircev.9 1000 Skopje	www.moi.gov.mk
	Ministry of Foreign Affairs	Address: Filip II Macedonian Boulevard 7 1000 Skopje	www.mfa.gov.mk
	Ministry of Economy	Address: Jurij Gagarin15 1000 Skopje	www.economy.gov.mk
Republic of Serbia ⁸	Ministry of Trade, Tourism and Telecommunications	Address: Nemanjina 26 11000 Belgrade Tel: +381 11 2642 115	www.mtt.gov.rs

⁸ In the process of deciding on the request, the competent ministry obtains an approval from the Ministry of Foreign Affairs, the Ministry of Defence, the Ministry of Interior and the Security Information Agency.

CIP - Каталогизација у публикацији Народна библиотека Србије, Београд

339.564:623.44(100)"2017"(083.41)

REGIONAL Report on Arms Exports in 2017 / [editor Nenad Bošković]. - Beograd : UNDP SEESAC, 2019 (Beograd : Cicero). - 63 str. : tabele, graf. prikazi ; 30 cm

Tiraž 100. - Napomene uz tekst.

ISBN 978-86-7728-251-6

1. Bošković, Nenad [уредник] a) Оружје -- Извоз -- 2017 -- Статистика

COBISS.SR-ID 277462796



www.seesac.org