



This project is funded by the European Union







# **REGIONAL REPORT** ON ARMS EXPORTS IN 2014

BELGRADE, 2017



# **REGIONAL REPORT** ON ARMS EXPORTS IN 2014

Belgrade 2017

The South Eastern and Eastern Europe Clearinghouse for the Control of Small Arms and Light Weapons (SEESAC) has a mandate from the United Nations Development Programme (UNDP) and the Regional Cooperation Council (RCC) to support all national and international stakeholders by strengthening national and regional capacity to control and reduce the proliferation and misuse of small arms and light weapons, and thus contribute to enhanced stability, security and development in South Eastern and Eastern Europe.

#### For further information contact:

SEESAC Coordinator Bulevar Zorana Đinđića 64 11000 Belgrade Serbia Tel: (+381) (11) 415 5300 Fax: (+381) (11) 415 5499 www.seesac.org

#### Regional Report on Arms Exports in 2014

#### Acknowledgements

We would like to express our gratitude to the national authorities responsible for arms exports control in Albania, Bosnia and Herzegovina, Montenegro, Serbia, and the former Yugoslav Republic of Macedonia, who have made this report possible. The publication of the Regional Report on Arms Exports in 2014 was also made possible by the contribution of the European Union, through the EU Council Decision (CFSP) 2016/2356 in *Support of SEESAC Disarmament and Arms Control Activities in South-East Europe* adopted within the framework of the EU Strategy to combat illicit accumulation and trafficking of SALW and their ammunition.

© SEESAC 2017 - All rights reserved ISBN: 978-86-7728-250-9

#### Printed by:

Cicero d.o.o. Jovana Žujovića 8 11000 Beograd, Serbia

Circulation: 200 copies

#### Editor: Iva Savić

This publication has been produced with the financial assistance of the European Union. The views expressed herein can in no way be taken to reflect the official opinion of the European Union, the United Nations Development Programme, or the Regional Cooperation Council. The designations employed and the presentation of material in this publication do not imply the expression of any opinion whatsoever on the part of the European Union, the United Nations Development Programme, or the Regional Cooperation Council, concerning the legal status of any country, territory or area or of its authorities or armed groups, or concerning the delimitation of its frontiers or boundaries.

# INTRODUCTION



The decision to produce the Regional Annual Report on Arms Exports for South East Europe was made in July 2009 in Montenegro, at the "Conference on a Regional Report on Arms Exports" facilitated by SEESAC. On this occasion, representatives of Albania, Bosnia and Herzegovina, Montenegro, Serbia and the former Yugoslav Republic of Macedonia agreed on a methodology and committed to publish their arms exports data in a joint publication. Following, the first report was published in December 2009. In 2012, Croatia began contributing its data as well, making the Annual Report on Arms Exports covering 2010 the first six-state effort.

The participating states have already been producing national reports that contain detailed information on their respective arms exports. Since 2007, with the support of SEESAC, thirty nine (39) of these reports have been translated into English language and printed. The national reports should remain the primary source of information on each country's arms exports.

The production of a regional annual report on arms exports is intended to help to consolidate the gains in transparency that have already been made in the region, while also demonstrating an ability and willingness to uphold the commitments associated with the Council Common Position 2008/944/CFSP defining common rules governing control of exports of military technology and equipment. By contributing to confidence building, through regional cooperation, the Report perfectly aligns with the core purpose of the Arms Trade Treaty (ATT), which all six states are parties to.

The report is a practical example of successful co-operation within the framework of the Regional Co-operation Council (RCC). Moreover, the report is evidence of the existing administrative capacity in the region and the desire to further comply with EU policies in the field of export controls.

The present report contains detailed information on arms exports of Albania, Bosnia and Herzegovina, Montenegro, Serbia, and the former Yugoslav Republic of Macedonia during 2014. A single, unified method for data collection and reporting has been used by all five participating countries and it includes the number and value of all arms export licences issued in 2014, as well as the value of all exports which were realized based on those licences, regardless of whether the utilization took place in 2014 or 2015.

Furthermore, the report contains data on transfers to United Nations-mandated or other international missions, key national legislation governing arms transfers, details of regional activities in which at least two states in the region have participated, and contact information for different ministries tasked with controlling transfers of conventional weapons.

While Croatia partook in the compilation of four Regional Reports on Arms Exports covering years 2010 through 2013, following its accession to the European Union on 1 July 2013, Croatia began contributing its data to the EU's Annual Report on Arms Exports instead. Furthermore, starting with the present report, Croatia is listed under the European Union countries.

The publication of the Regional Report on Arms Exports in 2014 was made possible by the contribution of the European Union, through the EU Council Decision (CFSP) 2016/2356 in *Support of SEESAC Disarmament and Arms Control Activities in South-East Europe* adopted within the framework of the EU Strategy to combat illicit accumulation and trafficking of SALW and their ammunition.

# CONTENTS



ANNEXES	7
I. BRIEF DESCRIPTION OF EU COMMON MILITARY LIST CATEGORIES	9
II. TABLES SETTING OUT EXPORTS PER DESTINATION, PER REGION AND WORLD WIDE	10
Exports Worldwide	10
Exports Per Destination	12
Exports Per Region	38
Central America and the Caribbean (Antigua and Barbuda, Bahamas, Barbados, Belize, Costa Rica, Cuba, Dominica, Dominican Republic, El Salvador, Grenada, Guatemala, Haiti, Honduras, Jamaica, Mexico, Nicaragua, Panama, Saint Kitts and Nevis, Saint Lucia, Saint Vincent and Grenadines, Trinidad and Tobago)	38
Central Asia (Kazakhstan, Kyrgyzstan, Tajikistan, Turkmenistan, Uzbekistan)	39
European Union (Austria, Belgium, Bulgaria, Croatia, Cyprus, Czech Republic, Denmark, Denmark (Greenland), Denmark (Faeroes), Estonia, Finland, France, France (French Polynesia), France (Mayotte), France (New Caledonia), Germany, Greece, Hungary, Ireland, Italy, Latvia, Lithuania, Luxembourg, Malta, Netherlands, Netherlands (Aruba), Netherlands (Netherlands Antilles), Poland, Portugal, Romania, Slovakia, Slovenia, Spain, Sweden, United Kingdom, United Kingdom (Bermuda), United Kingdom (Cayman Islands), United Kingdom (Channel Islands), United Kingdom (Gibraltar), United Kingdom (St Helena), United Kingdom (Turcs and Caicos Islands)	40
Middle East (Bahrain, Egypt, Iran, Iraq, Israel, Jordan, Kuwait, Lebanon, Occupied Palestinian Territory, Oman, Qatar, Saudi Arabia, Syria, United Arab Emirates, Yemen)	42
North Africa (Algeria, Libya, Morocco, Tunisia)	44
North America (Canada, United States)	46

North East Asia (China (Mainland), China (Hong Kong), China (Macao), Korea (Democratic People's Republic of), Korea (Republic of), Japan, Mongolia, Taiwan)	48
Oceania (Australia, Fiji, Kiribati, Marshall Islands, Micronesia (Fed. States of), Nauru, New Zealand, Palau, Papua New Guinea, Samoa, Solomon Islands, Tonga, Tuvalu, Vanuatu)	49
Other European Countries and Territories (Albania, Andorra, Armenia, Azerbaijan, Belarus, Bosnia and Herzegovina, the former Yugoslav Republic of Macedonia, Georgia, Holy See, Iceland, Kosovo*, Liechtenstein, Republic of Moldova, Monaco, Montenegro, Norway, Russian Federation, Serbia, San Marino, Switzerland, Turkey, Ukraine)	50
South Asia (Afghanistan, Bangladesh, Bhutan, India, Maldives, Nepal, Pakistan, Sri Lanka)	52
South East Asia (Brunei, Cambodia, Indonesia, Laos, Malaysia, Myanmar, Philippines, Singapore, Thailand, Timor Leste, Vietnam)	54
Sub-Saharan Africa (Angola, Benin, Botswana, Burkina Faso, Burundi, Cameroon, Cape Verde, Central African Republic, Chad, Comoros, Congo (Republic of), Congo (Democratic Republic of), Djibouti, Equatorial Guinea, Eritrea, Ethiopia, Gabon, Gambia, Ghana, Guinea, Guinea-Bissau, Ivory Coast, Kenya, Lesotho, Liberia, Madagascar, Malawi, Mali, Mauritania, Mauritius, Mozambique, Namibia, Niger, Nigeria, Rwanda, Sao Tome and Principe, Senegal, Seychelles, Sierra Leone, Somalia, South Africa, South Sudan, Sudan, Swaziland, Tanzania, Togo, Uganda, Zambia, Zimbabwe)	56
South America (Argentina, Bolivia, Brazil, Chile, Colombia, Ecuador, Guyana, Paraguay, Peru, Suriname, Uruguay, Venezuela)	58
III. TABLES SHOWING EXPORTS TO UNITED NATIONS-MANDATED OR OTHER INTERNATIONAL MISSIONS IN 2014	59
IV. INFORMATION ON NATIONAL LEGISLATION RELEVANT TO ARMS EXPORT CONTROL	60
V. TABLE OF REGIONAL ACTIVITIES IN WHICH STATES PARTICIPATED DURING 2014	64
VI. TABLE SHOWING INTERNET ADDRESSES AND CONTACT DETAILS OF NATIONAL AUTHORITIES RESPONSIBLE FOR ARMS EXPORT CONTROL	66

<sup>\* &</sup>quot;References to Kosovo shall be understood to be in the context of Security Council resolution 1244 (1999)".

# ANNEXES



The Information on Conventional Arms Exports by Albania, Bosnia and Herzegovina, Montenegro, Serbia, and the former Yugoslav Republic of Macedonia, based on the licences issued in the period from 1 January to 31 December 2014. The attached tables contain the following information:

I. BRIEF DESCRIPTION OF EU COMMON MILITARY LIST CATEGORIES

II. TABLES SETTING OUT EXPORTS PER DESTINATION, PER REGION AND WORLDWIDE

Figures are broken down by State, and where possible by EU Common Military List category (1), where (a) = number of licenses issued, (b) = value of licenses issued in Euros and (c) = the value of arms exports in Euros (2) (3) (4) (5) (6)

III. TABLE SHOWING EXPORTS TO UNITED NATIONS-MANDATED OR OTHER INTERNATIONAL MISSIONS IN 2014

IV. INFORMATION ON NATIONAL LEGISLATION RELEVANT TO ARMS EXPORT CONTROL

V. TABLE OF REGIONAL ACTIVITIES IN WHICH STATES PARTICIPATED DURING 2014

VI. TABLE SHOWING INTERNET ADDRESSES AND CONTACT DETAILS OF NATIONAL AUTHORITIES RESPONSIBLE FOR ARMS EXPORT CONTROL

4 Concerning the Republic of Serbia:

The Republic of Serbia's national regulations allow for situations where a number of different products - which may cover a range of different control categories - are attached to one license. Such transfers have been marked with a single asterisk (\*).

5 Concerning Montenegro:

Montenegro's national regulations allow for situation where a number of different products, which may cover a range of different control categories are attached to one license. Such transfers have been marked with two asterisks (\*\*).

6 Concerning Albania:

In instances when Albania donates items covered by the Military List categories, no monetary value is assigned to the export license or the utilized export. These instances are marked with three asterisks (\*\*\*).

<sup>1</sup> See page 11 below for brief descriptions of Military List categories.

<sup>2</sup> In many cases, transfers of controlled goods may pass through two or more states covered by this report before being delivered to their final destination. For this reason, there is likely to be a considerable amount of 'double counting' in this report, with the same transfer being reported multiple times by different states. The report should not, therefore, be used to generate an estimate of the combined value of the region's arms exports.

<sup>3</sup> To make the table more readable, nil values and/or the mention 'not available' are omitted, and empty rows deleted.

The Annual Report of the Republic of Serbia includes, inter alia, data on arms exports broken down by export destination – i.e. the country of the buyer, together with the data on the end-user country - while agreed method in the Regional Report is to have data broken down only by end-user country. For this reason, data from the Annual Report of the Republic of Serbia may be different from the data published in the Regional Annual Report.

# BRIEF DESCRIPTION OF EU COMMON MILITARY LIST CATEGORIES

- ML1 Smooth-bore weapons with a calibre of less than 20 mm, other arms and automatic weapons with a calibre of 12,7 mm (calibre 0,50 inches) or less and accessories, and specially designed components therefor
- ML2 Smooth-bore weapons with a calibre of 20 mm or more, other weapons or armament with a calibre greater than 12,7 mm (calibre 0,50 inches), projectors and accessories, and specially designed components therefor
- ML3 Ammunition and fuse setting devices, and specially designed components therefor
- ML4 Bombs, torpedoes, rockets, missiles, other explosive devices and charges and related equipment and accessories, and specially designed components therefor
- ML5 Fire control, and related alerting and warning equipment, and related systems, test and alignment and countermeasure equipment, specially designed for military use, and specially designed components and accessories therefor
- ML6 Ground vehicles and components
- ML7 Chemical or biological toxic agents, 'riot control agents', radioactive materials, related equipment, components and materials
- ML8 'Energetic materials', and related substances
- ML9 Vessels of war, (surface or underwater) special naval equipment, accessories, components and other surface vessels
- ML10 'Aircraft', 'lighter than air vehicles', unmanned airborne vehicles, aero-engines and 'aircraft' equipment, related equipment and components, specially designed or modified for military use
- ML11 Electronic equipment, not specified elsewhere on the EU Common Military List, and specially designed components therefor
- ML12 High velocity kinetic energy weapon systems and related equipment, and specially designed components therefor
- ML13 Armoured or protective equipment, constructions and components
- ML14 Specialized equipment for military training or for simulating military scenarios, simulators specially designed for training in the use of any firearm or weapon specified by ML1 or ML2, and specially designed components and accessories therefor
- ML15 Imaging or countermeasure equipment, specially designed for military use, and specially designed components and accessories therefor
- ML16 Forgings, castings and other unfinished products the use of which in a specified product is identifiable by material composition, geometry or function, and which are specially designed for any products specified by ML1 to ML4, ML6, ML9, ML10, ML12 or ML19
- ML17 Miscellaneous equipment, materials and 'libraries', and specially designed components therefor
- ML18 Production equipment and components of products referred to in the EU Common Military List
- ML19 Directed energy weapon systems (DEW), related or countermeasure equipment and test models, and specially designed components therefor
- ML20 Cryogenic and 'superconductive' equipment, and specially designed components and accessories therefor
- ML21 'Software' specially designed or modified for the 'development', 'production' 'use' of equipment or materials controlled by the EU Common Military List
- ML22 'Technology' for the 'development', 'production' or 'use' of items controlled in the EU Common Military List

The latest version of the EU Military List is available at: http://www.seesac.org/f/docs/SALW-Resources/2016-EU-Military-list.pdf

# 2 TABLES SETTING OUT EXPORTS PER DESTINATION, PER REGION AND WORLDWIDE

### **ARMS EXPORTS WORLDWIDE IN 2014**

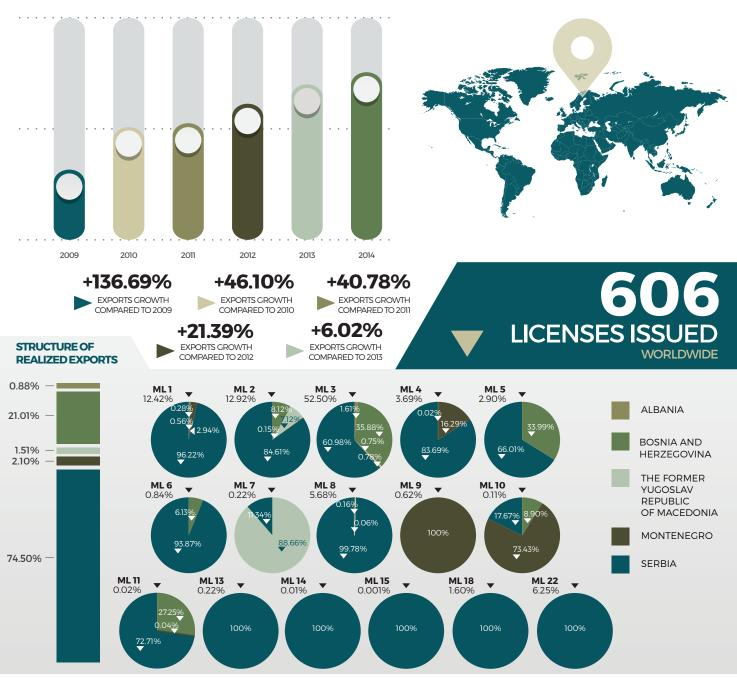
		ML1	ML 2	ML 3	ML 4	ML 5	ML 6	ML7	ML 8	MLS
Albania***	а	2	1	6	1					
	b	851 588		4 164 298	918 353					
	С	111 030		2 686 019						
Bosnia and Herzegovina	а	4	8	111	1	4	4		1	
	b	437 746	4 110 235	120 719 426	1 750	3 134 399	164 081		27 740	
	С	222 581	3 328 835	59 773 571	1 750	3 134 399	164 081		27 740	
The former Yugoslav Republic of Macedonia	а		3	9				9	1	
	b		2 920 080	1 254 879				620 917	11 220	
	С		2 920 080	1 254 879				620 917	11 220	
Montenegro**	а	18	8	11	5					
	b	1 780 543	225 338	3 415 517	1 944 656		8 933	799		1 956 53
	С	1 157 166	63 353	1 302 151	1 909 560					1 956 53
Serbia*	а	88	19	134	21	3	5	3	58	
	b	60 860 806	48 858 843	361 324 083	14 268 173	8 959 645	14 068 166	90 830	38 724 150	
	С	37 928 758	34 696 077	101 632 327	9810072	6 087 273	2 511 117	79 420	17 995 786	
TOTAL PER ML category	а	112	39	271	28	7	9	12	60	
	b	63 930 683	56 114 496	490 878 203	17 132 932	12 094 044	14 241 180	712 546	38 763 110	1 956 53
	С	39 419 535	41 008 345	166 648 947	11 721 382	9 221 672	2 675 198	700 337	18 034 746	1 956 53
		ML 10	ML 11	ML 13	ML 14	ML 15	ML 17	ML 18	ML 22	TOTAL pe destination
Albania***	а									1
	b									5 934 23
	С									2 797 04
Bosnia and Herzegovina	а	2	1							13
	b	53 218	16 170							128 664 76
	С	31 818	16 170							66 700 94
The former Yugoslav Republic of										- -

Macedonia	а									22
	b									4 807 096
	С									4 807 096
Montenegro**	а	15	1							59
	b	1 574 323	20				1 489			10 908 157
	С	262 387	20							6 651 176
Serbia*	а	2		7	1	1		14	24	379
	b	63 157	43 146	699 361	53 800	356 911	320 424	7 645 453	47 924 335	604 261 283
	С	63 157	43 146	699 121	27 180	3 330		5 091 547	19819856	236 488 168
TOTAL PER ML										
category	а	19	2	7	1	1		14	24	606
	b	1 690 698	59 336	699 361	53 800	356 911	321 913	7 645 453	47 924 335	754 575 540
	С	357 362	59 336	699 121	27 180	3 330		5 091 547	19819856	317 444 434

# EXPORTS VORLDVIDE



# 42.07%



TRANSFERS OF CONTROLLED GOODS MAY PASS THROUGH TWO OR MORE STATES COVERED BY THIS REPORT BEFORE BEING DELIVERED TO THEIR FINAL DESTINATION, FOR THIS REASON. THERE IS LIKELY TO BE A CONSIDERABLE AMOUT OF DOUBLE COUNTING IN THIS REPORT. WITH THE SAME TRANSFER BEING REPORTED MULTIPLE TIMES BY DIFFERENT STATES, THE REPORT SHOULD NOT. THEREFORE. BE USED TO GENERATE AN ESTIMATE OF THE COMBINED VALUE OF THE REGION'S ARMS EXPORTS,

## **ARMS EXPORTS PER DESTINATION IN 2014**

TOTAL per destination

3

3

30 000

30 000

30 000

30 000

ML4

20 000

20 000

20 000

20 000

2

2

	ML 2	ML 3	TOTAL per destination
2	2		2
÷.			
b	2 967 942		2 967 942
С	2 967 942		2 967 942
а		2	2
b		259 516	259 516
С		259 516	259 516
а	2	2	4
b	2 967 942	259 516	3 227 458
С	2 967 942	259 516	3 227 458
	a b c a b	a 2 b 2967942 c 2967942 a	a       2         b       2 967 942         c       2 967 942         a       2         b       2 595 516         c       2 595 516         a       2         b       2 967 942

ML 3

10 000

10 000

10 000

10 000

1

1

а

b

С

а

b

С

Montenegro

		ML 1	ML 2	ML 5	ML7	ML 22	TOTAL per destination
Bosnia and				0			0
Herzegovina	а			2			2
	b			2 967 942			2 967 942
	С			2 967 942			2 967 942
The former Yugoslav Republic of							
Macedonia	а				1		1
	b				420		420
	С				420		420
Serbia*	а	1		1		4	6
	b	980 054	21 388	713 016		11 825 400	13 539 858
	С	980 054	21 388	713 016		11 800 614	13 515 073
TOTAL PER ML							
category	а	1		3	1	4	9
	b	980 054	21 388	3 680 958	420	11 825 400	16 508 220
	С	980 054	21 388	3 680 958	420	11 800 614	16 483 435

ALGERIA

		ML 1	ML 2	ML 3	ML 6	ML 18	TOTAL per destination
Bosnia and Herzegovina	а		1	1			2
	b		215 571	5 623 723			5 839 294
	С		215 571	3 417 198			3 632 769
Serbia	а	2	1	4	1	1	ç
	b	6 761 444	387 624	2 659 220	74 838	59 863	9 942 988
	С	2 664 499		2 659 220	74 838	59 863	5 458 419
TOTAL PER ML category	а	2	2	5	1	1	11
	b	6 761 444	603 195	8 282 943	74 838	59 863	15 782 282
	С	2 664 499	215 571	6 076 418	74 838	59 863	9 091 188

-
< <
<b>7</b>
_
$\sim$
1
4

		ML1	TOTAL per destination
Serbia	а	1	1
	b	94 212	94 212
	С	94 212	94 212
TOTAL PER ML category	а	1	1
	b	94 212	94 212
	С	94 212	94 212

			ML 2	TOTAL per destination
	Bosnia and Herzegovina	а	1	1
		b	781 400	781 400
		С		
ARMENIA	TOTAL PER ML category	а	1	1
a A		b	781 400	781 400
4		С		

AUSTRALIA

		ML 1	ML 3	TOTAL per destination
Serbia	а	2	2	4
	b	95 568	664 805	760 373
	С	95 568	657 718	753 285
TOTAL PER ML category	а	2	2	4
	b	95 568	664 805	760 373
	С	95 568	657 718	753 285

		ML1	ML 2	ML 3	ML 8	TOTAL per destination
Albania	а	1		1		2
	b	851 588		311 553		1 163 141
	С	111 030		223 265		334 295
Bosnia and Herzegovina	а	2				2
	b	58 864				58 864
	С	57 168				57 168
Montenegro	а	2	1	1		4
	b	258 609	3 735	144 545		406 889
	С	114 245		100 247		214 492
Serbia*	а	2			1	3
	b	3 624 056		83 900	900	3 708 856
	С	142 007		83 893	900	226 800
TOTAL PER ML						
category	а	7	1	2	1	11
	b	4 793 117	3 735	539 998	900	5 337 750
	С	424 450		407 405	900	832 755

		ML 1	ML 2	ML 3	ML 8	ML 18	ML 22	TOTAL per destination
Serbia	а	1	2	3	2	11	2	21
	b	90 453	905 679	1 511 883	2 281 500	6 339 347	1 117 839	12 246 701
	С	90 453		1 188 183	387 601	4 876 020		6 542 257
TOTAL PER ML category	а	1	2	3	2	11	2	21
	b	90 453	905 679	1 511 883	2 281 500	6 339 347	1 117 839	12 246 701
	С	90 453		1 188 183	387 601	4 876 020		6 542 257

		ML 3	TOTAL per destination
Bosnia and Herzegovina	а	1	1
	b	345 000	345 000
	С	345 000	345 000
Serbia	а	1	1
	b	379 000	379 000
	С	379 000	379 000
TOTAL PER ML		0	0
category	а	2	2
	b	724 000	724 000
	С	724 000	724 000

BAHRAIN

AUSTRIA

т
Ś
Ш
Q
٩
5
ž
٩
m

		ML1	ML 2	ML 3	ML4
The former Yugoslav Republic of					
Macedonia	а			1	
	b			212 640	
	С			212 640	
Montenegro	а			1	
	b			1 424 609	
	С			1 106 700	
Serbia*	а	1	2	2	2
	b	19 750	21 949 917	446 034	4 304 661
	С		10 974 958	446 034	4 304 661
TOTAL PER ML					
category	а	1	2	4	2
	b	19 750	21 949 917	2 083 283	4 304 661
	С		10 974 958	1 765 374	4 304 661

		ML 5	ML 6	ML 10	ML 11	TOTAL per destination
The former						
Yugoslav Depublic of						
Republic of Macedonia	а					1
	b					212 640
						212 640
	С					
Montenegro	а			1		2
	b			5 814		1 430 423
	С					1 106 700
Serbia*	а					7
	b	2 048 518	4 653 794		43 146	33 465 820
	С	1 027 886	2 326 897		43 146	19 123 582
TOTAL PER ML						
category	а			1		10
	b	2 048 518	4 653 794	5 814	43 146	35 108 883
	С	1 027 886	2 326 897		43 146	20 442 922

BANGLADESH

BELARUS

		ML 1	ML 3	TOTAL per destination
Serbia	а	2	4	6
	b	58 590	187 505	246 095
	С	58 590	165 305	223 895
TOTAL PER ML				
category	а	2	4	6
	b	58 590	187 505	246 095
	С	58 590	165 305	223 895

		ML 3	ML 8	TOTAL per destination
Bosnia and Herzegovina	а	2		2
	b	12 690		12 690
	С	12 690		12 690
Serbia*	а	8	4	12
	b	22 450 731	356 100	22 806 831
	С	3 986 048	356 100	4 342 148
TOTAL PER ML category	а	10	4	14
outegory	b	22 463 421	356 100	22 819 521
	С	3 998 738	356 100	4 354 838

		ML 1	ML2	ML 3	ML 4
The former Yugoslav Republic of Macedonia	а				
	b				
	С				
Montenegro	а		1		
	b		3 000		
	С				
Serbia*	а	4	1	3	1
	b	298 760	19 028	116 046	2 750
	С	287 415	1 020	116 046	2 750
TOTAL PER ML category	а	4	2	3	1
	b	298 760	22 028	116 046	2 750
	С	287 415	1 020	116 046	2 750

		ML7	ML 8	ML 13	ML 22	TOTAL per destination
The former Yugoslav Republic of Macedonia	а	1				1
	b	11 600				11 600
	С	11 600				11 600
Montenegro	а					1
	b					3 000
	С					
Serbia*	а	1	7	1	1	19
	b	65 230	2 702 910	110 940	497 419	3 813 083
	С	53 820	2 674 750	110 940	495 477	3 742 217
TOTAL PER ML category	а	2	7	1	1	21
	b	76 830	2 702 910	110 940	497 419	3 827 683
	С	65 420	2 674 750	110 940	495 477	3 753 817

# **BOSNIA AND HERZEGOVINA**

BRUNEI

tion
1
348
348
1
348
348

£

		ML 1	ML 2	ML 3	ML 4
Albania	а			1	
	b			1 130 145	
	С			278 300	
Bosnia and Herzegovina	а		1	11	1
	b		3 027	29 524 326	1 750
	С		3 027	2 892 243	1 750
The former Yugoslav Republic					
of Macedonia	а				
	b				
	С				
Montenegro	а	1	1	1	
	b	61 773	46 561	241 363	
	С				
Serbia*	а	1		5	
	b	53 285		3 689 796	
	С	53 285		1 685 888	
TOTAL PER ML category	а	2	2	18	1
	b	115 058	49 588	34 585 630	1 750
	С	53 285	3 027	4 856 431	1 750

BULCARIA

		ML7	ML 8	ML 10	ML 22	TOTAL per destination
Albania	а					1
	b					1 130 145
	С					278 300
Bosnia and Herzegovina	а					13
	b					29 529 103
	С					2 897 020
The former Yugoslav Republic of Macedonia	0	4				4
or Macedonia	a b					
		583 217				583 217
	С	583 217				583 217
Montenegro	а			1		4
	b			19 978		369 675
	С			4 710		4 710
Serbia*	а		17		2	25
	b		19 636 336		616 183	23 995 600
	С		4 811 767		108 952	6 659 892
TOTAL PER ML category	а	4	17	1	2	47
	b	583 217	19 636 336	19 978	616 183	55 607 740
	С	583 217	4 811 767	4710	108 952	10 423 139

BULGARIA

		ML 1	ML 3	TOTAL per destination
Montenegro	а		1	1
	b		100 561	100 561
	С			
Serbia	а	1	1	2
	b	52 000	160 349	212 349
	С	52 000	106 215	158 215
TOTAL PER ML category	а	1	2	3
	b	52 000	260 910	312 910
	С	52 000	106 215	158 215

**BURKINA FASO** 

	1
7	2
=	
<b>m</b>	

		ML 2	ML 3	ML 6	TOTAL per destination
Serbia*	а		3	2	5
	b	433 352	2 996 506	9 230 153	12 660 011
	С		329 125		329 125
TOTAL PER ML category	а		3	2	5
	b	433 352	2 996 506	9 230 153	12 660 011
	С		329 125		329 125

		ML 1	ML 2	ML 3	ML4	TOTAL per destination
Bosnia and						
Herzegovina	а			2		2
	b			626 250		626 250
	С			626 250		626 250
Serbia*	а	3		3		6
	b	18 845 540	700 000	13 601 219	193 966	33 340 725
	С	16 597 320	700 000	12 343 919	193 966	29 835 205
TOTAL PER ML						
category	а	3		5		8
	b	18 845 540	700 000	14 227 469	193 966	33 966 975
	С	16 597 320	700 000	12 970 169	193 966	30 461 455

CAMEROON

CANADA

		ML 1	ML 3	TOTAL per destination
Serbia	а	4	2	6
	b	1 156 343	30 952	1 187 295
	С	255 924	26 248	282 172
TOTAL PER ML category	а	4	2	6
	b	1 156 343	30 952	1 187 295
	С	255 924	26 248	282 172

		ML 1	ML 3	ML 8	TOTAL per destination
Serbia	а	1	3	1	5
	b	9 860	4 711 105	197 891	4 918 856
	С	9 860	982 673	197 891	1 190 424
TOTAL PER ML category	а	1	3	1	5
	b	9 860	4 711 105	197 891	4 918 856
	С	9 860	982 673	197 891	1 190 424

COLOMBIA

		ML 3	TOTAL per destination
Bosnia and Herzegovina	а	1	1
	b	37	37
	С	37	37
Serbia	а	1	1
	b	38 681	38 681
	С	38 681	38 681
TOTAL PER ML category	а	2	2
	b	38 718	38 718
	С	38 718	38 718

		ML 2	ML 5	TOTAL per destination
Serbia	а	1	1	2
	b	115 944	750	116 694
	С	115 944		115 944
TOTAL PER ML category	а	1	1	2
	b	115 944	750	116 694
	С	115 944		115 944

		ML3	ML 6	ML 8	ML 13	ML 22	TOTAL per destination
Bosnia and Herzegovina	а	1	2				3
	b	641 412	60 081				701 493
	С	641 412	60 081				701 493
Serbia	а	4		1	1	2	8
	b	333 025		7 680	227 856	47 000	615 561
	С	286 677		6 400	227 856	47 000	567 933
TOTAL PER ML category	а	5	2	1	1	2	11
	b	974 437	60 081	7 680	227 856	47 000	1 317 054
	С	928 089	60 081	6 400	227 856	47 000	1 269 426

		ML 1	ML 2	ML 3	ML 4	ML 10	ML 22	TOTAL per destination
Albania	а			3	1			Z
	b			2 722 600	918 353			3 640 953
	С			2 184 454				2 184 454
Bosnia and Herzegovina	а			1				1
	b			107 500				107 500
	С			107 500				107 500
The former Yugoslav Republic of				1				
Macedonia	a			1				1
	b			2 300				2 300
	С			2 300				2 300
Montenegro	а					1		1
	b					3 540		3 540
	С							
Serbia*	а	3	1				1	Ę
	b	6 543 185	1 180 371				22 428	7 745 984
	С	207 463	25 944				22 428	255 835
TOTAL PER ML category	а	3	1	5	1	1	1	1:
	b	6 543 185	1 180 371	2 832 400	918 353	3 540	22 428	11 500 27
	С	207 463	25 944	2 294 254			22 428	2 550 089

		ML1	ML 2	ML 3	ML 4
Bosnia and Herzegovina	а			5	
	b			3 706 769	
	С			3 160 184	
Serbia*	а	2	1	3	3
	b	7 509 655	1 147 931	14 687 464	3 837 836
	С	6 840 607	1 147 931	14 687 464	2 272 744
TOTAL PER ML					
category	а	2	1	8	3
	b	7 509 655	1 147 931	18 394 233	3 837 836
	С	6 840 607	1 147 931	17 847 648	2 272 744

		ML 13	ML 15	ML 22	TOTAL per destination
Bosnia and					
Herzegovina	а				5
	b				3 706 769
	С				3 160 184
Serbia*	а	1	1	2	13
	b	240	3 330	558 643	27 745 099
	С		3 330	338 595	25 290 671
TOTAL PER ML					
category	а	1	1	2	18
	b	240	3 330	558 643	31 451 868
	С		3 330	338 595	28 450 855

CZECH REPUBLIC

EGYPT

EGYPT

		ML 2	ML 3	ML 8	ML 18	TOTAL per destination
Serbia*	а	1	1		1	3
	b	67 017	1 587 200	89 000	149 764	1 892 981
	С	67 017	728 000	89 000	149 764	1 033 781
TOTAL PER ML category	а	1	1		1	3
	b	67 017	1 587 200	89 000	149 764	1 892 981
	С	67 017	728 000	89 000	149 764	1 033 781

			ML 1	ML 3	ML 4	ML 10	ML 22	TOTAL per destination
	Montenegro	а				1		1
		b				4 500		4 500
		С				4 500		4 500
	Serbia	а	2	3	1		1	7
₹		b	68 173	137 400	6 800		262 638	475 011
6		С	66 945	137 400	6 800		262 638	473 783
ACEDONIA	TOTAL PER ML category	а	2	3	1	1	1	8
ĕ∣		b	68 173	137 400	6 800	4 500	262 638	479 511
≥		С	66 945	137 400	6 800	4 500	262 638	478 283

	ML1	ML 2	ML 3	ML 4	ML 8	TOTAL per destination
			1			1
а			I			I
b			34 170			34 170
С			850			850
а				1		1
b				1 596		1 596
С						
а	2	1	1	1	1	6
b	47 383	39 306	1 252 550	8 387	127 215	1 474 841
С	47 383		1 224 170	8 387	127 215	1 407 155
а	2	1	2	2	1	8
b	47 383	39 306	1 286 720	9 983	127 215	1 510 607
	17 000		1 005 000	0.007	107.015	1 408 005
	c a b c a b c c a b c a b b b	a b c a b c a 2 b 47 383 c 47 383 c 47 383 c 47 383	a         b         c         a         b         c         a         b         c         a         b         c         a         b         c         a         b         c         a         2         a         2         a         47 383         a         2         a         2         a         2         a         2         a         2         a         2         a         2         a         2         a         2         a         2         a         39 306           50          47 383          39 306	a       1         b       34170         c       850         a       -         b       -         c       1         b       -         c       -         a       -         b       -         c       -         a       2       1         b       47383       39306       1252550         c       47383       1224170         a       2       1       2         b       47383       39306       1286720	a       1         b       34170         c       850         a       1         b       1596         c       1596         c       1         b       1         b       1         c       8387         c       1224170         a       2         a       2         b       47383         39306       1286720         9983	a       1         b       34170         c       850         a       1         b       1596         c       1         b       1252 550         a       2       1         b       1252 550       8 387         c       1224 170       8 387         a       2       1       2         a       2       1       2

			ML 1	TOTAL per destination
≥_	Serbia	а	1	1
NEW		b	33 073	33 073
$\sim$ Z		С	33 073	33 073
ANCE EDO	TOTAL PER ML category	а	1	1
ALE		b	33 073	33 073
		С	33 073	33 073

THE FORMER YUGOSLAV REPUBLIC OF

Key a = number of licences issued b = value of licences issued in Euros c = value of arms exports in Euros

		ML 1	ML 8	TOTAL per destination
The former Yugoslav				
Republic of Macedonia	а		1	1
	b		11 220	11 220
	С		11 220	11 220
Montenegro	а	1		1
	b	4 480		4 480
	С	4 480		4 480
TOTAL PER ML category	а	1	1	2
	b	4 480	11 220	15 700
	С	4 480	11 220	15 700

		ML 1	ML 3	TOTAL per destination
Bosnia and Herzegovina	а		2	2
	b		11 974	11 974
	С		10	10
Serbia	а	3	2	5
	b	1 019 355	8 360 938	9 380 293
	С	7 500	2 864 118	2 871 618
TOTAL PER ML				
category	а	3	4	7
	b	1 019 355	8 372 912	9 392 267
	С	7 500	2 864 128	2 871 628

ML 3

1

1

62 502

62 502

62 502

62 502

а b

С

а b

С

TOTAL per destination

1

1

62 502

62 502

62 502

62 502

GERMANY

4	Serbia
Ļ	
4	
ATEN	TOTAL PER ML category
Ú.	
0	

Bosnia and Herzegovina

		ML 1	ML 3	TOTAL per destination
Serbia	а	1	1	2
	b	230 101	186 522	416 623
	С		186 522	186 522
TOTAL PER ML category	а	1	1	2
	b	230 101	186 522	416 623
	С		186 522	186 522

		ML1	ML 3	ML 5	ML 10	TOTAL per destination
Bosnia and Herzegovina	а		2	2		4
Tierzegovina						
	b		1 145 050	166 457		1 311 507
	С		1 145 050	166 457		1 311 507
Montenegro	а	1				1
	b	5 229				5 229
	С	2 349				2 349
Serbia	а	1			2	З
	b	2 960			63 1 57	66 117
	С	2 960			63 1 57	66 117
TOTAL PER ML						
category	а	2	2	2	2	8
	b	8 1 8 9	1 145 050	166 457	63 1 57	1 382 853
	С	5 309	1 145 050	166 457	63 1 57	1 379 973

			ML 3	TOTAL per destination
	Serbia	а	2	2
		b	50 959	50 959
		С	50 959	50 959
	TOTAL PER ML category	а	2	2
z		b	50 959	50 959
		С	50 959	50 959

		ML 2	ML 3	ML 10	TOTAL per destination
Montenegro	а			2	2
	b			122 650	122 650
	С			101 500	101 500
Serbia*	а	1	6		7
	b	80 010	2 742 087		2 822 097
	С	80 010	2 742 087		2 822 097
TOTAL PER ML category	а	1	6	2	9
-outogory-	b	80 010	2 742 087	122 650	2 944 747
	С	80 010	2 742 087	101 500	2 923 597

		ML 1	ML 2	ML 3	ML 4	ML 10	ML 18	ML 22	TOTAL per destination
Albania***	а	1	1	1					3
	b								
	С								
The former Yugoslav Republic of Macedonia	а		3	1					4
Maceuonia	 b		2 920 080	341 463					3 261 543
	-		2 920 080	341 463					3 261 543
	С		2 920 080	341 403	1	1			
Montenegro	a				1				2
	b				1 887 000	70 000			1 957 000
	С				1 887 000				1 887 000
Serbia*	а		1	1	1		1	1	5
	b		1 233 305	2 458 661	649 288		1 070 635	1 337 060	6 748 948
	С		1 233 304	2 400 431	649 288			397 664	4 680 688
TOTAL PER ML category	а	1	5	3	2	1	1	1	14
	b		4 153 385	2 800 124	2 536 288	70 000	1 070 635	1 337 060	11 967 491
	С		4 153 384	2 741 894	2 536 288			397 664	9 829 231

		ML 1	ML 3	ML 4	ML7	ML 8	TOTAL per destination
Bosnia and Herzegovina	а		2				2
	b		292 325				292 325
	С		64 866				64 866
The former Yugoslav Republic of Macedonia	а				2		2
	b				20 180		20 180
	С				20 180		20 180
Serbia	а	1	1	2		3	7
	b	592	1 039 798	1 051 475		893 558	2 985 423
	С	592	210 862	346 509		893 558	1 451 521
TOTAL PER ML category	а	1	3	2	2	3	11
	b	592	1 332 123	1 051 475	20 180	893 558	3 297 928
	С	592	275 728	346 509	20 180	893 558	1 536 567

		ML 3	ML 8	TOTAL per destination
The former Yugoslav Republic of Macedonia	а	1		1
	b	140		140
	С	140		140
Serbia*	а	7		7
	b	6 797 314	38 940	6 836 254
	С	2 128 310	38 940	2 167 250
TOTAL PER ML category	а	8		8
	b	6 797 454	38 940	6 836 394
	С	2 128 450	38 940	2 167 390

ΙΤΑLΥ

		ML 1	ML 2	TOTAL per destination
Serbia	а	1	1	2
	b	70 718	35 770	106 488
	С	70 718	35 770	106 488
TOTAL PER ML		1	1	0
category	а			2
	b	70 718	35 770	106 488
	С	70 718	35 770	106 488

JORDAN

			ML 3	ML 10	TOTAL per destination
	Montenegro	а		1	1
		b		109 463	109 463
		С		109 463	109 463
Z	Serbia	а	1		1
17		b	579 697		579 697
Ĭ		С	579 697		579 697
KAZAKHSTAN	TOTAL PER ML category	а	1	1	2
₹ I		b	579 697	109 463	689 160
x		С	579 697	109 463	689 160

		ML 1	ML 2	ML 3	ML 5	ML 22	TOTAL per destination
Bosnia and							
Herzegovina	а			1			1
	b			253 113			253 113
	С			253 113			253 113
Serbia*	а		3	2		1	7
	b	1 266 211	20 381 692	2 324 145	4 346 371	7 712 477	36 030 896
	С	1 266 211	20 165 739	2 324 145	4 346 371		28 102 465
TOTAL PER ML							
category	а		3	3		1	8
	b	1 266 211	20 381 692	2 577 258	4 346 371	7 712 477	36 284 009
	С	1 266 211	20 165 739	2 577 258	4 346 371		28 355 578

KOREA (REPUBLIC OF)

		ML 4	ML 8	ML 18	TOTAL per destination
Serbia*	а	1	1		2
	b	57 555	1 215 000	25 845	1 298 400
	С	29 505	1 188 007	5 900	1 223 412
TOTAL PER ML category	а	1	1		2
	b	57 555	1 215 000	25 845	1 298 400
	С	29 505	1 188 007	5 900	1 223 412

		ML 3	TOTAL per destination
The former Yugoslav Republic of Macedonia	а	1	1
	b	13500	13500
	С	13500	13500
TOTAL PER ML category	а	1	1
	b	13500	13500
	С	13500	13500
TOTAL PER ML category	a b	1 13500	135

KUWAIT

		ML 2	ML 3	ML 4	TOTAL per destination
Serbia*	а		1		1
	b	1 381	2 763	942	5 085
	С				
TOTAL PER ML category	а		1		1
	b	1 381	2 763	942	5 085
	С				

		ML 1	TOTAL per destination
Bosnia and Herzegovina	а	1	1
	b	11 769	11 769
	С	11 769	11 769
Serbia	а	1	1
	b	13 198	13 198
	С	13 198	13 198
TOTAL PER ML category	а	2	2
	b	24 967	24 967
	С	24 967	24 967

-	
- 1	
10	
•••	

		ML 1	ML 3	ML 4	ML 8	ML 10	ML11	TOTAL per destination
Bosnia and								
Herzegovina	а		9					9
	b		6 103 517					6 103 517
	С		6 103 517					6 103 517
Montenegro**	а	1	1			1	1	4
	b	5 428	20	60		112 582	20	118 110
	С	2 760	20	60		320	20	3 180
Serbia	а		2		1			3
	b		4 512 810		180 454			4 693 264
	С		4 512 810		180 454			4 693 264
TOTAL PER ML								
category	а	1	12		1	1	1	16
	b	5 428	10 616 347	60	180 454	112 582	20	10 914 891
	С	2 760	10 616 347	60	180 454	320	20	10 799 961

			ML 1	TOTAL per destination
	Serbia	а	2	2
		b	120 900	120 900
		С	120 900	120 900
LTA	TOTAL PER ML category	а	2	2
<b>4</b>		b	120 900	120 900
2		С	120 900	120 900

MONTENEGRO

		ML 1	ML 3	ML 4	ML7
Bosnia and					
Herzegovina	а		2		
	b		15 675		
	С		8 937		
Serbia*	а	1	4	3	2
	b	600	168 101	49 061	25 600
	С	600	119 623	49 061	25 600
TOTAL PER ML					
category	а	1	6	3	2
	b	600	183 776	49 061	25 600
	С	600	128 560	49 061	25 600

$\mathcal{Q}$
<u>ц</u>
$\mathbf{C}$
7
Ē
Z
$\overline{O}$

		ML 8	ML 10	ML 13	ML 14	TOTAL per destination
Bosnia and						
Herzegovina	а		2			4
	b		53 218			68 893
	С		31 818			40 755
Serbia*	а	4		2	1	17
	b	122 843		14 825	53 800	434 830
	С	57 157		14 825	27 180	294 046
TOTAL PER ML						
category	а	4	2	2	1	21
	b	122 843	53 218	14 825	53 800	503 723
	С	57 157	31 818	14 825	27 180	334 801

MYANMAR

		ML 22	TOTAL per destination
Serbia	а	5	5
	b	3 009 203	3 009 203
	С	3 009 203	3 009 203
TOTAL PER ML category	а	5	5
	b	3 009 203	3 009 203
	С	3 009 203	3 009 203

			ML 3	TOTAL per destination
S	Serbia	а	1	1
Ž		b	235 080	235 080
A		С	234 890	234 890
NETHERLANDS	TOTAL PER ML	-	1	1
È	category	a		I
뿌		b	235 080	235 080
_		С	234 890	234 890

c         32 347         337 534         369           TOTAL PER ML category         a         2         1           b         32 347         337 534         369			ML 1	ML 3	TOTAL per destination
c         32 347         337 534         369           TOTAL PER ML category         a         2         1           b         32 347         337 534         369	Serbia	а	2	1	3
TOTAL PER ML category         a         2         1           b         32 347         337 534         369		b	32 347	337 534	369 881
category         a         2         1           b         32 347         337 534         369		С	32 347	337 534	369 881
		а	2	1	3
c 32 347 337 534 369		b	32 347	337 534	369 881
		С	32 347	337 534	369 881

ML 3

497 492

497 492

497 492

497 492

1

1

а

b

С

a b

С

ML 22

102 788

102 788

102 788

102 788

NICER

Serbia TOTAL categor

Serbia\*

TOTAL PER ML

TOTAL per destination ML 1 ML 2 ML 3 Serbia\* 2 2 а 168 572 b 976 068 9 874 1 154 514 951 812 168 572 С 1 1 2 3 8 4 2 2 а b 976 068 9 874 168 572 1 154 514 С 951 812 168 572 1 1 20 384

			ML 3	TOTAL per destination
	Serbia	а	3	3
		b	579 471	579 471
Å		С	579 471	579 471
NORWAY	TOTAL PER ML category	а	3	3
<u>0</u>		b	579 471	579 471
2		С	579 471	579 471

TOTAL per destination

600 279

600 279

600 279

600 279

1

1

OMAN

		ML 1	ML 3	TOTAL per destination
Serbia	а	1	1	2
	b	292	7 384	7 676
	С		7 384	7 384
TOTAL PER ML category	а	1	1	2
	b	292	7 384	7 676
	С		7 384	7 384

			ML 1	ML 3	TOTAL per destination
	Bosnia and Herzegovina	а		1	1
		b		326 185	326 185
		С		326 185	326 185
	Montenegro	а	2		2
		b	247 000		247 000
		С	45 463		45 463
	Serbia	а	4		4
7		b	363 797		363 797
Z		С	48 696		48 696
PAKISTAN	TOTAL PER ML category	а	6	1	7
A		b	610 797	326 185	936 982
		С	94 159	326 185	420 344

PARAGUAY

		ML 1	TOTAL per destination
Montenegro	а	1	1
	b	79 490	79 490
	С	79 490	79 490
TOTAL PER ML category	а	1	1
	b	79 490	79 490
	С	79 490	79 490

**PHILIPPINES** 

		ML 3	ML 4	TOTAL per destination
Bosnia and				
Herzegovina	а	2		2
	b	1 603 820		1 603 820
	С	334 114		334 114
Serbia	а	4	1	5
	b	3 247 138	164 134	3 411 273
	С	2 072 277	164 134	2 236 411
TOTAL PER ML				
category	а	6	1	7
	b	4 850 958	164 134	5 015 093
	С	2 406 391	164 134	2 570 525

		ML 3	ML 6	TOTAL per destination
Bosnia and Herzegovina	а	1	1	2
	b	59 000	72 000	131 000
	С	11 900	72 000	83 900
TOTAL PER ML category	а	1	1	2
	b	59 000	72 000	131 000
	С	11 900	72 000	83 900

POLAND

ROMANIA

RUSSIAN

		ML 1	ML 3	ML 4	ML 8	ML 10	TOTAL per destination
Bosnia and Herzegovina	а		2				2
	b		524 836				524 836
	С		524 836				524 836
Montenegro**	а			1			1
	b			2 500		4 575	7 075
	С			2 500		4 575	7 075
Serbia*	а	1	2	1	10		14
	b	18 460	289 430	6 913	3 319 242		3 634 045
	С	18 460	289 430	6 913	2 751 170		3 065 972
TOTAL PER ML category	а	1	4	2	10		17
	b	18 460	814 266	9 413	3 319 242	4 575	4 165 956
	С	18 460	814 266	9 413	2 751 170	4 575	3 597 883

		ML 1	ML 3	TOTAL per destination
Serbia	а	3	2	5
	b	84 895	55 189	140 084
	С	84 045	1 924	85 969
TOTAL PER ML category	а	3	2	5
	b	84 895	55 189	140 084
	С	84 045	1 924	85 969

SAUDI ARABIA

		ML 3	ML 13	TOTAL per destination
Bosnia and				
Herzegovina	а	7		7
	b	20 786 220		20 786 220
	С	18 083 935		18 083 935
Serbia	а		1	1
	b		137 500	137 500
	С		137 500	137 500
TOTAL PER ML				
category	а	7	1	8
	b	20 786 220	137 500	20 923 720
	С	18 083 935	137 500	18 221 435

			ML 3	TOTAL per destination
	Bosnia and Herzegovina	а	1	1
		b	261 458	261 458
CAL		С	261 458	261 458
	TOTAL PER ML category	а	1	1
SENE		b	261 458	261 458
5		С	261 458	261 458

SERBIA

		ML 2	ML 3	ML 4	ML 6	ML7
Bosnia and Herzegovina	а	1	12		1	
	b	2 328	6 542 487		32 000	
	С	2 328	3 597 772		32 000	
The former Yugoslav						
Republic of Macedonia	а					1
	b					5 500
	С					5 500
Montenegro**	а	3	4			
	b	71 170	134 226	33 500	8 933	799
	С	63 353	85 184			
TOTAL PER ML category	а	4	16		1	1
	b	73 498	6 676 713	33 500	40 933	6 299
	С	65 681	3 682 956		32 000	5 500

		ML 8	ML 9	ML 11	ML 17	TOTAL per destination
Bosnia and Herzegovina	а	1		1		16
	b	27 740		16 170		6 620 725
	С	27 740		16 170		3 676 010
The former Yugoslav Republic of Macedonia	а					1
	b					5 500
	С					5 500
Montenegro**	а		1			8
	b		1 956 539		1 489	2 206 656
	С		1 956 539			2 105 076
TOTAL PER ML category	а	1	1	1		25
	b	27 740	1 956 539	16 170	1 489	8 832 881
	С	27 740	1 956 539	16 170		5 786 586

SERBIA

SEYCHELLES

		ML 1	TOTAL per destination
Serbia	а	1	1
	b	20 393	20 393
	С	20 393	20 393
TOTAL PER ML			
category	а	1	1
	b	20 393	20 393
	С	20 393	20 393

	ML 8	TOTAL per destination
а	1	1
b	25 600	25 600
С	25 600	25 600
а	1	1
b	25 600	25 600
С	25 600	25 600
	b c a b	a 1 b 25 600 c 25 600 a 1 b 25 600

		ML 3	ML 4	ML 6	TOTAL per destination
Bosnia and					
Herzegovina	а	3			3
	b	306 799			306 799
	С	137 201			137 201
The former Yugoslav Republic of Macedonia	а	2			2
Republic of Macedonia	-				Ζ
	b	292 963			292 963
	С	292 963			292 963
Serbia	а	1	1	1	3
	b	114 236	250	98 676	213 162
	С		250	98 676	98 926
TOTAL PER ML category	а	6	1	1	8
	b	713 998	250	98 676	812 924
	С	430 164	250	98 676	529 090

		ML 1	ML 3	TOTAL per destination
Bosnia and Herzegovina	а		1	1
	b			
	С			
Serbia	а	2	1	3
	b	312 734	81 030	393 764
	С	8 072	81 030	89 102
TOTAL PER ML category	а	2	2	4
	b	312 734	81 030	393 764
	С	8 072	81 030	89 102

## Key a = number of licences issued b = value of licences issued in Euros c = value of arms exports in Euros

SOUTH AFRICA

		ML 1	ML 3	TOTAL per destination
Montenegro	а	3		3
	b	580 577		580 577
	С	580 577		580 577
Serbia	а	5	2	7
	b	28 800	598 845	627 645
	С	25 450	27 136	52 586
TOTAL PER ML				
category	а	8	2	10
	b	609 377	598 845	1 208 222
	С	606 027	27 136	633 163

		ML 1	ML 3	TOTAL per destination
Bosnia and Herzegovina	а		3	3
	b		758 081	758 081
	С		411 741	411 741
Serbia	а	1	2	3
	b	20 900	382 803	403 703
	С		367 765	367 765
TOTAL PER ML category	а	1	5	6
	b	20 900	1 140 884	1 161 784
	С		779 506	779 506

		ML 1	ML 2	ML 3	TOTAL per destination
Bosnia and					
Herzegovina	а		1	8	9
	b		7 600	18 220 610	18 228 210
	С		7 600	6 499 791	6 507 391
Serbia	а	1			1
	b	14 440			14 440
	С	6 4 4 0			6 440
TOTAL PER ML					
category	а	1	1	8	10
	b	14 440	7 600	18 220 610	18 242 650
	С	6 440	7 600	6 499 791	6 513 831

SWITZERLAND

SPAIN

THAILAND

		ML 3	TOTAL per destination
Serbia	а	5	5
	b	2 522 060	2 522 060
	С	2 522 060	2 522 060
TOTAL PER ML category	а	5	5
	b	2 522 060	2 522 060
	С	2 522 060	2 522 060

		ML 3	TOTAL per destination
Bosnia and		14	14
Herzegovina	а	14	14
	b	3 269 432	3 269 432
	С	2 894 952	2 894 952
Serbia	а	3	3
	b	1 247 378	1 247 378
	С	1 247 378	1 247 378
TOTAL PER ML			
category	а	17	17
	b	4 516 810	4 516 810
	С	4 142 330	4 142 330

TIIDKEV

		ML 2	ML 3	TOTAL per destination
Bosnia and				
Herzegovina	а		1	1
	b		155 216	155 216
	С		155 216	155 216
Serbia	а	1	3	4
	b	75 000	1 032 428	1 107 428
	С	75 000	941 153	1 016 153
TOTAL PER ML				
category	а	1	4	5
	b	75 000	1 187 644	1 262 644
	С	75 000	1 096 369	1 171 369

UCANDA

		ML1	ML 3	TOTAL per destination
Serbia	а	1	2	3
	b	1 089 548	805 854	1 895 402
	С	1 089 548	805 794	1 895 341
TOTAL PER ML				
category	а	1	2	3
	b	1 089 548	805 854	1 895 402
	С	1 089 548	805 794	1 895 341

TURKMENISTAN

TOTAL per destination ML 10 ML 2 Montenegro 2 5 а b 100 872 817 216 918 088 UKRAINE 37 319 С 37 319 2 5 7 а b 100 872 817 216 918 088 С 37 319 37 319

m		
Å	U	2
۹ 0	H	ĺ
핀		Ş
Ī	Σ	>
$\supset$		I

		ML 1	ML 3	ML 4	ML 5	ML 6
Bosnia and	0		1			
Herzegovina	а		I			
	b		144			
	С		144			
Serbia*	а	2				1
	b	456 105		2 159 051	1 850 990	10 706
	С	456 105				10 706
TOTAL PER ML						
category	а	2	1			1
	b	456 105	144	2 159 051	1 850 990	10 706
	С	456 105	144			10 706

7

		ML 13	ML 15	ML 17	ML 22	TOTAL per destination
Bosnia and Herzegovina	а					1
	b					144
	С					144
Serbia*	а	1			1	5
	b	208 000	353 581	320 424	20 815 257	26 174 115
	С	208 000			3 234 497	3 909 308
TOTAL PER ML category	а	1			1	6
	b	208 000	353 581	320 424	20 815 257	26 174 259
	С	208 000			3 234 497	3 909 452

#### Key a = number of licences issued b = value of licences issued in Euros c = value of arms exports in Euros

		ML 1	ML 3	TOTAL per destination
Bosnia and			-	-
Herzegovina	а		1	1
	b		32	32
	С			
Montenegro	а	3	1	4
	b	84 316	1 360 193	1 444 509
	С	6 000		6 000
Serbia	а	2	2	4
	b	6 430	352 152	358 581
	С	2 260	341 152	343 412
TOTAL PER ML				
category	а	5	4	9
	b	90 746	1 712 377	1 803 122
	С	8 260	341 152	349 412

		ML 1	ML 2	ML 3	ML 4	ML 8	TOTAL per destination
Bosnia and							
Herzegovina	а	1	1	8			10
	b	367 113	132 367	19 399 073			19 898 553
	С	153 644	132 367	7 692 967			7 978 978
The former Yugoslav Republic							
of Macedonia	а			2			2
	b			391 873			391 873
	С			391 873			391 873
Serbia	а	12	1	7	1	2	23
	b	8 319 090	22 202	247 160 982	219 965	5 327 212	261 049 451
	С	5075305		30 072 554	219 965	2 007 507	37 375 332
TOTAL PER ML category	а	13	2	17	1	2	35
	b	8 686 203	154 569	266 951 928	219 965	5 327 212	281 339 877
	С	5 228 949	132 367	38 1 57 394	219 965	2 007 507	45 746 183

**UNITED STATES** 

UNITED KINGDOM

		ML 1	TOTAL per destination
Serbia	а	1	1
	b	31 301	31 301
	С	31 301	31 301
TOTAL PER ML category	а	1	1
	b	31 301	31 301
	С	31 301	31 301

		ML 1	ML 4	ML 8	TOTAL per destination
Montenegro	а	3			3
	b	453 641			453 641
	С	321 802			321 802
Serbia	а	1	1	2	4
	b	19 188	1 234 500	2 201 770	3 455 458
	С	19 188	1 234 500	2 201 770	3 455 458
TOTAL PER ML category	а	4	1	2	7
	b	472 829	1 234 500	2 201 770	3 909 099
	С	340 990	1 234 500	2 201 770	3 777 260

		ML 2	ML 4	ML 10	TOTAL per destination
Montenegro	а			1	1
	b			304 005	304 005
	С				
Serbia*	а		1		1
	b	52 052	320 638		372 689
	С	52 052	320 638		372 689
TOTAL PER ML category	а		1	1	2
	b	52 052	320 638	304 005	676 694
	С	52 052	320 638		372 689

#### **ARMS EXPORTS PER REGION IN 2014**

## EXPORTS TO CENTRAL AMERICA AND THE CARIBBEAN



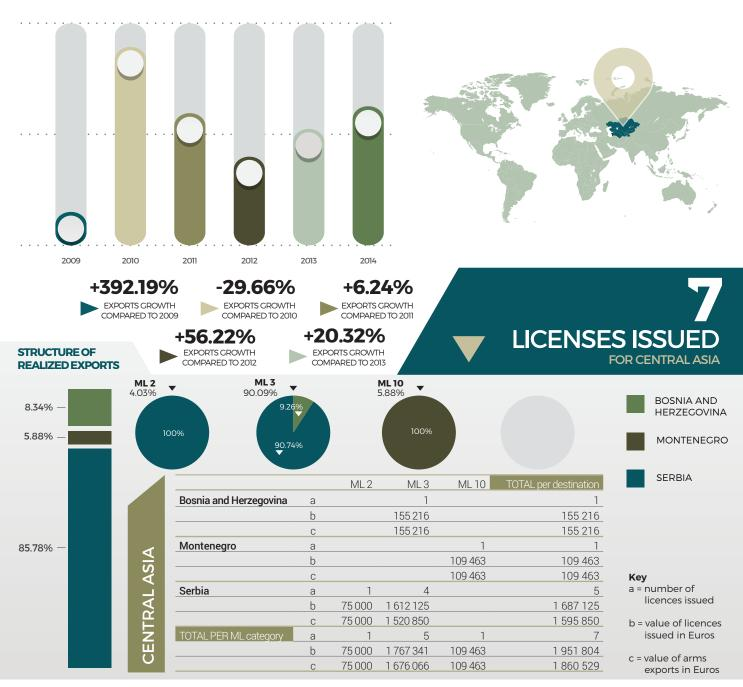


2009 2010 2011 2012 2013 2014 - 62.33% - 40.44% 66.25% EXPORTS GROWTH EXPORTS GROWTH EXPORTS GROWTH COMPARED TO 2009 COMPARED TO 2010 COMPARED TO 2011 - 85.69% + 6.64% LICENSES ISSI STRUCTURE OF EXPORTS GROWTH EXPORTS GROWTH FOR CENTRAI COMPARED TO 2012 COMPARED TO 2013 **REALIZED EXPORTS** ML 3 100% 100% SERBIA 100% -ML 1 ML 3 Serbia а 1 1 2 Key a = number of 230 101 186 522 416 623 b licences issued Ш 186 522 С 186 522 ITRA b = value of licences БR m 2 а 1 issued in Euros α b 230 101 186 522 416 623 c = value of arms 186 522 С 186 522 exports in Euros

# EXPORTS TO CENTRAL ASIA

**1,860,529**€

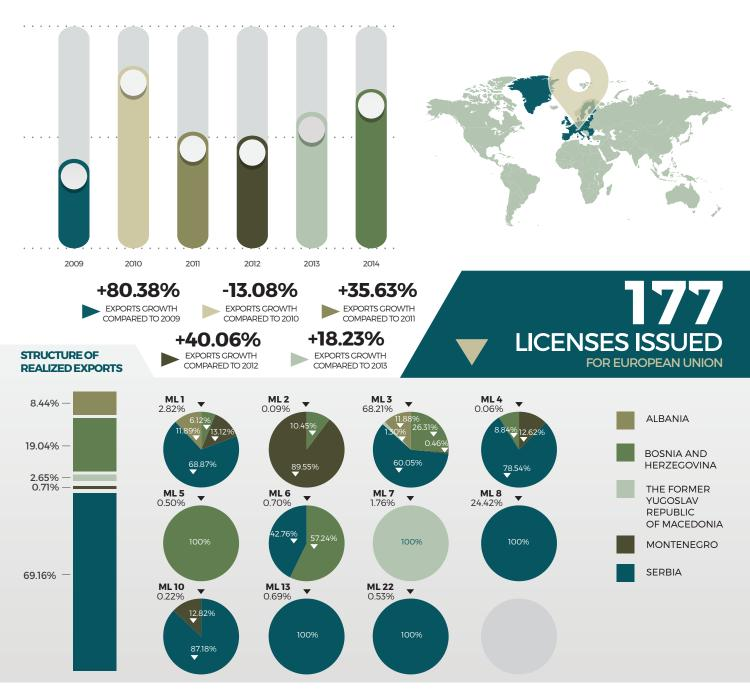
### 95.32% OF LICENSES ISSUED WAS USED



## EXPORTS TO EUROPEAN UNION







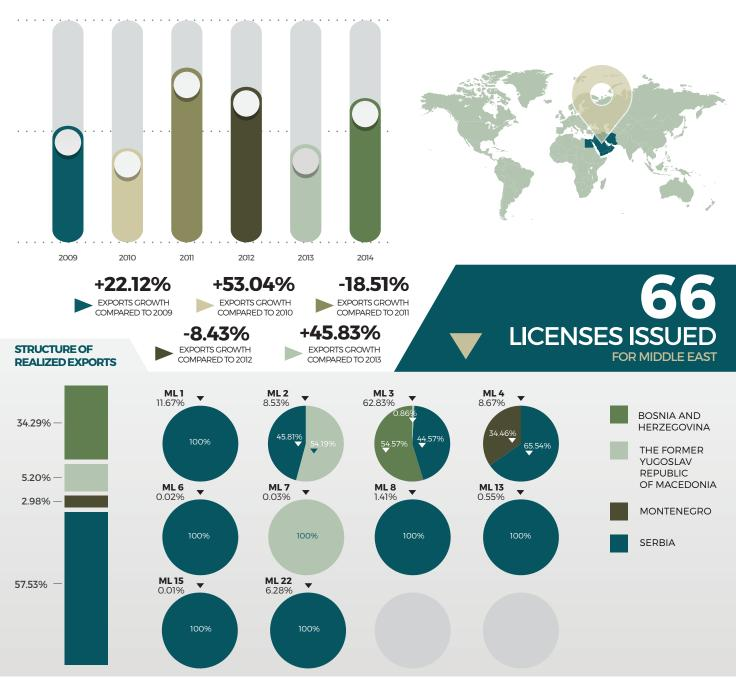
		ML 1	ML 2	ML 3	ML 4	ML 5	ML 6
Albania	а	1		5	1		
	b	851 588		4 164 298	918 353		
	С	111 030		2 686 019			
Bosnia and Herzegovina	а	2	1	32	1	2	3
	b	58 864	3 027	33 188 372	1 750	166 457	132 081
	С	57 168	3 027	5 947 935	1 750	166 457	132 081
The former Yugoslav Republic of Macedonia	а			4			
	b			295 403			
	С			295 403			
Montenegro**	а	7	2	3	2		
	b	409 927	50 296	1 746 101	4 096		
	С	122 594		100 247	2 500		
Serbia*	а	21	2	36	3		1
	b	11 802 722	1 219 676	44 422 984	15 550		98 676
	С	643 363	25 944	13 573 370	15 550		98 676
TOTAL PER ML category	а	31	5	80	7	2	4
	b	13 123 101	1 272 999	83 817 158	939 749	166 457	230 757
	С	934 155	28 971	22 602 974	19 800	166 457	230 757

		ML 7	ML 8	ML 10	ML 13	ML 22	TOTAL per destination
Albania	а						7
	b						5 934 239
	С						2 797 049
Bosnia and Herzegovina	а						41
	b						33 550 551
	С						6 308 418
The former Yugoslav Republic of Macedonia	а	4					8
· ·	b	583 217					878 620
	С	583 217					878 620
Montenegro**	а			2			16
	b			28 093			2 238 513
	С			9 285			234 626
Serbia*	а		34	2	1	5	105
	b		23 486 413	63 157	227 856	685 611	82 022 645
	С		8 092 491	63 157	227 856	178 381	22 918 787
TOTAL PER ML category	а	4	34	4	1	5	177
	b	583 217	23 486 413	91 250	227 856	685 611	124 624 568
	С	583 217	8 092 491	72 442	227 856	178 381	33 137 500

# EXPORTS TO MIDDLE EAST

63,158,102 € 95,335,209 € - VALUE OF LICENSES ISSUED

# 66.25% OF LICENSES ISSUED WAS USED



		ML 1	ML 2	ML 3	ML 4	ML 5	ML 6	ML7	ML 8
Albania***	а	1	1	1					
	b								
	С								
Bosnia and Herzegovina	а			16					
	b			25 130 458					
	С			21 654 129					
The former Yugoslav Republic of									
Macedonia	а		3	1				2	
	b		2 920 080	341 463				20 180	
	С		2 920 080	341 463				20 180	
Montenegro**	а				1				
	b				1 887 000				
	С				1 887 000				
Serbia*	а	7	3	8	7		1		3
	b	8 037 362	2 470 438	18 575 070	8 019 230	1 850 990	10 706		893 558
	С	7 368 022	2 469 057	17 685 141	3 589 179		10 706		893 558
TOTAL PER ML category	а	8	7	26	8		1	2	3
	b	8 037 362	5 390 518	44 046 991	9 906 230	1 850 990	10 706	20 180	893 558
	С	7 368 022	5 389 137	39 680 733	5 476 179		10 706	20 180	893 558

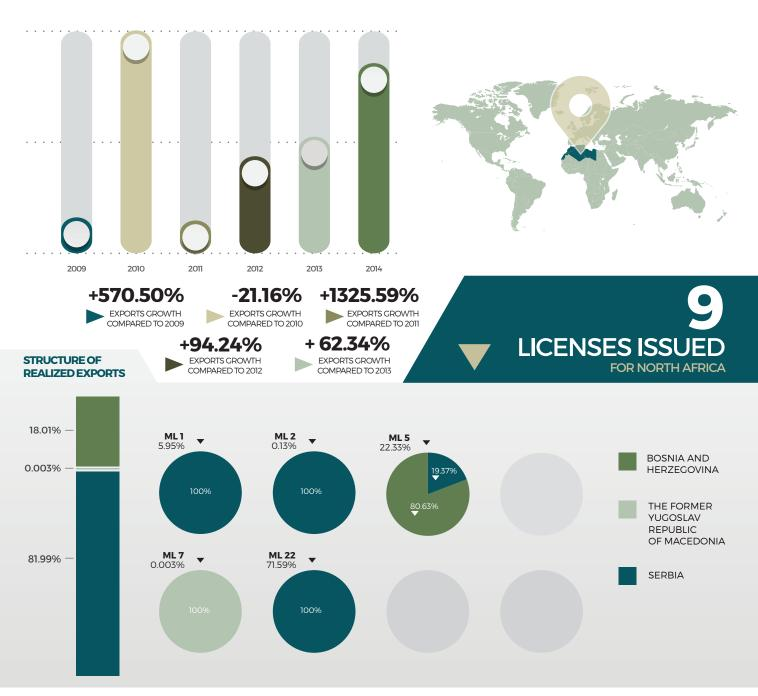
		ML 10	ML 13	ML 15	ML 17	ML 18	ML 22	TOTAL per destination
Albania***	а							3
	b							
	С							
Bosnia and Herzegovina	а							16
	b							25 130 458
	С							21 654 129
The former Yugoslav Republic of								
Macedonia	a							6
	b							3 281 723
	С							3 281 723
Montenegro**	а	2						3
	b	374 005						2 261 005
	С							1 887 000
Serbia*	а		3	1		1	4	38
	b		345 740	356 911	320 424	1 070 635	22 710 960	64 662 023
	С		345 500	3 330			3 970 756	36 335 250
TOTAL PER ML category	а	2	3	1		1	4	66
	b	374 005	345 740	356 911	320 424	1 070 635	22 710 960	95 335 209
	С		345 500	3 330			3 970 756	63 158 102

MIDDLE EAST

# EXPORTS TO NORTH AFRICA

**16,483,435**€

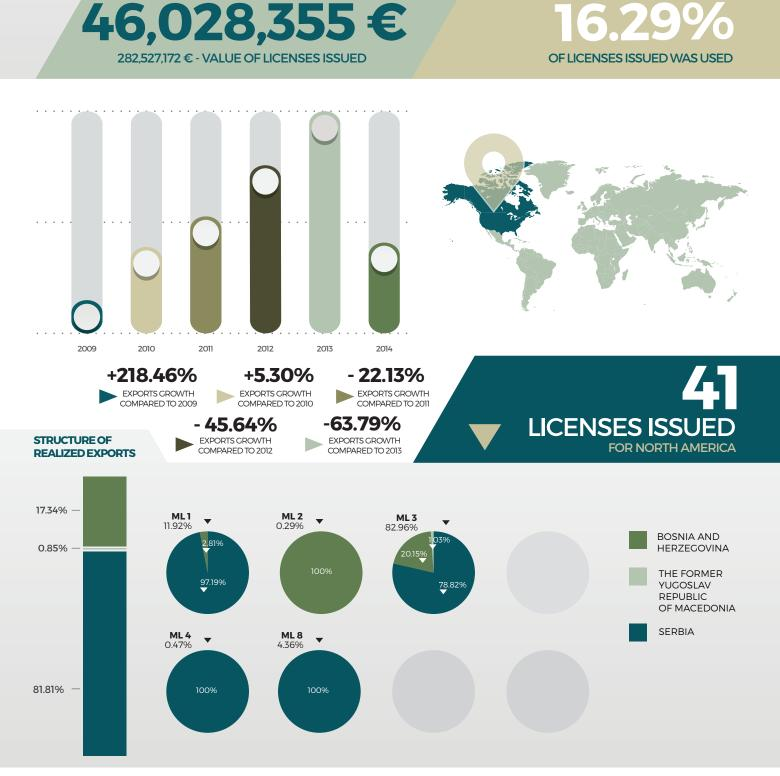
### 99.85% OF LICENSES ISSUED WAS USED



		ML 1	ML 2	ML 5	ML7	ML 22	TOTAL per destination
Bosnia and	-			2			2
Herzegovina	а			Z			Z
	b			2 967 942			2 967 942
	С			2 967 942			2 967 942
The former Yugoslav Republic of							
Macedonia	а				1		1
	b				420		420
	С				420		420
Serbia*	а	1		1		4	6
	b	980 054	21 388	713 016		11 825 400	13 539 858
	С	980 054	21 388	713 016		11 800 614	13 515 073
TOTAL PER ML							
category	а	1		3	1	4	9
	b	980 054	21 388	3 680 958	420	11 825 400	16 508 220
	С	980 054	21 388	3 680 958	420	11 800 614	16 483 435

NORTH AFRICA

# EXPORTS TO NORTH AMERICA



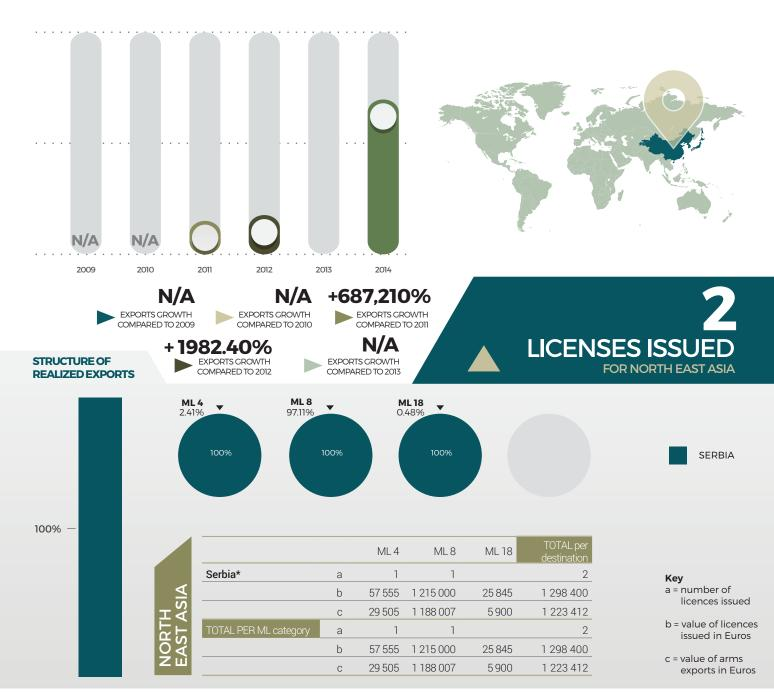
1
$\mathbf{O}$
Ωr.
>
<b>A</b>
<u>a</u>
$\cap$
U
7

		ML 1	ML 2	ML 3	ML 4	ML 8	TOTAL per destination
Bosnia and		1	-	0			10
Herzegovina	а	1	I	8			10
	b	367 113	132 367	19 399 073			19 898 553
	С	153 644	132 367	7 692 967			7 978 978
The former Yugoslav Republic of							
Macedonia	а			2			2
	b			391 873			391 873
	С			391 873			391 873
Serbia	а	16	1	9	1	2	29
	b	9 475 433	22 202	247 191 934	219 965	5 327 212	262 236 746
	С	5 331 230		30 098 802	219 965	2 007 507	37 657 504
TOTAL PER ML category	а	17	2	19	1	2	41
	b	9 842 546	154 569	266 982 880	219 965	5 327 212	282 527 172
	С	5 484 874	132 367	38 183 642	219 965	2 007 507	46 028 355

# EXPORTS TO NORTH EAST ASIA





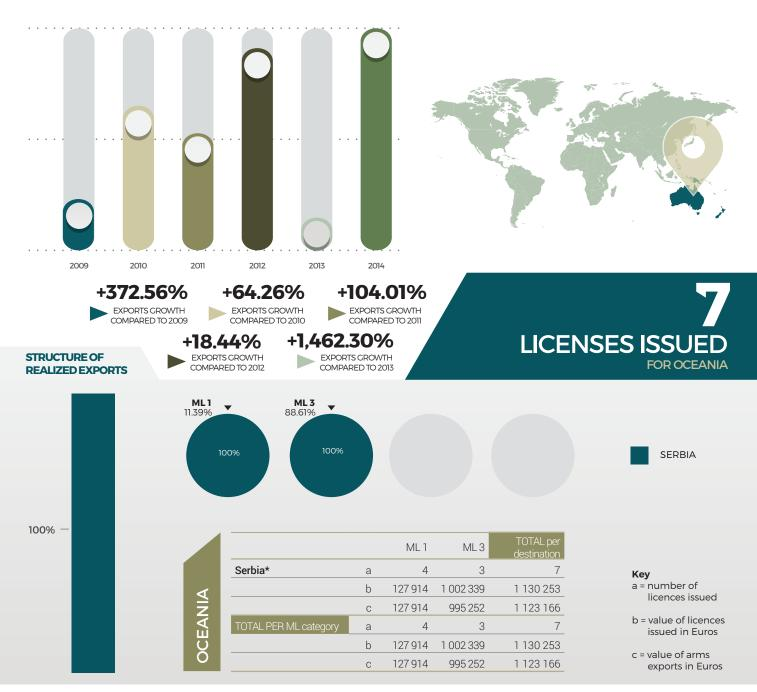


TRANSFERS OF CONTROLLED GOODS MAY PASS THROUGH TWO OR MORE STATES COVERED BY THIS REPORT BEFORE BEING DELIVERED TO THEIR FINAL DESTINATION, FOR THIS REASON. THERE IS LIKELY TO BE A CONSIDERABLE AMOUT OF DOUBLE COUNTING IN THIS REPORT. WITH THE SAME TRANSFER BEING REPORTED MULTIPLE TIMES BY DIFFERENT STATES, THE REPORT SHOULD NOT. THEREFORE. BE USED TO GENERATE AN ESTIMATE OF THE COMBINED VALUE OF THE REGION'S ARMS EXPORTS,

# EXPORTS TO OCEANIA



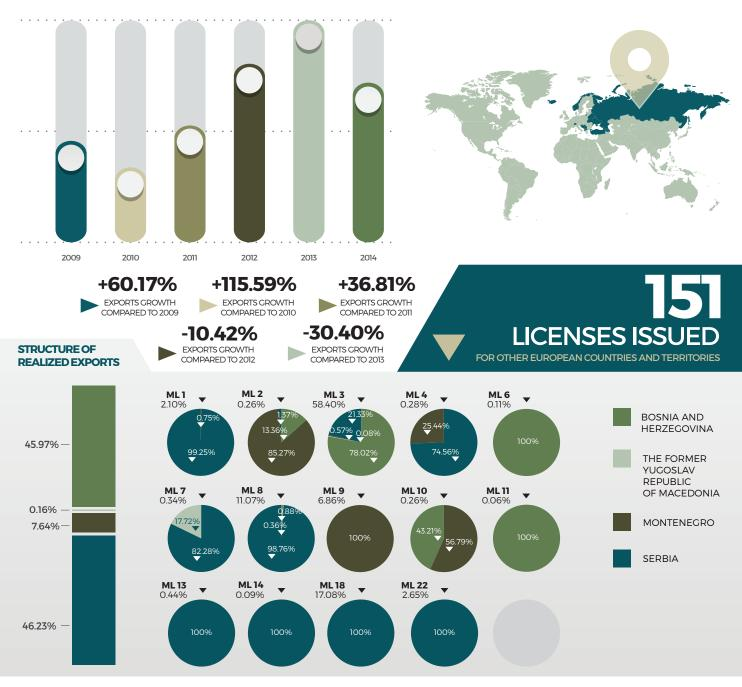




## EXPORTS TO OTHER EUROPEAN COUNTRIES AND TERRITORIES



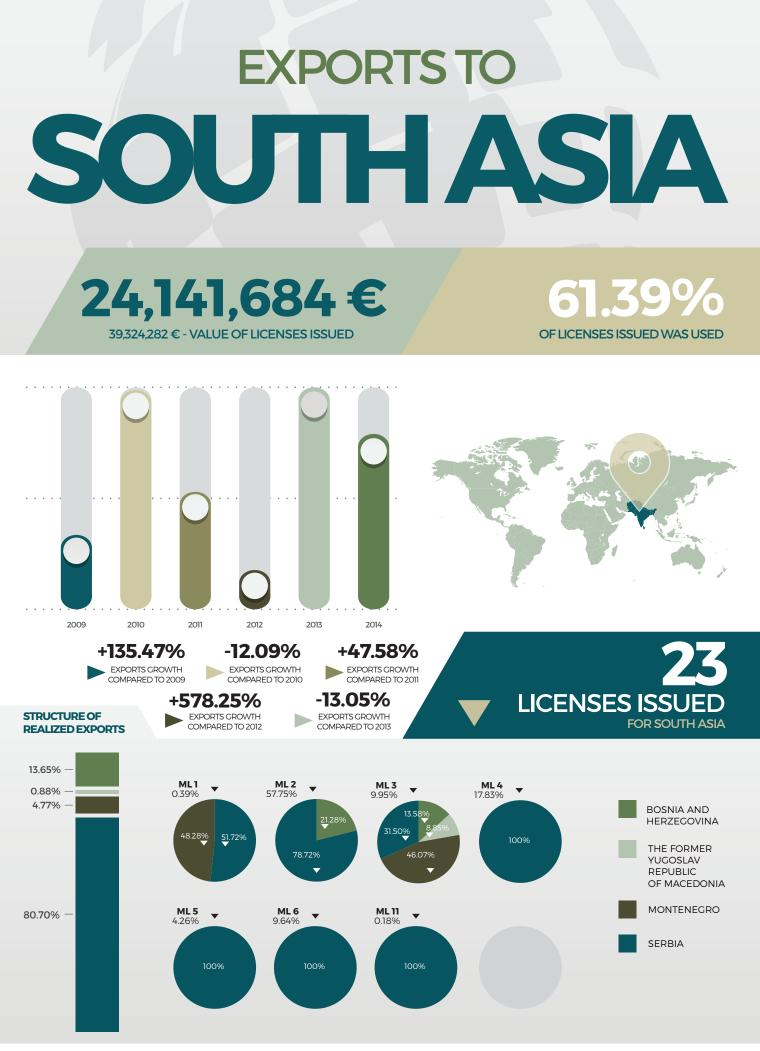
## 55.55%



TRANSFERS OF CONTROLLED GOODS MAY PASS THROUGH TWO OR MORE STATES COVERED BY THIS REPORT BEFORE BEING DELIVERED TO THEIR FINAL DESTINATION, FOR THIS REASON. THERE IS LIKELY TO BE A CONSIDERABLE AMOUT OF DOUBLE COUNTING IN THIS REPORT. WITH THE SAME TRANSFER BEING REPORTED MULTIPLE TIMES BY DIFFERENT STATES, THE REPORT SHOULD NOT. THEREFORE, BE USED TO GENERATE AN ESTIMATE OF THE COMBINED VALUE OF THE REGION'S ARMS EXPORTS,

		ML 1	ML 2	ML 3	ML 4	ML 6	ML7	ML 8	ML 9
Bosnia and				IVIL J	1012 4	IVIL U		IVIL O	IVIL 5
Boshia and Herzegovina	а		3	36		1		1	
Tierzegovina			_			•			
	b		791 328	28 048 204		32 000		27 740	
	С		9 928	13 001 452		32 000		27 740	
The former Yugoslav Republic of									
Macedonia	а			1			2	1	
	b			13 500			17 100	11 220	
	С			13 500			17 100	11 220	
Montenegro**	а	1	6	5	2				1
	b	4 480	175 042	144 226	53 500	8 933	799		1 956 539
	С	4 480	63 353	95 184	20 000				1 956 539
Serbia*	а	14	3	26	5		3	13	
	b	615910	924 707	4 002 972	58 611		90 830	5 107 253	
	С	594 487	1 020	3 555 329	58 611		79 420	3 119 508	
TOTAL PER ML category	а	15	12	68	7	1	5	15	1
	b	620 390	1 891 077	32 208 902	112 111	40 933	108 729	5146213	1 956 539
	С	598 967	74 301	16 665 465	78 611	32 000	96 520	3 1 58 468	1 956 539

		ML 10	ML 11	ML 13	ML 14	ML 17	ML 18	ML 22	TOTAL per destination
Bosnia and Herzegovina	а	2	1						44
	b	53 218	16 170						28 968 660
	С	31 818	16170						13 119 108
The former Yugoslav Republic of									
Macedonia	a								4
	b								41 820
	С								41 820
Montenegro**	а	6							21
	b	821 716				1 489			3 166 724
	С	41 819							2 181 375
Serbia*	а			3	1		11	4	82
	b			125 765	53 800		6 339 347	1 877 896	19 197 091
	С			125 765	27 180		4 876 020	758 115	13 195 455
TOTAL PER ML category	а	8	1	3	1		11	4	151
	b	874 934	16 170	125 765	53 800	1 489	6 339 347	1 877 896	51 374 295
	С	73 637	16 170	125 765	27 180		4 876 020	758 115	28 537 758



TRANSFERS OF CONTROLLED GOODS MAY PASS THROUGH TWO OR MORE STATES COVERED BY THIS REPORT BEFORE BEING DELIVERED TO THEIR FINAL DESTINATION, FOR THIS REASON. THERE IS LIKELY TO BE A CONSIDERABLE AMOUT OF DOUBLE COUNTING IN THIS REPORT. WITH THE SAME TRANSFER BEING REPORTED MULTIPLE TIMES BY DIFFERENT STATES, THE REPORT SHOULD NOT. THEREFORE. BE USED TO GENERATE AN ESTIMATE OF THE COMBINED VALUE OF THE REGION'S ARMS EXPORTS,

		ML 1	ML 2	ML 3	ML 4
Bosnia and Herzegovina	а		2	1	
	b		2 967 942	326 185	
	С		2 967 942	326 185	
The former Yugoslav Republic of					
Macedonia	а			1	
	b			212 640	
	С			212 640	
Montenegro	а	2		1	
	b	247 000		1 424 609	
	С	45 463		1 106 700	
Serbia*	а	5	2	6	2
	b	383 547	21 949 917	756 509	4 304 661
	С	48 696	10 974 958	756 509	4 304 661
TOTAL PER ML category	а	7	4	9	2
	b	630 547	24 917 859	2 719 943	4 304 661

4
Ŋ
◄
I
E
ヿ
2
0)

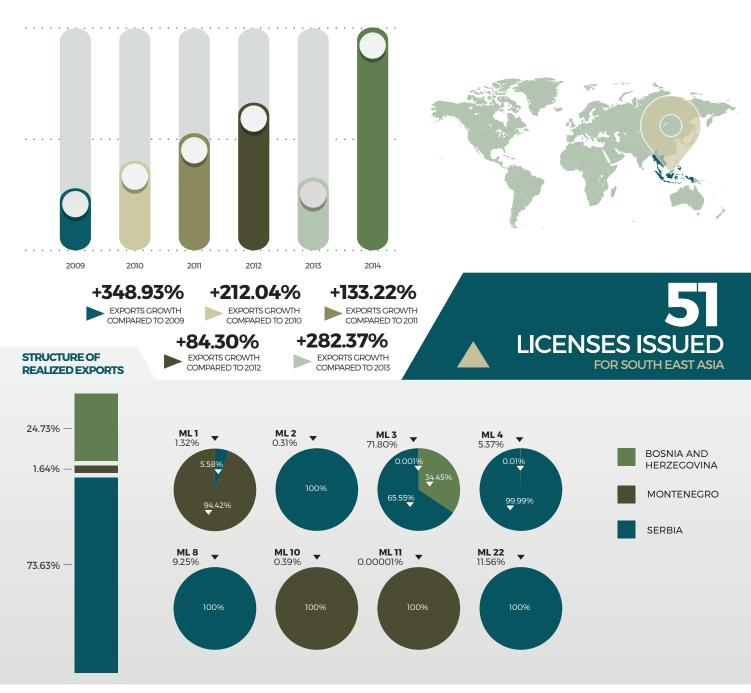
		ML 5	ML 6	ML 10	ML 11	TOTAL per destination
Bosnia and						
Herzegovina	а					3
	b					3 294 127
	С					3 294 127
The former Yugoslav Republic of						
Macedonia	а					1
	b					212 640
	С					212 640
Montenegro	а			1		4
	b			5 814		1 677 423
	С					1 152 163
Serbia*	а					15
	b	2 048 518	4 653 794		43 146	34 140 092
	С	1 027 886	2 326 897		43 146	19 482 754
TOTAL PER ML category	а			1		23
	b	2 048 518	4 653 794	5 814	43 1 46	39 324 282
	С	1 027 886	2 326 897		43 1 46	24 141 684

SOUTH ASIA

# EXPORTS TO SOUTH EAST ASIA



### 90.56% OF LICENSES ISSUED WAS USED



TRANSFERS OF CONTROLLED GOODS MAY PASS THROUGH TWO OR MORE STATES COVERED BY THIS REPORT BEFORE BEING DELIVERED TO THEIR FINAL DESTINATION, FOR THIS REASON. THERE IS LIKELY TO BE A CONSIDERABLE AMOUT OF DOUBLE COUNTING IN THIS REPORT. WITH THE SAME TRANSFER BEING REPORTED MULTIPLE TIMES BY DIFFERENT STATES, THE REPORT SHOULD NOT. THEREFORE. BE USED TO GENERATE AN ESTIMATE OF THE COMBINED VALUE OF THE REGION'S ARMS EXPORTS,

1	∢
	Ŋ
1	ব
	5 V
	∢
	п
ľ	L
	$\supset$
	Ō
	N

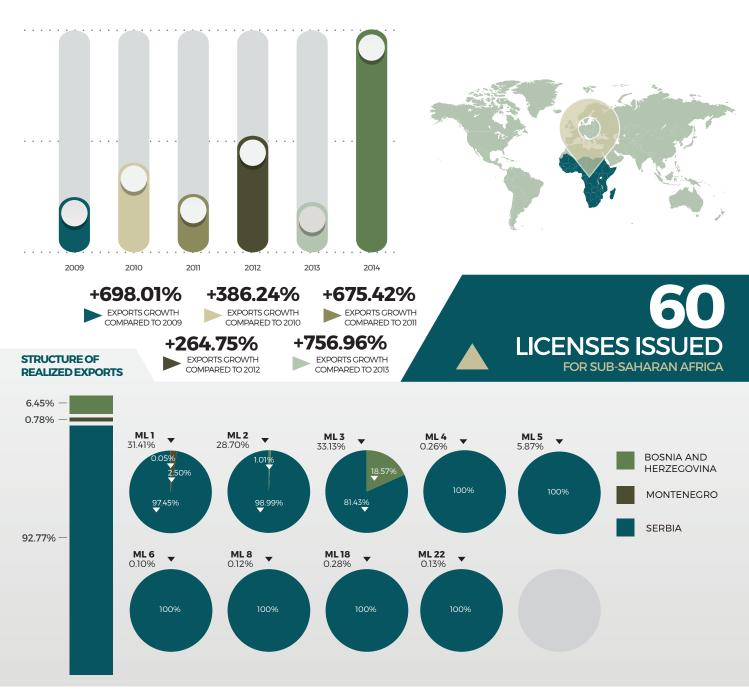
		ML 1	ML 2	ML 3	ML 4
Bosnia and					
Herzegovina	а			11	
	b			7 707 337	
	С			6 437 631	
Montenegro**	а	4		1	
	b	459 069		20	60
	С	324 562		20	60
Serbia	а	1	1	18	2
	b	19 188	80 010	13 424 443	1 398 634
	С	19 188	80 010	12 249 582	1 398 634
TOTAL PER ML					
category	а	5	1	30	2
	b	478 257	80 010	21 131 800	1 398 694
	С	343 750	80 010	18 687 233	1 398 694

		ML 8	ML 10	ML 11	ML 22	TOTAL per destination
Bosnia and Herzegovina	а					11
	b					7 707 337
	С					6 437 631
Montenegro**	а		3	1		9
	b		235 232	20		694 401
	С		101 820	20		426 482
Serbia	а	4			5	31
	b	2 407 824			3 009 203	20 339 302
	С	2 407 824			3 009 203	19 164 441
TOTAL PER ML category	а	4	3	1	5	51
	b	2 407 824	235 232	20	3 009 203	28 741 040
	С	2 407 824	101 820	20	3 009 203	26 028 554

## EXPORTS TO SUB-SAHARAN AFRICA







TRANSFERS OF CONTROLLED GOODS MAY PASS THROUGH TWO OR MORE STATES COVERED BY THIS REPORT BEFORE BEING DELIVERED TO THEIR FINAL DESTINATION, FOR THIS REASON. THERE IS LIKELY TO BE A CONSIDERABLE AMOUT OF DOUBLE COUNTING IN THIS REPORT. WITH THE SAME TRANSFER BEING REPORTED MULTIPLE TIMES BY DIFFERENT STATES, THE REPORT SHOULD NOT. THEREFORE. BE USED TO GENERATE AN ESTIMATE OF THE COMBINED VALUE OF THE REGION'S ARMS EXPORTS,

<
Ũ
<u> </u>
11.
1
~
7
-
ব
r
7
4
Т
<
S
1
$\mathbf{m}$
10
0)

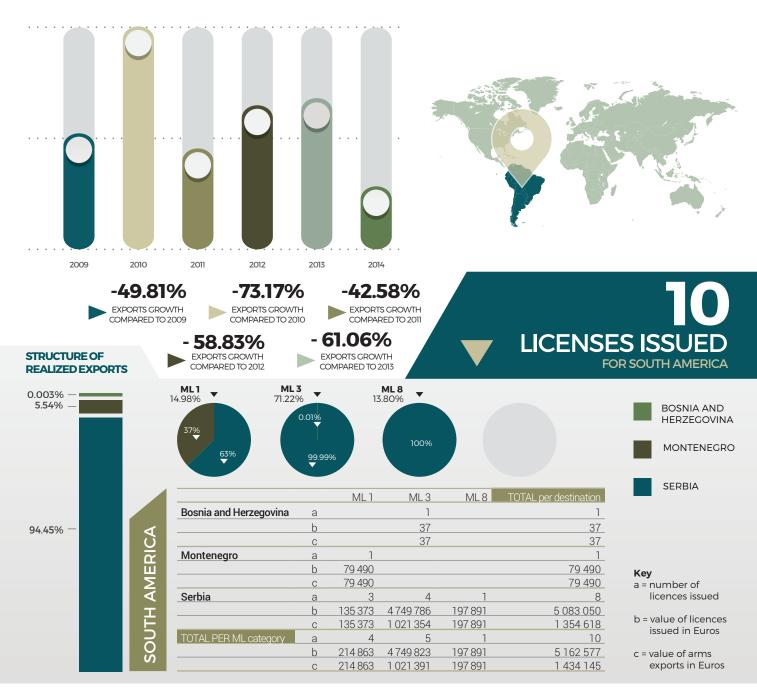
		ML 1	ML 2	ML 3	ML 4	ML 5
Bosnia and						
Herzegovina	а	1	1	5		
	b	11 769	215 571	6 764 544		
	С	11 769	215 571	4 558 019		
Montenegro	а	3		1		
	b	580 577		100 561		
	С	580 577				
Serbia*	а	15	7	19		1
	b	29 053 202	22 095 504	25 399 399	193 966	4 347 121
	С	22 680 431	21 048 701	19 989 616	193 966	4 346 371
TOTAL PER ML						
category	а	19	8	25		1
	b	29 645 548	22 311 075	32 264 504	193 966	4 347 121
	С	23 272 777	21 264 272	24 547 635	193 966	4 346 371

		ML 6	ML 8	ML 18	ML 22	TOTAL per destination
Bosnia and Herzegovina	а					7
Therzegovina						· ·
	b					6 991 884
	С					4 785 359
Montenegro	а					4
	b					681 138
	С					580 577
Serbia*	а	3		2	1	49
	b	9 304 991	89 000	209 627	7 815 265	98 508 074
	С	74 838	89 000	209 627	102 788	68 735 336
TOTAL PER ML						
category	а	3		2	1	60
	b	9 304 991	89 000	209 627	7 815 265	106 181 096
	С	74 838	89 000	209 627	102 788	74 101 272

# EXPORTS TO SOUTH AMERICA



### 27.78% OF LICENSES ISSUED WAS USED



### **3** TABLE SHOWING EXPORTS TO UNITED NATIONS-MANDATED OR OTHER INTERNATIONAL MISSIONS IN 2014

Exporting State	United Nations-Mandated or Other International Missions	Description of Goods
Republic of Serbia	United Nations Multidimensional Integrated Stabilization Mission in the Central African Republic	<ul> <li>Ammunition and fuzes;</li> <li>Armoured or protective equipment;</li> <li>Smooth-bore weapons with a calibre of less than 20 mm, other arms and automatic weapons with a calibre of 12,7 mm (calibre 0,50 inches);</li> </ul>
	United Nations Interim Force in Lebanon (UNFIL)	<ul> <li>Safety-police equipment not mentioned in the list and used by the police, eg. electroshock batons, geysirs etc.;</li> <li>Electronic equipment;</li> <li>Ammunition and fuzes;</li> <li>Smooth-bore weapons with a calibre of less than 20 mm, other arms and automatic weapons with a calibre of 12,7 mm (calibre 0,50 inches);</li> <li>Fire control and related alerting and warning equipment;</li> </ul>
	European Union's Military Training Mission in Mali (EUTM Mali)	<ul> <li>Ammunition and fuzes;</li> <li>Smooth-bore weapons with a calibre of less than 20 mm, other arms and automatic weapons with a calibre of 12,7 mm (calibre 0,50 inches);</li> </ul>
	European Union's Military Training Mission in Somalia (EUTM Somalia)	<ul> <li>Ammunition and fuzes;</li> <li>Smooth-bore weapons with a calibre of less than 20 mm, other arms and automatic weapons with a calibre of 12,7 mm (calibre 0,50 inches);</li> </ul>

### 4 INFORMATION ON NATIONAL LEGISLATION RELEVANT TO ARMS EXPORT CONTROL

State	National Legislation	EU Code of Conduct/EU Common Position	Brokering Provisions
Albania	<ul> <li>The Council of Ministers' Decision No. 604, dated 28.8.2003 "On Approval, in Principle, of the European Union Code of Conduct on Arms Exports".</li> <li>Law No. 9707, dated 5.4.2007, "On State Control of Import-Export of Military Goods and Dual-Use Goods And Technologies", as amended.</li> <li>The Council of Ministers' Decision No. 43, dated 16.01.2008, "On the Organization, Function and Status of the State Export Control Authority", as amended.</li> <li>The Council of Ministers' Decision No. 76, dated 30.12.2008, "On Designated Format, Schedules and Presentation Time of Reports".</li> <li>The Council of Ministers' Decision No. 304, dated 25.3.2009 on "The Procedures of the State Export Control Authority (AKSHE) to Carry Out the Expertise and Control".</li> <li>The Council of Ministers' Decision No. 305, dated 25.3.2009 on "Defining the Procedures of Issuing Legal Documents of Guarantee in the Field of State Control Authority (AKSHE) to Carry Out the Expertise and Control".</li> <li>The Council of Ministers' Decision No. 305, dated 25.3.2009, on "Defining the Procedures of Issuing Legal Documents of Guarantee in the Field of State Control Authority (AKSHE) to Carry Out the Expertise Goods and Technologies".</li> <li>The Council of Ministers' Decision No. 341, dated 8.4.2009, on "The Definition of Fares for Legal Documents Issued by the State Export Control Authority (AKSHE) to Subjects Involved in International Transfers of Military Goods and Dual-Use Goods and Technologies".</li> <li>Arms Trade Treaty (ATT), ratified with the Law No. 6/2014, dated 30.1.2014, "On the Ratification of the Arms Trade Treaty".</li> <li>Law No. 74/2014 "On Weapons", dated 10.7.2014</li> </ul>	The Council of Ministers' Decision No. 604, dated 28.8.2003, "On Approval, in Principle, of the European Union Code of Conduct on Arms Exports". Alignment with the Council's Common Position 2008/944/CFSP.	Law No. 9707, dated 5.4.2007, "On State Control of Import-Export of Military Goods and Dual-Use Goods And Technologies".

10.7.2014.

State	National Legislation	EU Code of Conduct/EU Common Position	Brokering Provisions
Bosnia and Herzegovina	<ul> <li>The Law on Control of Foreign Trade of Goods and Services of Strategic Importance for the Security of Bosnia and Herzegovina ("Official Gazette of BiH" No. 103/09).</li> <li>Guidelines for the Procedure of Registration of Legal Entities and Individuals for International Transfers of Goods and Services of Strategic Importance for the Security of Bosnia and Herzegovina ("Official Gazette of BiH" No. 19/10).</li> <li>Guidelines for the Requirements and Procedure for Licensing International Transfers of Goods and Services of Strategic Importance for the Security of Bosnia and Herzegovina ("Official Gazette of BiH" No. 19/10).</li> <li>Guidelines on the Manner and Procedure for Regulating Temporary Import, Temporary Export and Transit of Sporting and Hunting Weapons and Ammunition ("Official Gazette of BiH" No. 19/10).</li> <li>Guidelines on Conducting Oversight of Legal Entities and Individuals that Have Been Licensed or Registered for the Performance of International Transfers of Goods from the Control Lists ("Official Gazette of BiH" No. 28/10).</li> <li>EU Council Common Position 2008/944/CFSP of 8 December 2008, Defining Common Rules Governing Control of Exports of Military Technology and Equipment ("Official Gazette of BiH" No. 30/10).</li> <li>Common Military List ("Official Gazette of BiH" No. 30/10).</li> <li>List of Dual-Use Goods ("Official Gazette of BiH" No. 40/10).</li> <li>List of Special-Use Goods ("Official Gazette of BiH" No. 40/10).</li> </ul>	Common Position The 2009 Law has been harmonized with the: EU Council Common Position 2008/944/ CFSP dated 8 December 2008, Defining Common Rules Governing Control of Exports of Military Technology and Equipment. Common Position 2003/468/CFSP on the Control of Arms Brokering. EU Council Joint Action 2000/401/CFSP Concerning the Control of Technical Assistance Related to Certain Military End-Uses. Standards established by the UN SC Resolution 1540 on the Prevention of Proliferation of Weapons of Mass Destruction.	The 2009 Law has been harmonized with the Common Position of the Council of Europe on the Controls of Arms Brokering.

State	National Legislation	EU Code of Conduct/EU Common Position	Brokering Provisions
The former Yugoslav Republic of Macedonia	Law on Production and Trade in Arms and Military Equipment ("Official Gazette of the Republic of Macedonia" No. 54/02, 84/07, 161/09, 145/10, 119/13, 164/13 and 41/14).	The former Yugoslav Republic of Macedonia unilaterally adhered to the European Code of Conduct on Arms Exports	Law on Weapons ("Official Gazette of the Republic of Macedonia", No. 119/2013).
	Law on Weapons ("Official Gazette of the Republic of Macedonia", No. 7/05, 47/06, 42/07, 86/08, 72/10, 158/2011, 119/2013, 164/2013).	in November 2004. In June 2010, the former Yugoslav Republic of Macedonia aligned with the Council Common Position 2008/944/CFSP dated 8 December 2008.	
	Edited text of the Law on Weapons ("Official Gazette of the Republic of Macedonia", No. 142/2010).		
	Rules of Procedure on Forms of Weapons and Ammunition and of the Management of Record-Keeping of Weapons and Ammunition ("Official Gazette of the Republic of Macedonia", No. 93/2005, 94/2009, 2/2010 and 156/2010).		
	Rules of Procedure on the Transfer of Weapons and Ammunition Across State Boarders ("Official Gazette of the Republic of Macedonia", No. 51/2007).		
	Rules of Procedure on the Types of Weapons that can be Acquired with an Approval and the Importance of Certain Types of Weapons from Categories A and D ("Official Gazette of the Republic of Macedonia", No. 51/2007 and 2/2011).		
	Rules of Procedure on the Electronically Issued Forms and Approval Requirements for the Import of Weapons and Ammunition, for the Export of Weapons and Ammunition, for the Transfer of Weapons and Ammunition During Import, for the Transfer of Weapons and Ammunition During Export, for the Transfer of Weapons and Ammunition During Transit, and for the Transport of the Weapons and Ammunition During Transit. ("Official Gazette of the Republic of Macedonia", No. 94/2009 and 156/2010).		
	Law of Examination and Engraving or Marking of the Fire Weapons and Ammunitions ("Official Gazette of the Republic of Macedonia" No. 25/10).		

State	National Legislation	EU Code of Conduct/EU Common Position	Brokering Provisions
Montenegro	Law on Foreign Trade in Weapons, Military Equipment and Dual-Use Goods ("Official Journal of Montenegro", No. 80/08).	In May 2008 the Montenegrin Ministry of Interior officially informed the European Commission of its intention to observe all of the criteria of the EU Code of Conduct, in its procedures of control of weapons, military equipment and dual-use goods exports. In February 2009, the Ministry of Economic Development officially informed the European Commission that the Republic of Montenegro will observe the Council's Common Position 2008/944/CFSP. In addition, the criteria of EU Code of Conduct have been incorporated into the Law on Foreign Trade in Weapons, Military Equipment and Dual-Use Goods (Articles 18, 19 and 20).	Provisions of Article 9, items 11 and 12 and Article 8 of the Law define the term and regulate the control of brokering activities. By expanding controls so as to include brokering and brokering activities, the area of arms brokering control has been brought into conformity with the European Union Council's Common Position 2003/468/CFSP, which prescribes that a brokering license shall be required from the authorities of the country where brokering takes place, or the country where the broker is seated or resides.
State	National Legislation	EU Code of Conduct/EU Common Position	Brokering Provisions
Republic of Serbia	Law on the Export and Import of Arms and Military Equipment, entered into force in October 2014.	Fully harmonized.	Included.
	Decision on establishing National Control List of Arms and Military Equipment ("Official Gazette RoS" No. 76/14).		
	Rulebook on the Register of Persons Licensed to Conduct Export and Import of Arms and Military Equipment, Brokering Activities and Technical Assistance ("Official Gazette RoS", No. 28/15).		
	Rulebook on the Application Form for the Issuance of License, License Form and Other Forms of Documents Accompanying Export and Import of Arms and Military Equipment ("Official Gazette RoS", No. 28/15).		
	Rulebook on the Specific Security Checks. ("Official Gazette RoS", No. 28/15).		

### 5 TABLE OF REGIONAL ACTIVITIES, WHICH STATES PARTICIPATED IN DURING 2014<sup>i</sup>

Host Country & Date	Participants	State or Organization Supporting the Activity	Description of the Activity
Brussels, Belgium 25-26 March 2014	Albania, Serbia	EU/BAFA	Mid-term Assessment Event of the Outreach Activities in Dual-use and Arms Export Controls
Dubai, Untied Arab Emirates 16-18 March 2014	Albania, Montenegro, Serbia	US State Department, United Arab Emirates	14 <sup>th</sup> International Export Control Conference: "Strategic Trade Controls - From Foundations to Practice"
Jahorina, Bosnia and Herzegovina 2 April 2014	Albania, Bosnia and Herzegovina, Montenegro, Serbia, the former Yugoslav Republic of Macedonia	SEESAC	10 <sup>th</sup> Regional Information Exchange Process (RIEP) Meeting
Athens, Georgia (USA) 24 March - 4 April 2014	Albania, Montenegro	US State Department/EXBS and University of Georgia/ CITS	International Export Control Academy
Tirana, Albania 26-27 May 2014	Albania, Bosnia and Herzegovina, Montenegro, Serbia, the former Yugoslav Republic of Macedonia	EU/BAFA	Regional Workshop on Arms Export Controls for South East European Countries
Vienna, Austria 13 June 2014	Bosnia and Herzegovina, Serbia, the former Yugoslav Republic of Macedonia	Wassenaar Arrangement Secretariat	Technical briefing for non-member states: "Introducing new Wassenaar Arrangement Lists"
Budva, Montenegro 19 June 2014	Albania, Bosnia and Herzegovina, Montenegro, Serbia, the former Yugoslav Republic of Macedonia	SEESAC	11th Regional Information Exchange Process (RIEP) Meeting
Ohrid, the former Yugoslav Republic of Macedonia 10-11 July 2014	Albania, the former Yugoslav Republic of Macedonia	EU/BAFA	South East European Sub-regional Workshop on Catch-all Controls and Transit/Transshipment Issues

*i* The table only includes activities related to arms export controls in which at least two states in the region participated.

Host Country & Date	Participants	State or Organization Supporting the Activity	Description of the Activity
Belgrade, Serbia 4-6 November 2014	Albania, Bosnia and Herzegovina, Montenegro, Serbia, the former Yugoslav Republic of Macedonia	EU/BAFA	Regional Workshop on Dual-use Items and Arms Export Controls: "New Trends in Export Control"
Skopje, the former Yugoslav Republic of Macedonia 25 November 2014	Albania, Bosnia and Herzegovina, Montenegro, Serbia, the former Yugoslav Republic of Macedonia	SEESAC	12 <sup>th</sup> Regional Information Exchange Process (RIEP) Meeting
Brussels, Belgium 3-5 December 2014			Final Assessment Event of the Outreach Activities Organized in Dual-use and Arms Export Controls

### 6 TABLE SHOWING INTERNET ADDRESSES AND CONTACT DETAILS OF NATIONAL AUTHORITIES RESPONSIBLE FOR ARMS EXPORT CONTROL

State	Institution	Contact Details	Website
Albania	State Export Control Authority	Adress: Rr. "Skënderbej", Pall, 4 Kati V 1000 Tiranë Tel/Fax: +355 4 2416 096 E-mail: info_akshe@mod.gov.al	www.akshe.gov.al
Bosnia and Herzegovina	Ministry of Foreign Trade and Economic Relations	Address: Musala 9 71 000 Sarajevo Tel: +387 33 220 546 Fax: +387 33 220 091 E-mail: dragisa.mekic@mvteo.gov.ba	www.mvteo.gov.ba
	Ministry of Defence	Address: Hamdije Kreševljakovića 98 71 000 Sarajevo Tel: +387 33 286 545	www.mod.gov.ba
	Ministry of Foreign Affairs	Address: Musala 2 71 000 Sarajevo Tel: +387 33 281 100	www.mfa.gov.ba
	Ministry of Security	Address: Trg BiH 2 71 000 Sarajevo Tel: +387 33 213 623	www.msb.gov.ba
The former Yugoslav Republic of Macedonia	Ministry of Economy	Address: ул. Јуриј Гагарин, бр. 15 1000 Скопје	www.economy.gov.mk
	Ministry of Foreign Affairs	Address: ул. Филип II Македонски бр.7 1000 Скопје E-mail: svetlana.geleva@mfa.gov.mk	www.mfa.gov.mk
	Ministry of Interior	Address: ул. Димче Мирчев бр.9 1000 Скопје E-mail: dusko_ivanov@moi.gov.mk	www.moi.gov.mk
	Ministry of Defence	Address: ул. Орце Николов бр. 116 1000 Скопје	www.morm.gov.mk
	Ministry of Finance, Customs Administration	Address: ул. Лазар Личеноски бр. 13 1000 Скопје	www.carina.mk

State	Institution	Contact Details	Website
Montenegro	Ministry of Economy	Address: Rimski trg 45 81 000 Podgorica Tel: +382 20 482 294 Fax: +382 20 234 576	www.mek.gov.me
	Ministry of Defence	Address: Jovana Tomaševića br. 29 81 000 Podgorica Tel: + 382 20 483 297 Fax: +382 20 483 261	www.gov.me/odbrana/
	Ministry of Interior Affairs	Address: Bulevar Svetog Petra Cetinjskog br. 22 81 000 Podgorica Tel: + 382 20 481 801 Fax: +382 20 227 325	www.mup.gov.me
	Ministry of Foreign Affairs and European Integration	Address: Stanka Dragojevića 2 81 000 Podgorica Tel: + 382 20 244 413 Fax: +382 20 225 702	www.mip.gov.me
Republic of Serbia <sup>ii</sup>	Ministry of Trade, Tourism and Telecommunications	Address: Nemanjina 26 11 000 Belgrade Tel: +381 11 2642 115	www.mtt.gov.rs

*ii* In the process of deciding on the request, the competent ministry obtains an approval from the Ministry of Foreign Affairs, the Ministry of Defence, the Ministry of Interior and the Security Information Agency.

CIP - Каталогизација у публикацији -Народна библиотека Србије, Београд

339.564:623.44(100)"2014"(083.41)

REGIONAL Report on Arms Exports in 2014 / [editors Iva Savić]. -Beograd : SEESAC, 2017 (Beograd : Cicero). - 71 str. : tabele, graf. prikazi ; 30 cm

Tiraž 200.

ISBN 978-86-7728-250-9 1. Savić, Iva [уредник] а) Оружје - Извоз - 2014 - Статистика COBISS.SR-ID 239453196 www.seesac.org