







REGIONAL REPORT ON ARMS EXPORTS IN 2019



REGIONAL REPORT ON ARMS EXPORTS IN 2019

The South Eastern and Eastern Europe Clearinghouse for the Control of Small Arms and Light Weapons (SEESAC) has a mandate from the United Nations Development Programme (UNDP) and the Regional Cooperation Council (RCC) to support all national and international stakeholders by strengthening national and regional capacity to control and reduce the proliferation and misuse of small arms and light weapons, and thus contribute to enhanced stability, security and development in South Eastern and Eastern Europe.

For further information contact:

Head of SEESAC Bulevar Zorana Đinđića 64 11000 Belgrade Serbia Tel: +381 11 415 5300 Fax: +381 11 415 5499 www.seesac.org

Regional Report on Arms Exports in 2019

Acknowledgements

We would like to express our gratitude to the national authorities responsible for arms exports control in Albania, Bosnia and Herzegovina, Montenegro, North Macedonia and Serbia, who have made this report possible. The publication of the Regional Report on Arms Exports in 2019 was facilitated by the contribution of the European Union, through the EU Council Decision (CFSP) 2019/2111 in Support of SEESAC Disarmament and Arms Control Activities in South-East Europe reducing the threat of illicit small arms and light weapons and their ammunition adopted within the framework of the EU Strategy to Combat Illicit Accumulation and Trafficking of SALW and their Ammunition.

© SEESAC 2021 - All rights reserved ISBN: 978-86-7728-312-4

Editor: Nenad Bošković, SEESAC Programme Associate

This publication has been produced with the financial assistance of the European Union. The views expressed herein can in no way be taken to reflect the official opinion of the European Union, the United Nations Development Programme, or the Regional Cooperation Council. The designations employed and the presentation of material in this publication do not imply the expression of any opinion whatsoever on the part of the European Union, the United Nations Development Programme, or the Regional Cooperation Council, concerning the legal status of any country, territory or area or of its authorities or armed groups, or concerning the delimitation of its frontiers or boundaries.

INTRODUCTION



The decision to produce the regional annual report on arms exports for South East Europe was made in July 2009 in Montenegro, at the "Conference on a Regional Report on Arms Exports" facilitated by SEESAC. On this occasion, representatives of Albania, Bosnia and Herzegovina, Montenegro, North Macedonia and Serbia agreed on a methodology and committed to publish their arms exports data in a joint publication. Following, the first report was published in December 2009. In 2012, Croatia began contributing its data as well, making the *Annual Report on Arms Exports in 2010* first six-state effort.

The participating states had, at that time, already been producing national reports that contained detailed information on their respective arms exports. Since 2007, with the support of SEESAC, thirty-nine (39) of these reports have been translated into English language and printed. The national reports should remain the primary source of information on each country's arms exports.

The production of a regional annual report on arms exports is intended to help to consolidate the gains in transparency that have already been made in the region, while also demonstrating an ability and willingness to uphold the commitments associated with the Council Common Position 2008/944/CFSP, defining common rules governing control of exports of military technology and equipment. By contributing to confidence building, through regional cooperation, the Report perfectly aligns with the core purpose of the Arms Trade Treaty (ATT), which all five states are a party to. The report is a practical example of successful cooperation within the framework of the Regional Co-operation Council (RCC).

The Regional Report on Arms Exports is an important contribution to the implementation of the Regional Roadmap for a sustainable solution to the illegal possession, misuse and trafficking of small arms and light weapons (SALW)/ firearms and their ammunition in the Western Balkans, in particular of its Goal 3 - By 2024, significantly reduce illicit flows of firearms, ammunition and explosives (FAE) into, within and beyond the Western Balkans. The publication of the report contributes to transparency of arms and ammunition exports by the region, supporting so strengthened control mechanisms.

The present report contains detailed information on conventional arms exports of Albania, Bosnia and Herzegovina, Montenegro, North Macedonia and Serbia during 2019. A single, unified method for data collection and reporting has been used by all five participating countries and it includes the number and value of all arms export licenses issued in 2019, as well as the value of all exports which were realized based on those licenses, regardless of whether the utilization took place in 2019 or 2020.

Furthermore, the report contains data on transfers to United Nations-mandated or other international missions, key national legislation governing arms transfers, details of regional activities in which at least two states in the region have participated, and contact information for different ministries tasked with controlling transfers of conventional weapons.

While Croatia partook in the compilation of four Regional Reports on Arms Exports covering years 2010 through 2013, following its accession to the European Union on 1 July 2013, Croatia began contributing its data to the EU's Annual Report on Arms Exports instead. Furthermore, starting with the report covering year 2014, Croatia is listed under the European Union countries.

The publication of the Regional Report on Arms Exports in 2019 was made possible by the contribution of the European Union, through the EU Council Decision (CFSP) 2019/2111 in Support of SEESAC Disarmament and Arms Control Activities in South-East Europe reducing the threat of illicit small arms and light weapons and their ammunition adopted within the framework of the EU Strategy to Combat Illicit Accumulation and Trafficking of SALW and their Ammunition.

CONTENTS



ANNEXES

I. BRIEF DESCRIPTION OF EU COMMON MILITARY LIST CATEGORIES	9
II. TABLES SETTING OUT EXPORTS WORLDWIDE, PER DESTINATION AND PER REGION	10
Exports Worldwide	11
Exports Per Destination	12
Exports Per Region	35
Central America and the Caribbean (Antigua and Barbuda, Bahamas, Barbados, Belize, Costa Rica, Cuba, Dominica, Dominican Republic, El Salvador, Grenada, Guatemala, Haiti, Honduras, Jamaica, Mexico, Nicaragua, Panama, Saint Kitts and Nevis, Saint Lucia, Saint Vincent and Grenadines, Trinidad and Tobago)	36
Central Asia (Kazakhstan, Kyrgyzstan, Tajikistan, Turkmenistan, Uzbekistan)	37
European Union (Austria, Belgium, Bulgaria, Croatia, Cyprus, Czech Republic, Denmark, Denmark (Greenland), Denmark (Faeroes), Estonia, Finland, France, France (French Polynesia), France (Mayotte), France (New Caledonia), Germany, Greece, Hungary, Ireland, Italy, Latvia, Lithuania, Luxembourg, Malta, Netherlands, Netherlands (Aruba), Netherlands (Netherlands Antilles), Poland, Portugal, Romania, Slovakia, Slovenia, Spain, Sweden, United Kingdom, United Kingdom (Bermuda), United Kingdom (Cayman Islands), United Kingdom (Channel Islands), United Kingdom (Gibraltar), United Kingdom (St Helena), United Kingdom (Turcs and Caicos Islands))	38
Middle East (Bahrain, Egypt, Iran, Iraq, Israel, Jordan, Kuwait, Lebanon, Oman, Palestinian controlled territories, Qatar, Saudi Arabia, Syria, United Arab Emirates, Yemen)	40
North Africa (Algeria, Libya, Morocco, Tunisia)	42
North America (Canada, United States)	44

North East Asia (China (Mainland), China (Hong Kong), China (Macao), Korea (Democratic People's Republic of), Korea (Republic of), Japan, Mongolia, Taiwan)	46
Oceania (Australia, Fiji, Kiribati, Marshall Islands, Micronesia (Fed. States of), Nauru, New Zealand, Palau, Papua New Guinea, Samoa, Solomon Islands, Tonga, Tuvalu, Vanuatu)	47
Other European Destinations (Albania, Andorra, Armenia, Azerbaijan, Belarus, Bosnia and Herzegovina, Georgia, Holy See, Iceland, Liechtenstein, Kosovo*, Republic of Moldova, Monaco, Montenegro, North Macedonia, Norway, Russian Federation, Serbia, St Marino, Switzerland, Turkey, Ukraine)	48
South America (Argentina, Bolivia, Brazil, Chile, Colombia, Ecuador, Guyana, Paraguay, Peru, Suriname, Uruguay, Venezuela)	50
South Asia (Afghanistan, Bangladesh, Bhutan, India, Maldives, Nepal, Pakistan, Sri Lanka)	52
South East Asia (Brunei, Cambodia, Indonesia, Laos, Malaysia, Myanmar, Philippines, Singapore, Thailand, Timor Leste, Vietnam)	54
Sub-Saharan Africa (Angola, Benin, Botswana, Burkina Faso, Burundi, Cameroon, Cape Verde, Central African Republic, Chad, Comoros, Congo (Republic of), Congo (Democratic Republic of), Djibouti, Equatorial Guinea, Eritrea, Ethiopia, Gabon, Gambia, Ghana, Guinea, Guinea-Bissau, Ivory Coast, Kenya, Lesotho, Liberia, Madagascar, Malawi, Mali, Mauritania, Mauritius, Mozambique, Namibia, Niger, Nigeria, Rwanda, Sao Tome and Principe, Senegal, Seychelles, Sierra Leone, Somalia, South Africa, Sudan, South Sudan, Swaziland, Tanzania, Togo, Uganda, Zambia, Zimbabwe)	56
III. TABLE SHOWING EXPORTS TO UNITED NATIONS-MANDATED OR OTHER INTERNATIONAL MISSIONS IN 2019	58
IV. INFORMATION ON NATIONAL LEGISLATION RELEVANT TO ARMS EXPORT CONTROL	59
V. TABLE OF REGIONAL ACTIVITIES, WHICH STATES PARTICIPATED IN DURING 2019	64
VI. TABLE SHOWING INTERNET ADDRESSES AND CONTACT DETAILS OF NATIONAL AUTHORITIES RESPONSIBLE FOR ARMS EXPORT CONTROL	65
 For the United Nations Development Programme, references to Kosovo shall be understood to be in the context of Security Council resolution 1244 (1999). For the European Union, this designation is without prejudice to positions on status, and is in line 	

with UNSCR 1244/1999 and the ICJ Opinion on the Kosovo declaration of independence.

ANNEXES



The information on Conventional Arms Exports by Albania, Bosnia and Herzegovina, Montenegro, North Macedonia and Serbia based on the licenses issued in the period from 1 January to 31 December 2019. The attached tables contain the following information:

- I. BRIEF DESCRIPTION OF EU COMMON MILITARY LIST CATEGORIES
- II. TABLES SETTING OUT EXPORTS WORLDWIDE, PER DESTINATION AND PER REGION
 Figures are broken down by state, and where possible by EU Common Military List category, where

 (a) = number of licenses issued,
 (b) = value of licenses issued in Euros and
 (c) = the value of arms exports in Euros ^{(1) (2) (3) (4)}
- III. TABLE SHOWING EXPORTS TO UNITED NATIONS-MANDATED OR OTHER INTERNATIONAL MISSIONS IN 2019
- IV. INFORMATION ON NATIONAL LEGISLATION RELEVANT TO ARMS EXPORT CONTROL
- V. TABLE OF REGIONAL ACTIVITIES WHICH STATES PARTICIPATED IN DURING 2019
- VI. TABLE SHOWING INTERNET ADDRESSES AND CONTACT DETAILS OF NATIONAL AUTHORITIES RESPONSIBLE FOR ARMS EXPORT CONTROL

⁴ Concerning Montenegro:

¹ In many cases, transfers of controlled goods may pass through two or more states covered by this report before being delivered to their final destination. For this reason, there is likely to be a considerable amount of 'double counting' in this report, with the same transfer being reported multiple times by different states. The report should not, therefore, be used to generate an estimate of the combined value of the region's arms exports.

² To make the table more readable, nil values are omitted, and empty rows deleted.

³ Concerning the Republic of Serbia:

The Annual Report of the Republic of Serbia includes, inter alia, data on arms exports broken down by export destination – i.e. the country of the buyer, together with the data on the end-user country - while agreed method in the Regional Report is to have data broken down only by end-user country. For this reason, data from the annual report of the Republic of Serbia may be different from the data published in the Regional Report on Arms Exports.

The Republic of Serbia's national regulations allow for situations where a number of different products, which may cover a range of different control categories, are attached to one license. Such transfers have been marked with a single asterisk (*).

Montenegro's national regulations allow for situation where a number of different products, which may cover a range of different control categories, are attached to one license. Such transfers have been marked with two asterisks (**).

BRIEF DESCRIPTION OF EU COMMON MILITARY LIST CATEGORIES FOR 2019⁽⁵⁾



As adopted by the Council on 18 February 2019 (CFSP 2019/C 098/01)

- ML1 Smooth-bore weapons with a calibre of less than 20 mm, other arms and automatic weapons with a calibre of 12.7 mm (calibre 0.50 inches) or less and accessories and specially designed components therefor
- ML2 Smooth-bore weapons with a calibre of 20 mm or more, other weapons or armament with a calibre greater than 12.7 mm (calibre 0.50 inches), projectors and accessories, and specially designed components therefor
- ML3 Ammunition and fuze setting devices, and specially designed components therefor
- ML4 Bombs, torpedoes, rockets, missiles, other explosive devices and charges and related equipment and accessories, and specially designed components therefor
- ML5 Fire control, and related alerting and warning equipment, and related systems, test and alignment and countermeasure equipment, specially designed for military use, and specially designed components and accessories therefor
- ML6 Ground vehicles and components
- ML7 Chemical agents, "biological agents", "riot control agents", radioactive materials, related equipment, components and materials
- ML8 'Energetic materials', and related substances
- ML9 Vessels of war (surface or underwater), special naval equipment, accessories, components and other surface vessels
- ML10 'Aircraft', 'lighter-than-air vehicles', 'Unmanned Aerial Vehicles' ('UAVs'), aero-engines and 'aircraft' equipment, related equipment and components, specially designed or modified for military use
- ML11 Electronic equipment, 'spacecraft' and components, not specified elsewhere on the EU Common Military List
- ML12 High velocity kinetic energy weapon systems and related equipment, and specially designed components therefor
- ML13 Armoured or protective equipment, constructions and components
- ML14 'Specialised equipment for military training' or for simulating military scenarios, simulators specially designed for training in the use of any firearm or weapon specified by ML1 or ML2, and specially designed components and accessories therefor
- ML15 Imaging or countermeasure equipment, specially designed for military use, and specially designed components and accessories therefor
- ML16 Forgings, castings and other unfinished products, specially designed for items specified by ML1 to ML4, ML6, ML9, ML10, ML12 or ML19
- ML17 Miscellaneous equipment, materials and 'libraries', and specially designed components therefor
- ML18 'Production' equipment and components
- ML19 Directed Energy Weapon (DEW) systems, related or countermeasure equipment and test models, and specially designed components therefor
- ML20 Cryogenic and 'superconductive' equipment, and specially designed components and accessories therefor
- ML21 'Software'
- ML22 'Technology'

⁵ Full description of the military list categories as adopted by the Council on 18 February 2019 (CFSP 2019/C 95/01) can be found on https://www.seesac.org/f/docs/SALW-Resources/2019-EU-Common-Military-List-ENG.pdf

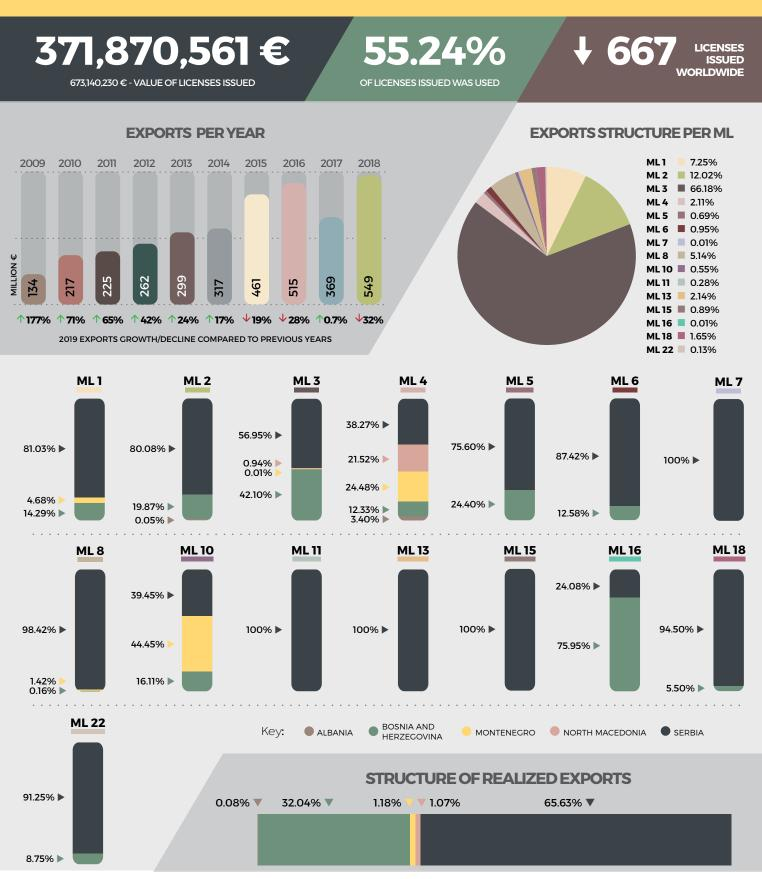
2 TABLES SETTING OUT EXPORTS WORLDWIDE, PER DESTINATION AND PER REGION

ARMS EXPORTS WORLDWIDE IN 2019

		ML 1	ML 2	ML 3	ML 4	ML 5	ML 6	ML 7	ML 8	ML 10
Albania	а		1		1					
	b		82 697		267 868					
	С		22 964		267 868					
Bosnia and Herzegovina	а	32	19	157	1	7	4		2	1
	b	40 209 318	16 734 164	195 232 963	2 415 000	874 596	442 614		31 364	330 000
	С	3 851 713	8 882 526	103 621 669	971 250	629 196	442 614		31 336	330 000
Montenegro	а	10	1	4	12				5	19
	b	4 701 252	222 000	358 667	2 745 606				291 385	943 360
	С	1 261 998		10 000	1 927 240				272 585	910 705
North Macedonia	а			15	5					
	b			2 307 375	1 694 159					
	С			2 307 375	1 694 159					
Serbia	а	95	14	141	21	8	3	2	53	4
	b	28 405 703	38 919 784	239 303 754	25 014 884	2 447 887	4 843 218	46 650	29 167 571	1 893 612
	С	21 848 359	35 796 421	140 167 031	3 012 768	1 949 872	3 074 646	46 650	18 933 826	807 861
TOTAL PER ML category	а	137	35	317	40	15	7	2	60	24
	b	73 316 273	55 958 645	437 202 759	32 137 517	3 322 483	5 285 832	46 650	29 490 320	3 166 972
	С	26 962 070	44 701 911	246 106 075	7 873 285	2 579 068	3 517 260	46 650	19 237 747	2 048 566

		ML 11	ML 13	ML 15	ML 16	ML 17	ML 18	ML 22	TOTAL per destination
Albania	а								2
	b								350 565
	С								290 832
Bosnia and Herzegovina	а						4		227
	b				1 200		706 540	39 450	257 017 209
	С				1 200		336 075	39 450	119 137 029
Montenegro**	а								51
	b								9 262 270
	С								4 382 528
North Macedonia	а								20
	b								4 001 534
	С								4 001 534
Serbia*	а	1	8	5	1	1	6	4	367
	b	4 179 517	12 926 522	3 254 290	400	436 810	10 559 919	1 108 129	402 508 652
	С	1 046 593	7 935 266	3 254 290	380		5 773 500	411 176	244 058 638
TOTAL PER ML category	а	1	8	5	1	1	10	4	667
	b	4 179 517	12 926 522	3 254 290	1 600	436 810	11 266 459	1 147 579	673 140 230
	С	1 046 593	7 935 266	3 254 290	1 580		6 109 575	450 626	371 870 561

EXPORTS WORLDWIDE



TRANSFERS OF CONTROLLED GOODS MAY PASS THROUGH TWO OR MORE STATES COVERED BY THIS REPORT BEFORE BEING DELIVERED TO THEIR FINAL DESTINATION. FOR THIS REASON, THERE IS LIKELY TO BE A CONSIDERABLE AMOUT OF DOUBLE COUNTING IN THIS REPORT, WITH THE SAME TRANSFER BEING REPORTED MULTIPLE TIMES BY DIFFERENT STATES. 11 THE REPORT SHOULD NOT, THEREFORE, BE USED TO GENERATE AN ESTIMATE OF THE COMBINED VALUE OF THE REGION'S ARMS EXPORTS.

ARMS EXPORTS PER DESTINATION IN 2019

		ML 1	ML 2	ML 3	TOTAL per destination
Bosnia and					
Herzegovina	а		2		2
	b		13 229 677		13 229 677
	С		6 550 219		6 550 219
Serbia	а	1		3	4
	b	166 627		3 679 989	3 846 617
	С	166 627		3 679 989	3 846 617
TOTAL PER ML					
category	а	1	2	3	6
	b	166 627	13 229 677	3 679 989	17 076 294
	С	166 627	6 550 219	3 679 989	10 396 836

		ML 3	TOTAL per destination
Bosnia and Herzegovina	а	2	2
	b	182 000	182 000
	С	104 000	104 000
TOTAL PER ML category	а	2	2
	b	182 000	182 000
	С	104 000	104 000

		ML 1	ML 3	ML 4	ML 10	ML 13	ML 18
Bosnia and Herzegovina	а		1				
	b		1 676 846	· · ·			
	С		1 676 846				
Serbia*	а	2			1	2	3
	b	1 900 750	603 071	296 324	137 861	12 706 651	10 516 769
	С	1 703 553	603 071	296 324	137 861	7 715 394	5 730 350
TOTAL PER ML category	а	2	1		1	2	3
	b	1 900 750	2 279 917	296 324	137 861	12 706 651	10 516 769
	С	1 703 553	2 279 917	296 324	137 861	7 715 394	5 730 350

		ML 22	TOTAL per destination
Bosnia and			1
Herzegovina	а		
	b		1 676 846
	С		1 676 846
Serbia*	а	1	10
	b	485 822	26 647 248
	С		16 186 553
TOTAL PER ML			
category	а	1	11
	b	485 822	28 324 094
	С		17 863 399

ALGERIA

ALBANIA

AFGHANISTAN

		ML 1	ML 3	ML 4	ML 10	ML 13	ML
Bosnia and Herzegovina	а		1				
	b		1 676 846				
	С		1 676 846				
Serbia*	а	2			1	2	
	b	1 900 750	603 071	296 324	137 861	12 706 651	10 516 7
	С	1 703 553	603 071	296 324	137 861	7 715 394	5 730 3
TOTAL PER ML category	а	2	1		1	2	
	b	1 900 750	2 279 917	296 324	137 861	12 706 651	10 516 7
	С	1 703 553	2 279 917	296 324	137 861	7 715 394	5 730 3

ARMENIA

		ML 1	ML 2	ML 3	TOTAL per destination
Serbia*	а	4		6	10
	b	2 892 502	705 020	17 108 818	20 706 340
	С	2 824 398	705 020	10 865 454	14 394 873
TOTAL PER ML category	а	4		6	10
	b	2 892 502	705 020	17 108 818	20 706 340
	С	2 824 398	705 020	10 865 454	14 394 873

		ML 1	ML 3	TOTAL per destination
Serbia	а	2	1	3
	b	47 869	727 983	775 852
	С	47 869	727 233	775 102
TOTAL PER ML				
category	а	2	1	3
	b	47 869	727 983	775 852
	С	47 869	727 233	775 102

		ML 1	ML 3	ML 5	ML 8	TOTAL per destination
Bosnia and Herzegovina	а	6		1		7
	b	5 070 180		3 263		5 073 443
	С	658 666		3 263		661 929
Montenegro	а	2				2
	b	15 160				15 160
	С	11 290				11 290
Serbia	а	4	2		3	9
	b	609 413	742 675		55 000	1 407 088
	С	119 000	278 875		55 000	452 875
TOTAL PER ML category	а	12	2	1	3	18
	b	5 694 753	742 675	3 263	55 000	6 495 691
	С	788 956	278 875	3 263	55 000	1 126 094

AUSTRIA

AZERBAIJAN

		ML 1	ML 3	ML 8	TOTAL per destination
Serbia	а	1	4	1	6
	b	2 133 330	1 791 739	886 461	4 811 531
	С	2 133 330	1 786 302	228 141	4 147 772
TOTAL PER ML category	а	1	4	1	6
	b	2 133 330	1 791 739	886 461	4 811 531
	С	2 133 330	1 786 302	228 141	4 147 772

			ML 13	TOTAL per destination
	Serbia	а	1	1
_		b	4 2 5 0	4 250
\leq		С	4 250	4 250
BAHRAIN	TOTAL PER ML category	а	1	1
Ā		b	4 250	4 250
ш		С	4 250	4 250

North Macedonia

Serbia

category

		ML 2	ML 10	TOTAL per destination
Montenegro	а		1	1
	b		247 584	247 584
	С		247 584	247 584
Serbia	а	1		1
	b	6 635 395		6 635 395
	С	6 635 395		6 635 395
TOTAL PER ML category	а	1	1	2
	b	6 635 395	247 584	6 882 979
	С	6 635 395	247 584	6 882 979

ML 3

37 500

37 500

6 887

6 887

44 387

44 387

1

1

2

а

b

С

а

b

С

a b

С

BELARUS

		ML 1	ML 3	ML 8	TOTAL per destination
Bosnia and					
Herzegovina	а		4		4
	b		5 231		5 231
	С		5 231		5 231
Serbia	а	1	1	3	5
	b	25 600	1 136 100	681 036	1 842 736
	С	25 600	305 475	668 876	999 951
TOTAL PER ML					
category	а	1	5	3	9
	b	25 600	1 141 331	681 036	1 847 967
	С	25 600	310 706	668 876	1 005 182

TOTAL per destination

1

37 500

37 500

6 887

6 887

44 387

44 387

2

1

		ML 1	ML 2	ML 3	ML 4	ML 6	ML 8	ML 18
Montenegro	а	1			1			
	b	242			5 400			
	С	242			5 400			
Serbia	а	4	1	8	1	1	7	1
	b	157 180	52 576	399 120	23 750	17 990	6 438 010	18 800
	С	156 830	52 576	294 120	23 750	17 990	4 946 150	18 800
TOTAL PER ML category	а	5	1	8	2	1	7	1
	b	157 422	52 576	399 120	29 150	17 990	6 438 010	18 800
	С	157 072	52 576	294 120	29 150	17 990	4 946 150	18 800

		ML 22	TOTAL per destination
Montenegro	а		2
	b		5 642
	С		5 642
Serbia	а	1	24
	b	166 508	7 273 934
	С	141 676	5 651 892
TOTAL PER ML category	а	1	26
	b	166 508	7 279 576
	С	141 676	5 657 534

$\overline{\mathbf{A}}$
ĝ
m

		ML 1	ML 3	TOTAL per destination
Serbia	а	1	1	2
	b	31 289	44 250	75 539
	С	31 289	44 250	75 539
TOTAL PER ML category	а	1	1	2
	b	31 289	44 250	75 539
	С	31 289	44 250	75 539

		ML 1	ML 2	ML 3	ML 4	ML 8	ML 10	TOTAL per destination
Albania	а		1		1			2
	b		82 697		267 868			350 565
	С		22 964		267 868			290 832
Bosnia and Herzegovina	а	1		6				7
	b	5 102		17 136 654				17 141 756
	С			435 912				435 912
Montenegro	а						3	3
	b						267 578	267 578
	С						267 578	267 578
North Macedonia	а				4			4
	b				1 564 159			1 564 159
	С				1 564 159			1 564 159
Serbia*	а	4	1	3	4	14		26
	b	192 250	1 702	346 462	21 716 640	11 032 350		33 289 404
	С	192 250		346 462	93 500	5 625 925		6 258 136
TOTAL PER ML category	а	5	2	9	9	14	3	42
	b	197 352	84 399	17 483 116	23 548 667	11 032 350	267 578	52 613 462
	С	192 250	22 964	782 374	1 925 527	5 625 925	267 578	8 816 617

BULGARIA

			ML 1	ML 2	ML 3	ML 4	TOTAL per destination
	Serbia*	а	3				3
1		b	5 695 600	479 105	1 449 250	27 750	7 651 705
Ž		С	5 695 600	479 105	1 449 250	27 750	7 651 705
URKINA ASO	TOTAL PER ML category	а	3				3
B B B		b	5 695 600	479 105	1 449 250	27 750	7 651 705
圆环		С	5 695 600	479 105	1 449 250	27 750	7 651 705

		ML 1	ML 3	ML 4	ML 10	TOTAL per destination
North Macedonia	а			1		1
	b			130 000		130 000
	С			130 000		130 000
Serbia	а	2	2		1	5
	b	260 300	2 846 000		969 759	4 076 059
	С	260 300	2 846 000			3 106 300
TOTAL PER ML category	а	2	2	1	1	6
	b	260 300	2 846 000	130 000	969 759	4 206 059
	С	260 300	2 846 000	130 000		3 236 300

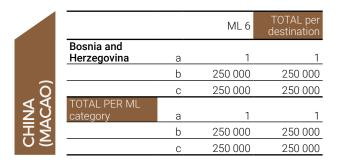
			ML 5	ML 8	TOTAL per destination
Montenegro	а	1			1
	b	300			300
	С	300			300
Serbia	а	2	1	1	4
	b	9 588	3 750	1 130 000	1 143 338
	С	9 588		1 130 000	1 139 588
TOTAL PER ML					
category	а	3	1	1	5
	b	9 888	3 750	1 130 000	1 143 638
	С	9 888		1 130 000	1 139 888

		ML 1	TOTAL per destination
Bosnia and Herzegovina	а	1	1
	b	23 025	23 025
	С		
TOTAL PER ML category	а	1	1
	b	23 025	23 025
	С		

			ML 3	TOTAL per destination
	Serbia	а	1	1
		b	529 568	529 568
		С	529 568	529 568
HILE	TOTAL PER ML category	а	1	1
Ţ		b	529 568	529 568
0		С	529 568	529 568

CANADA

CHAD



TOTAL per destination ML 3 ML 1 Montenegro а 1 1 b 1 391 200 1 391 200 С Serbia а 1 1 b 263 027 263 027 С а 1 1 2 b 1 391 200 263 027 1 654 227 С

TOTAL per

		ML 10	destination
Serbia	а	1	1
	b	670 000	670 000
	С	670 000	670 000
TOTAL PER ML category	а	1	1
	b	670 000	670 000
	С	670 000	670 000

CROATIA

		ML 1	ML 3	ML 4	ML 5	ML7	ML 10	TOTAL per destination
Bosnia and Herzegovina	а		4		1			5
	b		714 954		6 635			721 589
	С		714 954		6 635			721 589
Montenegro	а			1			1	2
	b			292 780			44 760	337 540
	С			123 580			44 760	168 340
Serbia	а	7	1	2		1		11
	b	70 343	3 500	11 240		17 250		102 333
	С	26 880	3 500	10 590		17 250		58 220
TOTAL PER ML category	а	7	5	3	1	1	1	18
	b	70 343	718 454	304 020	6 635	17 250	44 760	1 161 462
	С	26 880	718 454	134 170	6 635	17 250	44 760	948 149

		ML 2	ML 3	ML 6	ML 10	ML 11	TOTAL per destination
Montenegro	а				1		1
	b				4 324		4 324
	С				4 324		4 324
Serbia*	а		1				1
	b	1 764 960	6 411 061	1 224 000		240 000	9 640 021
	С	1 764 960	5 928 708	1 224 000			8 917 668
TOTAL PER ML category	а		1		1		2
	b	1 764 960	6 411 061	1 224 000	4 324	240 000	9 644 345
	С	1 764 960	5 928 708	1 224 000	4 324		8 921 992

		ML 1	ML 2	ML 3	ML 6	ML 8	TOTAL per destination
Bosnia and							
Herzegovina	а		2	4			6
	b		1 275 296	888 433			2 163 729
	С		1 270 085	750 847			2 020 932
Montenegro	а			1			1
	b			10 000			10 000
	С			10 000			10 000
Serbia	а	3	1	1	1	1	7
	b	68 522	1 680 000	293 950	120 972	168 050	2 331 494
	С	68 522	1 680 000		120 972	168 050	2 037 544
TOTAL PER ML							
category	а	3	3	6	11	1	14
	b	68 522	2 955 296	1 192 383	120 972	168 050	4 505 223
	С	68 522	2 950 085	760 847	120 972	168 050	4 068 476

ž
₹
≥
6

CZECH REPUBLIC

		ML 3	TOTAL per destination
Bosnia and		1	1
Herzegovina	а		I
	b	833 340	833 340
	С	637 500	637 500
TOTAL PER ML			
category	а	1	1
	b	833 340	833 340
	С	637 500	637 500

		ML 1	ML 3	ML 11	ML 15	ML 17	ML 18	TOTAL per destination
Bosnia and								
Herzegovina	а	1	13				1	15
	b	65	45 049 816				571 029	45 620 910
	С		39 725 809				200 564	39 926 373
Serbia	а	1	4	1	2	1		9
	b	127	11 399 478	3 939 517	97 799	436 810		15 873 731
	С	102	5 170 188	1 046 593	97 799			6 314 682
TOTAL PER ML								
category	а	2	17	1	2	1	1	24
	b	192	56 449 294	3 939 517	97 799	436 810	571 029	61 494 641
	С	102	44 895 997	1 046 593	97 799		200 564	46 241 055

CYPRUS

ECYPT

		ML 3	TOTAL per destination
Serbia	а	1	1
	b	1 341 906	1 341 906
	С	1 341 906	1 341 906
TOTAL PER ML category	а	1	1
	b	1 341 906	1 341 906
	С	1 341 906	1 341 906

TOTAL per destination ML 1 Bosnia and FRANCE (NEW CALEDONIA) 1 1 Herzegovina а b 10 970 10 970 10 970 10 970 С TOTAL PER ML а 1 1 10 970 10 970 b С 10 970 10 970

ML 5 ML 1 ML 2 ML 3 ML 4 Bosnia and 2 2 Herzegovina а 129 000 129 000 b С 128 226 128 226 Serbia 1 1 3 7 1 а 1 1 999 10 500 243 750 123 364 3 901 238 b 3 521 625 FRANCE 937 349 10 500 803 710 4 875 118 264 С TOTAL PER ML 1 3 3 9 а 1 1 b 1 999 10 500 3 650 625 243 750 123 364 4 030 238 1 065 575 10 500 931 936 4 875 118 264 С

4
ັບ
ğ
0
Щ С
Щ

		ML 10	TOTAL per destination
Montenegro	а	1	1
	b	38 784	38 784
	С	38 784	38 784
TOTAL PER ML category	а	1	1
	b	38 784	38 784
	С	38 784	38 784

GERMANY

		ML 1	ML 3	TOTAL per destination
Serbia	а	3	3	6
	b	87 967	33 747 650	33 835 617
	С	5 500	4 974 501	4 980 001
TOTAL PER ML				
category	а	3	3	6
	b	87 967	33 747 650	33 835 617
	С	5 500	4 974 501	4 980 001

		ML 3	TOTAL per destination
Bosnia and Herzegovina	а	1	1
	b	175 000	175 000
	С	175 000	175 000
TOTAL PER ML category	а	1	1
	b	175 000	175 000
	С	175 000	175 000

а

b

С

а

b

С

а

b

С

ML 3

1

1

57 105

57 105

57 105

57 105

GHANA

Montenegro

Serbia

category

GREECE

		ML 1	TOTAL per destination
Serbia	а	1	1
	b	40 130	40 130
	С		
TOTAL PER ML category	а	1	1
	b	40 130	40 130
	С		

		ML 1	ML 3	ML 8	ML 10	TOTAL per destination
Bosnia and Herzegovina	а		5			5
	b		725 527			725 527
	С		540 927			540 927
Montenegro	а				1	1
	b				4 000	4 000
	С				4 000	4 000
Serbia	а	1	2	1		4
	b	12 230	63 080	73 080		148 390
	С	12 230	27 080	73 080		112 390
TOTAL PER ML category	а	1	7	1	1	10
	b	12 230	788 607	73 080	4 000	877 917
	С	12 230	568 007	73 080	4 000	657 317

TOTAL per destination

1

1

2

4 7 50

4 7 50

57 105

57 105

61 855

61 855

ML 10

4 750

4 750

1

1

4 7 5 0

4 7 50

GUATEMALA

HUNGARY

		ML 1	ML 3	ML 8	ML 10	ML 22	TOTAL per destination
Bosnia and Herzegovina	а	1					1
	b	130					130
	С						
Montenegro	а				1		1
	b				2 955		2 955
	С				2 955		2 955
Serbia	а		2	1		1	4
	b		54 755	257 500		220 000	532 255
	С		54 358	257 500		220 000	531 858
TOTAL PER ML							
category	а	1	2	1	1	1	6
	b	130	54 755	257 500	2 955	220 000	535 340
	С		54 358	257 500	2 955	220 000	534 813

ISRAEL

		ML 2	ML 3	ML 4	TOTAL per destination
Montenegro	а			2	2
	b			348 691	348 691
	С			281 533	281 533
Serbia	а	1	8		9
	b	150 500	3 897 190		4 047 690
	С	150 500	3 891 600		4 042 100
TOTAL PER ML category	а	1	8	2	11
	b	150 500	3 897 190	348 691	4 396 381
	С	150 500	3 891 600	281 533	4 323 633

		ML 3	ML 8	TOTAL per destination
Bosnia and		0		0
Herzegovina	а	3		3
	b	141 971		141 971
	С	141 971		141 971
Serbia	а		1	1
	b		897 600	897 600
	С		289 529	289 529
TOTAL PER ML				
category	а	3	1	4
	b	141 971	897 600	1 039 571
	С	141 971	289 529	431 500

		ML 3	ML 4	ML 22	TOTAL per destination
Bosnia and Herzegovina	а	3			3
	b	4 240			4 240
	С	4 240			4 240
Montenegro	а		1		1
	b		536 146		536 146
	С		536 146		536 146
Serbia	а	2		1	3
	b	1 410 660		49 500	1 460 160
	С	1 410 660		49 500	1 460 160
TOTAL PER ML category	а	5	1	1	7
	b	1 414 900	536 146	49 500	2 000 546
	С	1 414 900	536 146	49 500	2 000 546

ΙΤΑLΥ

		ML 1	ML 3	TOTAL per destination
Serbia	а	1	1	2
	b	9 788	46 013	55 801
	С	9 788	23 191	32 979
TOTAL PER ML category	а	1	1	2
	b	9 788	46 013	55 801
	С	9 788	23 191	32 979

TOTAL per destination ML 2 ML 3 ML 13 Bosnia and Herzegovina а 1 1 104 800 104 800 b С KAZAKHSTAN Serbia 1 1 3 5 а b 15 895 42 000 109 072 166 967 15 895 42 000 109 072 166 967 С category а 1 2 3 6 b 15 895 146 800 109 072 271 767 С 15 895 42 000 109 072 166 967

		ML 3	TOTAL per destination
Bosnia and Herzegovina	а	1	1
	b	430 000	430 000
	С	430 000	430 000
Serbia	а	4	4
	b	1 400 779	1 400 779
	С	156 957	156 957
TOTAL PER ML category	а	5	5
	b	1 830 779	1 830 779
	С	586 957	586 957

			ML 8	TOTAL per destination
	Montenegro	а	3	3
		b	215 654	215 654
1		С	215 654	215 654
	TOTAL PER ML category	а	3	3
O		b	215 654	215 654
Σœ		С	215 654	215 654
		С	215 654	215 654

		ML 3	TOTAL per destination
Bosnia and Herzegovina	а	1	1
	b	2 040 000	2 040 000
	С	2 040 000	2 040 000
TOTAL PER ML category	а	1	1
	b	2 040 000	2 040 000
	С	2 040 000	2 040 000

KUWAIT

-	
<	
~	

ШV

	TOTAL p destinatio	ML 8			
1		1	а	Bosnia and Herzegovina	
130	760 13	760 130	b		
130	760 13	760 130	С		1
1		1	а	TOTAL PER ML category	
130	760 13	760 130	b		A
130	760 13	760 130	С		
1	760 1 760 1	760 130 1 760 130	b c a b	Herzegovina TOTAL PER ML	ΙΑΤΛΙΑ

LEBANON

		ML 1	ML 3	IOTAL per destination
Serbia	а	1	1	2
	b	14 281	9 340 221	9 354 502
	С		9 340 221	9 340 221
TOTAL PER ML category	а	1	1	2
	b	14 281	9 340 221	9 354 502
	С		9 340 221	9 340 221

LITHUANIA

		ML 3	ML 5	IOTAL per destination
Bosnia and				
Herzegovina	а			2
	b	6 450	380 000	386 450
	С	5 970	380 000	385 970
TOTAL PER ML				
category	а	1	1	2
	b	6 450	380 000	386 450
	С	5 970	380 000	385 970

		ML 1	ML 3	TOTAL per destination
Bosnia and Herzegovina	а		1	1
	b		68 522	68 522
	С		39 840	39 840
Montenegro	а	1	1	2
	b	1 216 500	2 672	1 219 172
	С	1 216 500		1 216 500
Serbia	а		1	1
	b		1 470 480	1 470 480
	С		1 470 216	1 470 216
TOTAL PER ML				
category	а	1	3	4
	b	1 216 500	1 541 674	2 758 174
	С	1 216 500	1 510 056	2 726 556

MALAYSIA

			ML 2	TOTAL per destination
	Serbia	а	1	1
S		b	27 400	27 400
DIVE		С	27 400	27 400
ΓD	TOTAL PER ML category	а	1	1
MAL		b	27 400	27 400
2		С	27 400	27 400

		ML 5	TOTAL per destination
Serbia	а	1	1
	b	528 000	528 000
	С	79 200	79 200
TOTAL PER ML category	а	1	1
	b	528 000	528 000
	С	79 200	79 200

			ML 3	TOTAL per destination
	Serbia	а	1	1
		b	2 923	2 923
1		С	2 923	2 923
MALTA	TOTAL PER ML category	а	1	1
4		b	2 923	2 923
2		С	2 923	2 923

MEXICO

MONTENEGRO

		ML 8	TOTAL per destination
Serbia	а	1	1
	b	119 000	119 000
	С	119 000	119 000
TOTAL PER ML			
category	а	1	1
	b	119 000	119 000
	С	119 000	119 000

		ML 1	ML 3	ML 4	ML 7	ML 8	TOTAL per destination
Bosnia and Herzegovina	а	2	3				5
	b	482 900	947 063				1 429 963
	С	95 590	14 690				110 280
Serbia*	а	2	11	3	1	1	18
	b	45 476	2 606 809	498 208	29 400	27 500	3 207 393
	С	45 476	1 031 239	498 208	29 400	22 500	1 626 823
TOTAL PER ML							
category	а	4	14	3	1	1	23
	b	528 376	3 553 872	498 208	29 400	27 500	4 637 356
	С	141 066	1 045 929	498 208	29 400	22 500	1 737 103

MOROCCO

		ML 3	TOTAL per destination
Bosnia and Herzegovina	а	6	6
	b	5 409 537	5 409 537
	С	4 649 037	4 649 037
Serbia	а	2	2
	b	759 426	759 426
	С	759 426	759 426
TOTAL PER ML category	а	8	8
	b	6 168 963	6 168 963
	С	5 408 463	5 408 463

α
⊴
Σ
Z
∢
Ś
~

		ML 3	ML 5	ML 6	ML 10	TOTAL per destination
Serbia	а	1	3	1	1	6
	b	1 831 380	1 752 408	3 480 256	115 992	7 180 036
	С	1 831 380	1 752 408	1 711 684		5 295 472
TOTAL PER ML						
category	а	1	3	1	1	6
	b	1 831 380	1 752 408	3 480 256	115 992	7 180 036
	С	1 831 380	1 752 408	1 711 684		5 295 472

		ML 1	ML 6	ML 18	TOTAL per destination
Bosnia and					
Herzegovina	а	1	2		3
	b	19 836	169 800		189 636
	С	19 821	169 800		189 621
Serbia	а	2		1	3
	b	2 1 9 2		8 030	10 222
	С	2 1 9 2		8 030	10 222
TOTAL PER ML					
category	а	3	2	1	6
	b	22 028	169 800	8 030	199 858
	С	22 013	169 800	8 030	199 843

NAMIBIA

		ML 3	TOTAL per destination
Serbia	а	2	2
	b	322 470	322 470
	С	322 470	322 470
TOTAL PER ML category	а	2	2
	b	322 470	322 470
	С	322 470	322 470

NEW ZEALAND

		ML 3	TOTAL per destination
Serbia	а	1	1
	b	242 156	242 156
	С	242 156	242 156
TOTAL PER ML category	а	1	1
	b	242 156	242 156
	С	242 156	242 156

		ML 3	TOTAL per destination
Serbia	а	1	1
	b	226 300	226 300
	С	226 300	226 300
TOTAL PER ML category	а	1	1
	b	226 300	226 300
	С	226 300	226 300

		ML 3	TOTAL per destination
Serbia	а	1	1
	b	5 851 933	5 851 933
	С	5 851 933	5 851 933
TOTAL PER ML category	а	1	1
	b	5 851 933	5 851 933
	С	5 851 933	5 851 933

а b

С

а

b

С

а

b С TOTAL per destination

437 048 437 048

335 493

335 493

772 541

772 541

1

115 800

TOTAL per destination

2 263 643

2 263 643

26 000

26 000

3

2

5

ML 3

437 048

437 048

335 493

335 493

772 541

772 541

115 800

ML 3

2 263 643

2 263 643

1

3

2

5

Bosnia and

Serbia

Herzegovina

\succ	
1	
\sim	
5	
ά	
0	
Ź	

		ML 3	TOTAL per destination
Bosnia and			
Herzegovina	а	1	1
	b	115 800	115 800
	С	115 800	115 800
TOTAL PER ML			
category	а	1	1
	b	115 800	115 800

С

а

b

С

b

С

OMAN

PAKISTAN

		1	1		
category	а				
	b	2 263 643	2 263 643		
	С	2 263 643	2 263 643		
		ML 1	ML 2	ML 3	TOTAL per destination
Bosnia and					
Herzegovina	а			2	2
	b			169 175	169 175
	С			169 175	169 175
Serbia	а	1	1	6	8
	b	279 228	26 000	3 529 794	3 835 022
	С	279 228	26 000	733 253	1 038 481
TOTAL PER ML			_		
category	а	1	1	8	10

279 228

279 228

Bosnia and Herzegovina

TOTAL PER ML

3 698 969

902 428

4 004 197

1 207 656

C	
Ζ	2
<	ļ
2	
-	

		ML 1	ML 3	ML 4	TOTAL per destination
Bosnia and Herzegovina	а		5		5
	b		4 659 292		4 659 292
	С		591 262		591 262
Montenegro**	а	1			1
	b	2 022 000		31 000	2 053 000
	С	5 816			5 816
Serbia	а		1		1
	b		2 080 500		2 080 500
	С		2 080 500		2 080 500
TOTAL PER ML category	а	1	6		7
	b	2 022 000	6 739 792	31 000	8 792 792
	С	5816	2 671 762		2 677 578

			ML 1	ML 3	TOTAL per destination
	North Macedonia	а	1	2 600	2 601
		b	1	2 600	2 601
\sim		С			
TAR	TOTAL PER ML category	а	1	2 600	2 601
.સ્		b	1	2 600	2 601
0		С			

	_	
1	ব	
	-	
4	4	
1		
	ਙ	
	5	
	\mathbf{O}	
	\mathbf{r}	

		ML 1	ML 3	ML 8	TOTAL per destination
Bosnia and Herzegovina	а		5		5
Therzegovina	b		753 482		753 482
	С		753 482		753 482
Serbia	а	3	1	6	10
	b	46 742	6 275	4 750 609	4 803 625
	С	46 742	6 275	3 016 149	3 069 165
TOTAL PER ML category	а	3	6	6	15
	b	46 742	759 757	4 750 609	5 557 107
	С	46 742	759 757	3 016 149	3 822 647

RUSSIAN FEDERATION

		ML 1	ML 3	ML 4	ML 8	TOTAL per destination
Serbia	а	1	1	1	2	5
	b	61 915	308 865	235 123	32 591	638 493
	С		294 450	235 123		529 573
TOTAL PER ML						
category	а	1	1	1	2	5
	b	61 915	308 865	235 123	32 591	638 493
	С		294 450	235 123		529 573

Key a = number of licences issued b = value of licences issued in Euros c = value of arms exports in Euros

		ML 1	ML 3	ML 4	IOTAL per destination
Bosnia and Herzegovina	а		7	1	8
	b		31 782 107	2 415 000	34 197 107
	С		27 342 107	971 250	28 313 357
Serbia	а	4	1		5
	b	2 480 366	886 796		3 367 162
	С	416 381	886 796		1 303 177
TOTAL PER ML category	а	4	8	1	13
	b	2 480 366	32 668 903	2 415 000	37 564 269
	С	416 381	28 228 903	971 250	29 616 534

		ML 3	TOTAL per destination
Bosnia and Herzegovina	а	1	1
	b	156 100	156 100
	С	156 100	156 100
Serbia	а	2	2
	b	267 882	267 882
	С	267 882	267 882
TOTAL PER ML category	а	3	3
	b	423 982	423 982
	С	423 982	423 982

		ML 1	ML 2	ML 3	ML 4	ML 5	ML 6	ML 8
Bosnia and Herzegovina	а	3	12	13		4	1	1
	b	405 100	1 329 851	25 919 506		484 698	22 814	31 314
	С	405 100	783 382	3 558 045		239 298	22 814	31 314
Montenegro	а	1	1		4			1
	b	26 800	222 000		919 039			28 200
	С	26 800			609 039			9 400
TOTAL PER ML category	а	4	13	13	4	4	1	2
	b	431 900	1 551 851	25 919 506	919 039	484 698	22 814	59 514
	С	431 900	783 382	3 558 045	609 039	239 298	22 814	40 714

		ML 10	TOTAL per destination
Bosnia and		-	0.5
Herzegovina	а		35
	b	330 000	28 523 283
	С	330 000	5 369 953
Montenegro	а	4	11
	b	172 901	1 368 940
	С	172 901	818 140
TOTAL PER ML			
category	а	5	46
	b	502 901	29 892 223
	С	502 901	6 188 093

SERBIA

	0	20000		
AL PER ML	а	4	13	
	b	431 900	1 551 851	25 9
	С	431 900	783 382	3 5
		ML 10	TOTAL per destination	

		ML 2	ML 3	ML 4	ML 8	TOTAL per destination
Bosnia and Herzegovina	а	1	2			3
	b	830 000	94 527			924 527
	С	209 500	6 916			216 416
North Macedonia	а		10			10
	b		2 110 699			2 110 699
	С		2 110 699			2 110 699
Serbia	а		7	3	1	11
	b		3 429 334	571 040	237 100	4 237 474
	С		3 106 134	571 040	237 100	3 914 274
TOTAL PER ML category	а	1	19	3	1	24
	b	830 000	5 634 560	571 040	237 100	7 272 700
	С	209 500	5 223 749	571 040	237 100	6 241 389

		ML 1	ML 3	ML 8	ML 16	ML 18	TOTAL per destination
Bosnia and Herzegovina	а	2	4	1		1	8
	b	6 217	387 850	50	1 200	105 011	500 328
	С	6 217	47 157	22	1 200	105 011	159 607
Serbia	а	4	2				6
	b	11 990	116 300				128 290
	С	11 035	116 300				127 335
TOTAL PER ML							
category	а	6	6	1		1	14
	b	18 207	504 150	50	1 200	105 011	628 618
	С	17 252	163 457	22	1 200	105 011	286 942

∢	
<u>U</u>	
a L	
₹	
Ξ	
5	
Ō	
S	

		ML 1	ML 3	TOTAL per destination
Bosnia and Herzegovina	а	1	2	3
	b	30 810	192 450	223 260
	С	7 529	192 450	199 979
Serbia	а	3		3
	b	85 078		85 078
	С	85 078		85 078
TOTAL PER ML category	а	4	2	6
	b	115 888	192 450	308 338
	С	92 607	192 450	285 057

		ML 3	ML 8	TOTAL per destination
Bosnia and		0		0
Herzegovina	а	9		9
	b	947 607		947 607
	С	116 655		116 655
Serbia	а	4	1	5
	b	466 030	183 000	649 030
	С	361 788	61 080	422 868
TOTAL PER ML				
category	а	13	1	14
	b	1 413 637	183 000	1 596 637
	С	478 443	61 080	539 523

SLOVAKIA

SLOVENIA

		ML 4	TOTAL per destination
Serbia	а	1	1
	b	17 500	17 500
	С	17 500	17 500
TOTAL PER ML category	а	1	1
	b	17 500	17 500
	С	17 500	17 500

SWEDEN

		ML 1	ML 3	TOTAL per destination
Bosnia and Herzegovina	а		2	2
	b		305 815	305 815
	С		315	315
Serbia	а	1		1
	b	2 745		2 745
	С	2 745		2 745
TOTAL PER ML category	а	1	2	3
	b	2 745	305 815	308 560
	С	2 745	315	3 060

		ML 1	ML 3	ML 16	TOTAL per destination
Bosnia and Herzegovina	а	1	6		7
	b	888 560	1 507 756		2 396 316
	С	4 669	1 216 452		1 221 121
Serbia	а	2	3	1	6
	b	8 671	2 331 525	400	2 340 596
	С	8 671	2 331 525	380	2 340 576
TOTAL PER ML category	а	3	9	1	13
	b	897 231	3 839 281	400	4 736 912
	С	13 340	3 547 977	380	3 561 697

THAILAND

		ML 3	ML 8	TOTAL per destination
Bosnia and Herzegovina	а	2		2
Therzegovina	b	56 245		56 245
	С	56 245		56 245
Serbia	а	2	1	3
	b	2 024 168	22 187	2 046 355
	С	2 024 168	22 187	2 046 355
TOTAL PER ML category	а	4	1	5
	b	2 080 413	22 187	2 102 600
	С	2 080 413	22 187	2 102 600

30

		ML 2	ML 3	ML 4	ML 8	ML 15	ML 18	TOTAL per destination
Bosnia and Herzegovina	а	1	12				1	14
	b	2 700	12 987 457				18 000	13 008 157
	С	2 700	9 616 782				18 000	9 637 482
Montenegro	а				1			1
	b				47 531			47 531
	С				47 531			47 531
Serbia	а		3	1	2	3		9
	b		1 018 389	14 055	130 938	3 1 56 492		4 319 873
	С		1 018 386		4 000	3 1 56 492		4 178 878
TOTAL PER ML category	а	1	15	1	3	3	1	24
	b	2 700	14 005 846	14 055	178 469	3 1 56 492	18 000	17 375 561
	С	2 700	10 635 168		51 531	3 1 56 492	18 000	13 863 891

		ML 2	ML 3	ML 8	ML 10	TOTAL per destination
Bosnia and						
Herzegovina	а		1			1
	b		58 970			58 970
	С		58 970			58 970
Montenegro	а				1	1
	b				22 500	22 500
	С				22 500	22 500
Serbia*	а	1	2	1		4
	b	7 926 000	4 271 137	10 000		12 207 137
	С	7 926 000	4 271 129	10 000		12 207 129
TOTAL PER ML						
category	а	1	3	1	1	6
	b	7 926 000	4 330 107	10 000	22 500	12 288 607
	С	7 926 000	4 330 099	10 000	22 500	12 288 599

UCANDA

UKRAINE

		ML 10	TOTAL per destination
Montenegro	а	3	3
	b	71 924	71 924
	С	39 269	39 269
TOTAL PER ML category	а	3	3
	b	71 924	71 924
	С	39 269	39 269

		ML 1	ML 2	ML 3	ML 4	ML 5	ML 13	ML 18
Bosnia and Herzegovina	а			2				1
	b			722 064				12 500
	С			722 064				12 500
Montenegro	а			2	1			
	b			345 995	366 150			
	С				185 142			
Serbia*	а	1	3	7	2		2	1
	b	748 757	19 418 461	40 142 173	1 082 115	40 365	106 550	16 320
	С	748 757	16 296 801	30 545 718	956 718		106 550	16 320
TOTAL PER ML category	а	1	3	11	3		2	2
	b	748 757	19 418 461	41 210 232	1 448 265	40 365	106 550	28 820
	С	748 757	16 296 801	31 267 782	1 141 860		106 550	28 820

		ML 22	TOTAL per destination
Bosnia and			
Herzegovina	а		3
	b		734 564
	С		734 564
Montenegro**	а		3
	b		712 145
	С		185 142
Serbia*	а		16
	b	186 299	61 741 040
	С		48 670 864
TOTAL PER ML			
category	а		22
	b	186 299	63 187 749
	С		49 590 570

		ML 1	ML 3	ML 4	ML 8	TOTAL per destination
Bosnia and Herzegovina	а	1	3			4
	b	40 175	280 886			321 061
	С	1 355	280 886			282 241
Montenegro	а			1		1
	b			60 000		60 000
	С					
Serbia		1	1		1	3
		5 435	3 630 983		353 430	3 989 848
		5 435	497 025		353 430	855 890
TOTAL PER ML category	а	2	4	1	1	8
	b	45 610	3 911 869	60 000	353 430	4 370 909
	С	6 790	777 911		353 430	1 138 131

UNITED ARAB EMIRATES

		ML 1	ML 2	ML 3	ML 4	ML 8	ML 10	TOTAL per destination
Bosnia and Herzegovina	а	11		4				15
	b	33 237 218		33 794 887				67 032 105
	С	2 652 766		2 783 478				5 436 244
Montenegro	а	1			1		1	3
	b	1 050			186 400		61 300	248 750
	С	1 050			186 400		61 300	248 750
Serbia*	а	19		4		1		24
	b	10 170 221	26 269	56 426 250		886 000		67 508 740
	С	6 680 645	26 269	22 551 475		886 000		30 144 389
TOTAL PER ML								
category	а	31		8	1	1	1	42
	b	43 408 489	26 269	90 221 137	186 400	886 000	61 300	134 789 595
	С	9 334 461	26 269	25 334 953	186 400	886 000	61 300	35 829 383

			ML 2	ML 22	TOTAL per destination
VIETNAM	Bosnia and Herzegovina	а	1		1
		b	66 640	39 450	106 090
		С	66 640	39 450	106 090
	TOTAL PER ML category	а	1		1
		b	66 640	39 450	106 090
>		С	66 640	39 450	106 090

UNITED STATES

33

REGIONAL REPORT ON ARMS EXPORTS IN 2019



ARMS EXPORTS PER REGION IN 2019

ARMS EXPORTS PER REGION IN 2019 EXPORTS TO CENTRAL AMERICA AND THE CARIBBEAN LICENSES 4.78% 119,000 € **ISSUED FOR** CENTRAL AMERICA AND 159,130 € - VALUE OF LICENSES ISSUED OF LICENSES ISSUED WAS USED THE CARIBBEAN **EXPORTS PER YEAR EXPORTS STRUCTURE PER ML** 2009 2010 2011 2012 2013 2014 2015 2016 2017 2018 ML 8 📕 100% THOUSAND € 1.303 495 270 180 313 553 337 6 73 **V76%** 462% 478% 432% 491% 436% 484% 456% 465%**√34%**

TOTAL per ML 1 ML 8 1 2 ENTRAL AMERICA ND THE CARIBBEAN Serbia а 1 b 40 1 30 119 000 159 130 С 119 000 119 000 category AND TH 2 а 1 1 b 40 1 30 119 000 159 130 С 119 000 119 000

2019 EXPORTS GROWTH/DECLINE COMPARED TO PREVIOUS YEARS

Key:

a = number of licences issued

b = value of licences issued in Euros

c = value of arms exports in Euro

Key:

SERBIA

STRUCTURE OF REALIZED EXPORTS

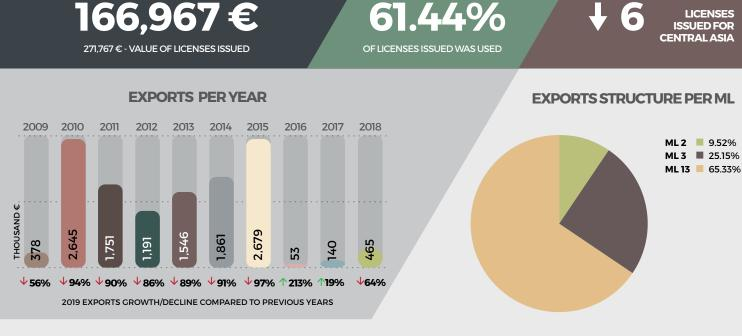
100% 🔻

TRANSFERS OF CONTROLLED GOODS MAY PASS THROUGH TWO OR MORE STATES COVERED BY THIS REPORT BEFORE BEING DELIVERED TO THEIR FINAL DESTINATION. FOR THIS REASON, THERE IS LIKELY TO BE A CONSIDERABLE AMOUT OF DOUBLE COUNTING IN THIS REPORT, WITH THE SAME TRANSFER BEING REPORTED MULTIPLE TIMES BY DIFFERENT STATES. THE REPORT SHOULD NOT, THEREFORE, BE USED TO GENERATE AN ESTIMATE OF THE COMBINED VALUE OF THE REGION'S ARMS EXPORTS.

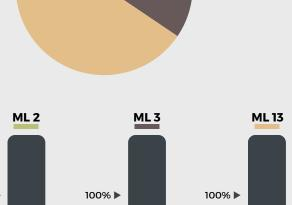
100% ►







		ML 2	ML 3	ML 13	TOTAL per destination	
Bosnia and Herzegovina	а		1		1	
	b		104 800		104 800	
	С					100% 🕨
Serbia	а	1	1	3	5	
	b	15 895	42 000	109 072	166 967	
	С	15 895	42 000	109 072	166 967	
TOTAL PER ML category	а	1	2	3	6	
	b	15 895	146 800	109 072	271 767	
	С	15 895	42 000	109 072	166 967	



Key:

CENTRAL ASIA

a = number of licences issued

b = value of licences issued in Euros

c = value of arms exports in Euro

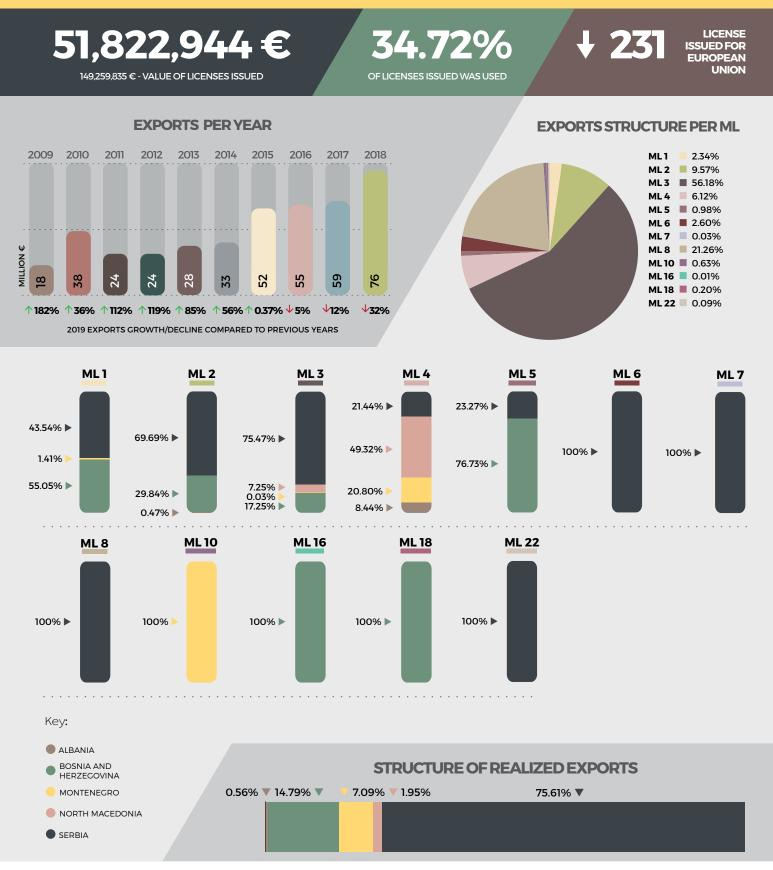
Key:

SERBIA

STRUCTURE OF REALIZED EXPORTS

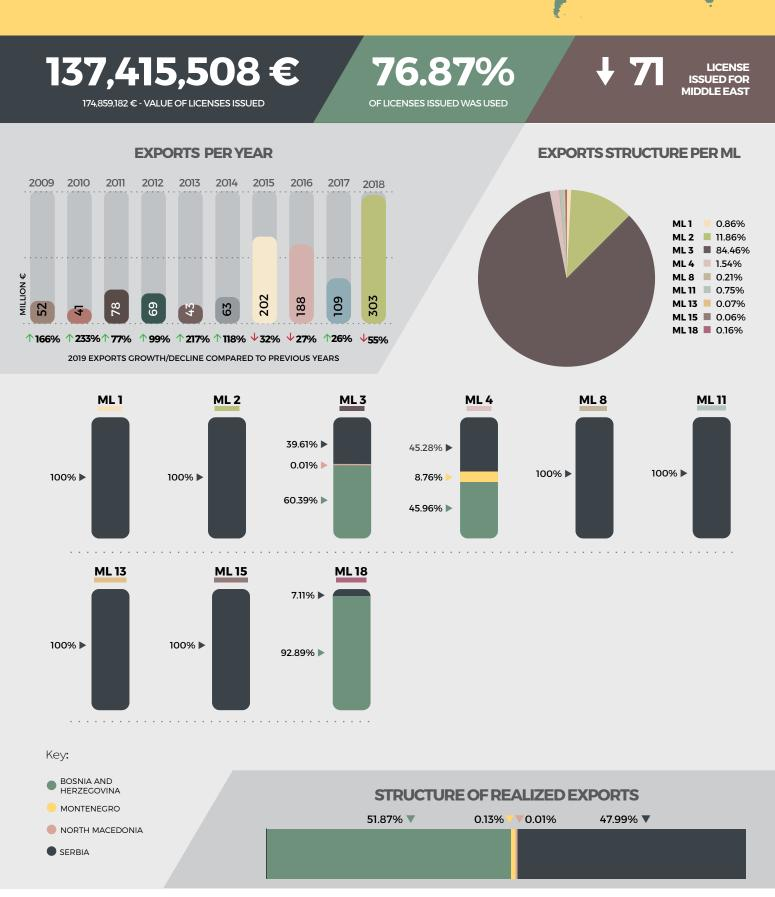
100% 🔻

EXPORTS TO EUROPEAN UNION



		ML 1	ML 2	ML 3	ML 4	ML 5	ML 6	ML 7
Albania	а		1		1			
	b		82 697		267 868			
	С		22 964		267 868			
Bosnia and	0	10	3	60		3		
Herzegovina	a b		2 105 296			389 898		
		5 121 674						
Mantananustt	c a	<u>666 238</u> 3	1 479 585	<u>5 020 480</u> 1	3	389 898		
Montenegro**	 b				919 926			
		2 037 160		10 000				
North Macedonia	С	17 106		10 000	659 726			
North Macedonia	a			10	4			
	b			2 110 699	1 564 159			
	С			2 110 699	1 564 159			
Serbia*		-	3	38	10		1	17.050
	b	1 146 206	3 457 162	59 130 588	22 542 670	123 364	1 344 972	17 250
	С	526 908	3 455 460	21 971 397	680 005	118 264	1 344 972	17 250
TOTAL PER ML category	а	47	7	109	18	6	1	1
	b	8 305 040	5 645 155	89 124 575	25 294 623	513 262	1 344 972	17 250
	С	1 210 252	4 958 009	29 112 576	3 171 758	508 162	1 344 972	17 250
		ML 8	ML 10	ML 11	ML 16	ML 18	ML 22	TOTAL per destination
Albania	а							2
	b							350 565
	С							290 832
Bosnia and Herzegovina	а	1				1		78
	b	50			1 200	105 011		35 596 417
	С	22			1 200	105 011		7 662 434
Montenegro**	а		7					14
	b		325 412					3 292 498
	С		325 412					1 012 244
North Macedonia	а							14
	b							3 674 858
	С							3 674 858
Serbia*	а	32					1	123
	b	18 293 785		240 000			49 500	106 345 497
	С	11 018 820					49 500	39 182 576
TOTAL PER ML category	а	33	7			1	1	231
TOTAL PER ML category	a b	33 18 293 835	7	240 000	1 200	<u>1</u> 105 011	1 49 500	231 149 259 835

EXPORTS TO MIDDLE EAST

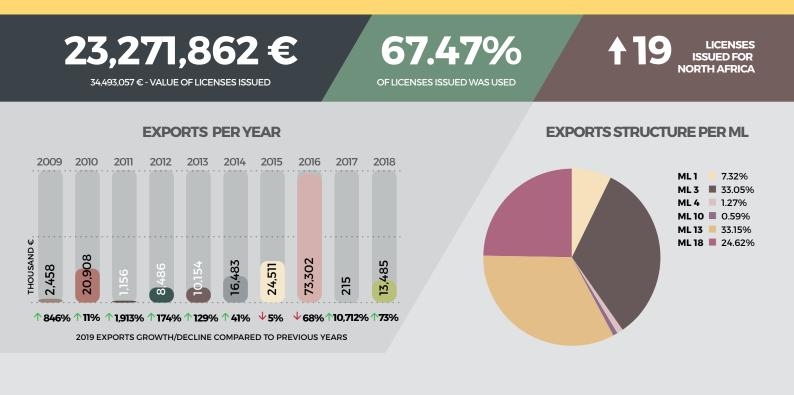


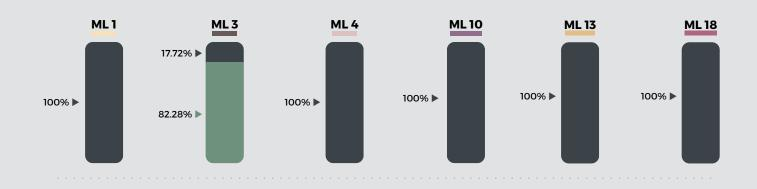
		ML 1	ML 2	ML 3	ML 4	ML 5	ML 8	ML 11
Bosnia and Herzegovina	а	1		27	1			
	b	65		79 851 758	2 415 000			
	С			70 087 751	971 250			
Montenegro	а			2	1			
	b			345 995	366 150			
	С				185 142			
North Macedonia	а			1				
	b			2 600				
	С			2 600				
Serbia*	а	8	3	14	2		1	1
	b	3 253 319	19 418 461	61 814 681	1 082 115	40 365	897 600	3 939 517
	С	1 175 028	16 296 801	45 966 113	956 718		289 529	1 046 593
TOTAL PER ML								
category	а	9	3	44	4		1	1
	b	3 253 384	19 418 461	142 015 034	3 863 265	40 365	897 600	3 939 517
	С	1 175 028	16 296 801	116 056 464	2 113 110		289 529	1 046 593

		ML 13	ML 15	ML 17	ML 18	ML 22	TOTAL per destination
Bosnia and Herzegovina	а				2		31
	b				583 529		82 850 352
	С				213 064		71 272 065
Montenegro	а						3
	b						712 145
	С						185 142
North Macedonia	а						1
	b						2 600
	С						2 600
Serbia*	а	3	2	1	1		36
	b	110 800	97 799	436 810	16 320	186 299	91 294 085
	С	110 800	97 799		16 320		65 955 701
TOTAL PER ML				· · ·			
category	а	3	2	1	3		71
	b	110 800	97 799	436 810	599 849	186 299	174 859 182
	С	110 800	97 799		229 384		137 415 508

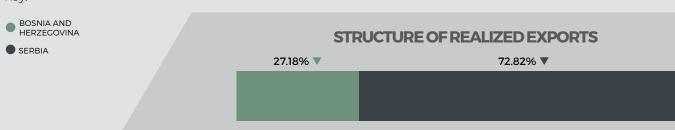
MIDDLE EAST

EXPORTS TO NORTH AFRICA





Key:



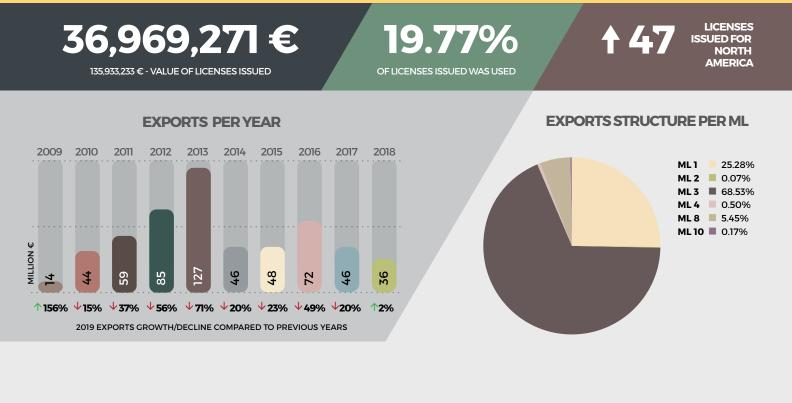
		ML 1	ML 3	ML 4	ML 10	ML 13	ML 18
Bosnia and Herzegovina	а		7				
	b		7 086 383				
	С		6 325 883				
Serbia*	а	2	2		1	2	3
	b	1 900 750	1 362 498	296 324	137 861	12 706 651	10 516 769
	С	1 703 553	1 362 498	296 324	137 861	7 715 394	5 730 350
TOTAL PER ML category	а	2	9		1	2	3
	b	1 900 750	8 448 881	296 324	137 861	12 706 651	10 516 769
	С	1 703 553	7 688 381	296 324	137 861	7 715 394	5 730 350

		ML 22	TOTAL per destination
Bosnia and Herzegovina	а		7
	b		7 086 383
	С		6 325 883
Serbia*	а	1	12
	b	485 822	27 406 674
	С		16 945 979
TOTAL PER ML category	а	1	19
	b	485 822	34 493 057
	С		23 271 862

NORTH AFRICA

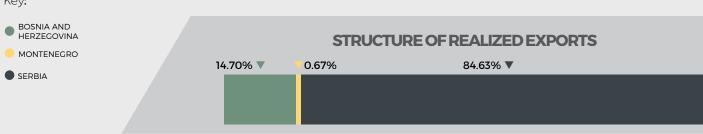
EXPORTS TO NORTH AMERICA







Key:

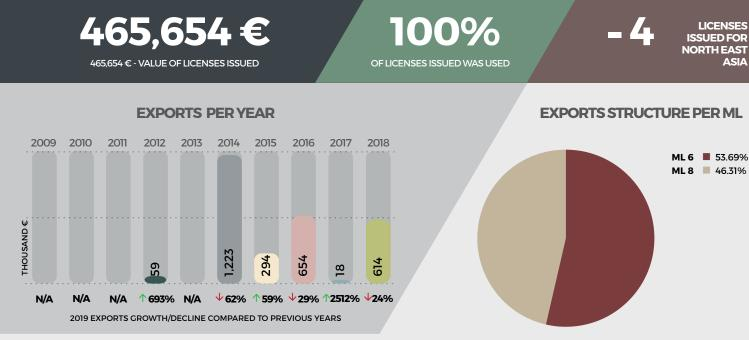


		ML 1	ML 2	ML 3	ML 4	ML 5	ML 8	ML 10	TOTAL per destination
Bosnia and Herzegovina	а	11		4					15
	b	33 237 218		33 794 887					67 032 105
	С	2 652 766		2 783 478					5 436 244
Montenegro	а	2			1			1	4
	b	1 350			186 400			61 300	249 050
<u> </u>	С	1 350			186 400			61 300	249 050
Serbia*	а	21		4		1	2		28
	b	10 179 809	26 269	56 426 250		3 750	2 016 000		68 652 078
	С	6 690 233	26 269	22 551 475			2 016 000		31 283 977
TOTAL PER ML category	а	34		8	1	1	2	1	47
	b	43 418 377	26 269	90 221 137	186 400	3 750	2 016 000	61 300	135 933 233
1	С	9 344 349	26 269	25 334 953	186 400		2 016 000	61 300	36 969 271

NORTH AMERICA

EXPORTS TO NORTH EAST ASIA





			ML 6	ML 8	TOTAL per destination
	Bosnia and Herzegovina	а	1		1
₹		b	250 000		250 000
² SI		С	250 000		250 000
Ť	Montenegro			3	3
AS				215 654	215 654
Ш́				215 654	215 654
ЗТН	TOTAL PER ML category	а	1	3	4
Ō		b	250 000	215 654	465 654
Z		С	250 000	215 654	465 654
NORTH EAST ASIA	TOTAL PER ML	b		215 654 215 654 3 215 654	215 65 215 65 465 65



Key:

a = number of licences issued

b = value of licences issued in Euros

c = value of arms exports in Euro



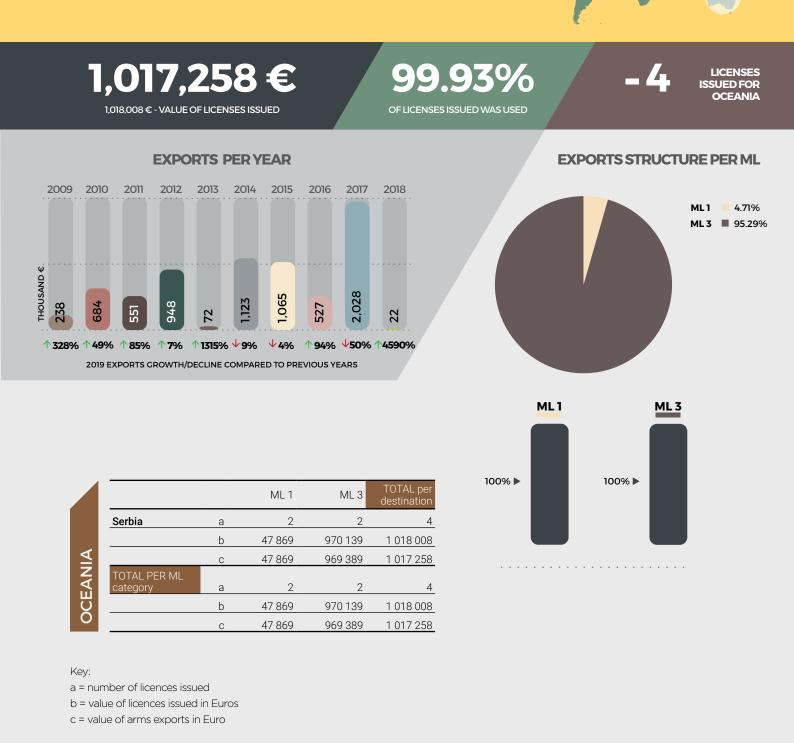


STRUCTURE OF REALIZED EXPORTS

53.69% 🔻

46.31%





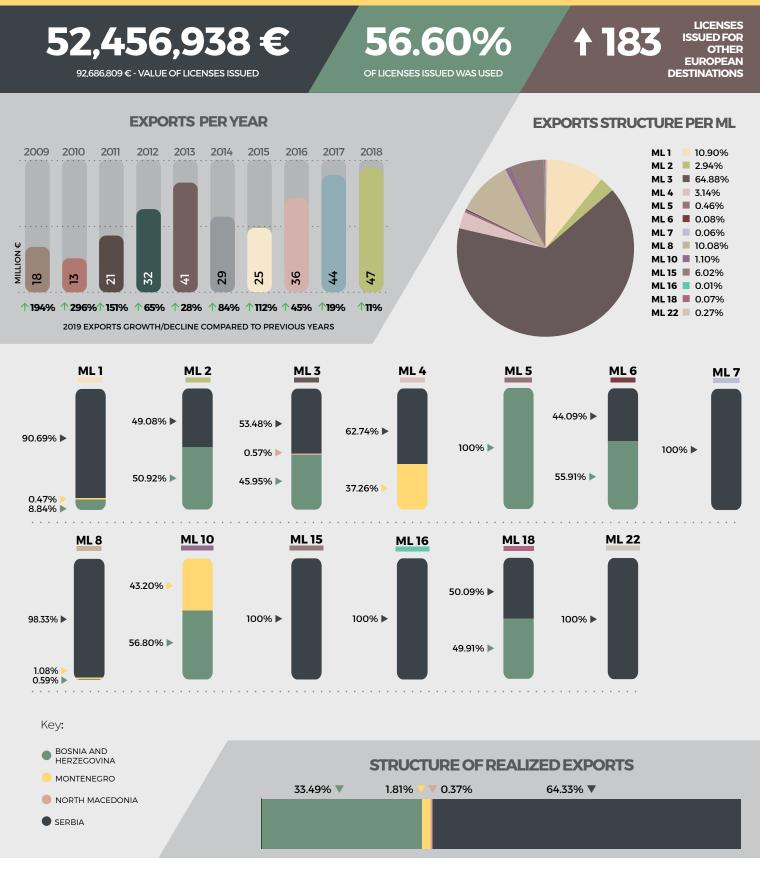
Key:

SERBIA

STRUCTURE OF REALIZED EXPORTS

100% 🔻

EXPORTS TO OTHER EUROPEAN DESTINATIONS

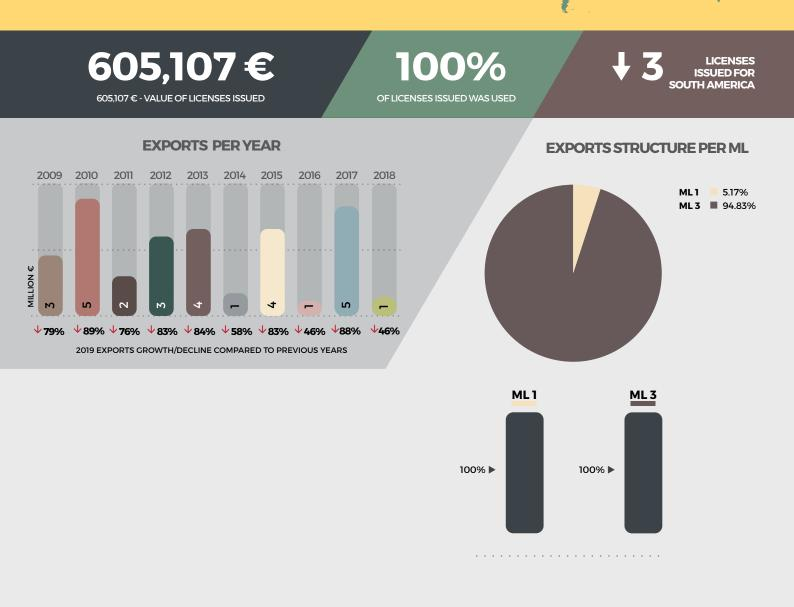


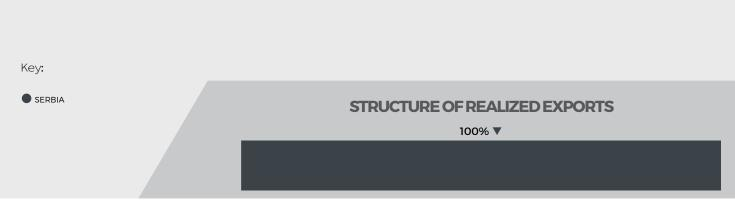
TRANSFERS OF CONTROLLED GOODS MAY PASS THROUGH TWO OR MORE STATES COVERED BY THIS REPORT BEFORE BEING DELIVERED TO THEIR FINAL DESTINATION. FOR THIS REASON, THERE IS LIKELY TO BE A CONSIDERABLE AMOUT OF DOUBLE COUNTING IN THIS REPORT, WITH THE SAME TRANSFER BEING REPORTED MULTIPLE TIMES BY DIFFERENT STATES. THE REPORT SHOULD NOT, THEREFORE, BE USED TO GENERATE AN ESTIMATE OF THE COMBINED VALUE OF THE REGION'S ARMS EXPORTS.

48

		ML 1	ML 2	ML 3	ML 4	ML 5	ML 6	ML 7
Bosnia and Herzegovina	а	6	13	45		4	1	
	b	1 776 560	1 332 551	42 725 442		484 698	22 814	
	С	505 359	786 082	15 636 354		239 298	22 814	
Montenegro	а	3	1		5			
	b	55 042	222 000		924 439			
	С	27 042			614 439			
North Macedonia	а			4				
	b			194 076				
	С			194 076				
Serbia*	а	15	1	42	8		1	1
	b	5 317 307	757 596	26 146 014	1 048 526		17 990	29 400
	С	5 184 454	757 596	18 202 225	1 034 471		17 990	29 400
TOTAL PER ML		24	15	01	10	Λ	0	1
category	a b	24 7 148 909		91	1072.065	484 698	<u> </u>	20,400
			2 312 147		1 972 965			
	С	5 716 855	1 543 678	34 032 655	1 648 910	239 298	40 804	29 400
		ML 8	ML 10	ML 15	ML 16	ML 18	ML 22	TOTAL per destination
Bosnia and Herzegovina	а	1	1			1		72
	b	31 314	330 000			18 000		46 721 379
	С	31 314	330 000			18 000		17 569 221
Montenegro	а	2	8					19
	b	75 731	283 609					1 560 821
	С	56 931	250 954					949 366
North Macedonia	а							4
	b							194 076
	С							194 076
Serbia*	а	14		3	1	1	1	88
	b	7 551 500		3 156 492	400	18 800	166 508	44 210 533
	С	5 200 791		3 156 492	380	18 800	141 676	33 744 275
TOTAL PER ML category	а	17	9	3	1	2	1	183
	b	7 658 545	613 609	3 156 492	400	36 800	166 508	92 686 809
	С	5 289 036	580 954	3 156 492	380	36 800	141 676	52 456 938

EXPORTS TO SOUTH AMERICA



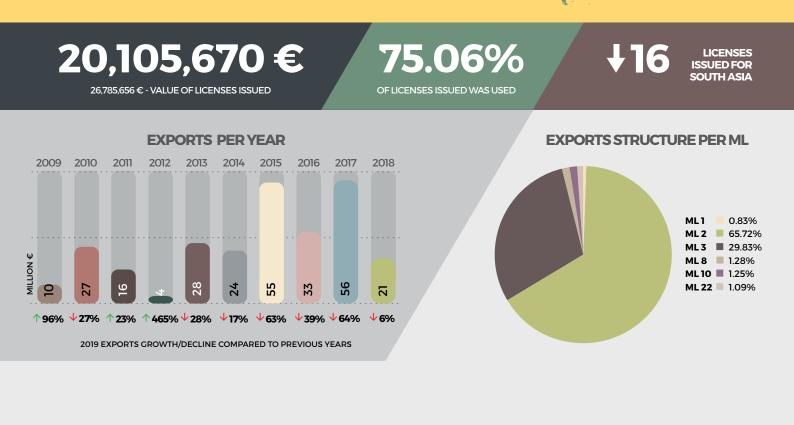


TRANSFERS OF CONTROLLED GOODS MAY PASS THROUGH TWO OR MORE STATES COVERED BY THIS REPORT BEFORE BEING DELIVERED TO THEIR FINAL DESTINATION. FOR THIS REASON, THERE IS LIKELY TO BE A CONSIDERABLE AMOUT OF DOUBLE COUNTING IN THIS REPORT, WITH THE SAME TRANSFER BEING REPORTED MULTIPLE TIMES BY DIFFERENT STATES. THE REPORT SHOULD NOT, THEREFORE, BE USED TO GENERATE AN ESTIMATE OF THE COMBINED VALUE OF THE REGION'S ARMS EXPORTS.

50

		ML 1	ML 3	TOTAL per destination
Serbia	а	1	2	3
	b	31 289	573 818	605 107
	С	31 289	573 818	605 107
TOTAL PER ML category	а	1	2	3
	b	31 289	573 818	605 107
	С	31 289	573 818	605 107
	TOTAL PER ML	TOTAL PER ML category a b	Serbia a 1 b 31 289 c 31 289 c 31 289 TOTAL PER ML category a 1 b 31 289	Serbia a 1 2 b 31 289 573 818 c 31 289 573 818 TOTAL PER ML category a 1 2 b 31 289 573 818

EXPORTS TO SOUTH ASIA





Key: ● BOSNIA AND HERZEGOVINA ● MONTENEGRO ● SERBIA SERBIA

Bosnia and	4
Herzegovina a 1 2 1	15 400 450
b 130 13 229 677 2 263 643	15 493 450
c 6 550 219 2 263 643	8 813 862
Montenegro a 2	2
b250 539	250 539
c250 539	250 539
<u>Serbia a 1 2 5 1</u>	1 10
b 166 627 6 662 795 3 734 745 257 500 220	00 11 041 667
c 166 627 6 662 795 3 734 347 257 500 220	00 11 041 269
Definition d 1 2 3 1 2 3 1 b 166 627 6 662 795 3 734 745 257 500 220 1 c 166 627 6 662 795 3 734 347 257 500 220 1 TOTAL PER ML category a 2 4 6 1 2 b 166 757 19 892 472 5 998 388 257 500 250 539 220 1 c 166 757 19 892 472 5 998 388 257 500 250 539 220 1	1 16
b 166 757 19 892 472 5 998 388 257 500 250 539 220	00 26 785 656
c 166 627 13 213 014 5 997 990 257 500 250 539 220	00 20 105 670

EXPORTS TO SOUTH EAST ASIA

EXPORTS PER YEAR

2014

26

ML 2

↑11% ↑131% ↓40% ↓36%

72.59% 🕨

27.41% 🕨

2013

2015

22

15,762,006 €

20,547,478€ - VALUE OF LICENSES ISSUED

2012

4

2009

MILLION €

ဖ

2010

ω

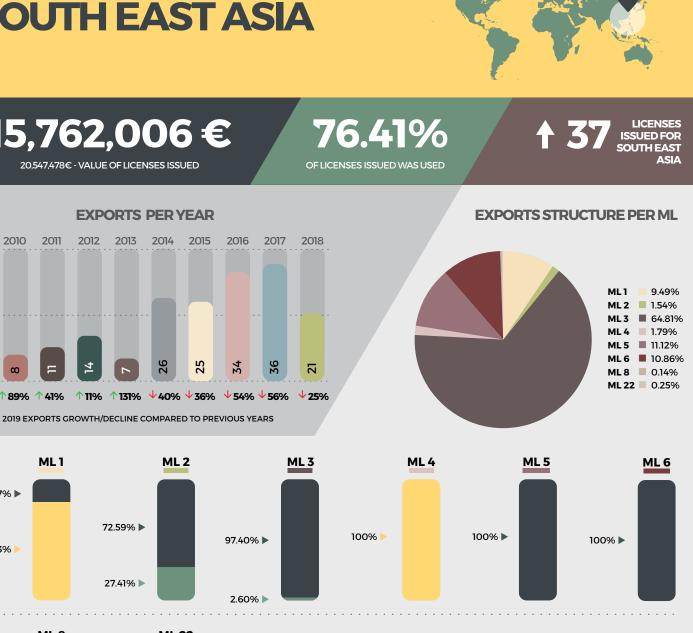
↑171% ↑89% ↑41%

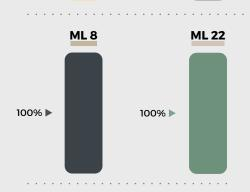
18.67% 🕨

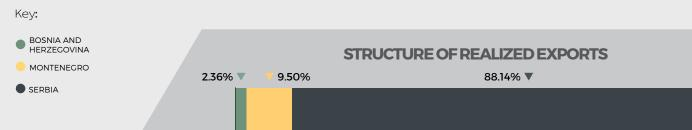
81.33% 🕨

2011

ML 1





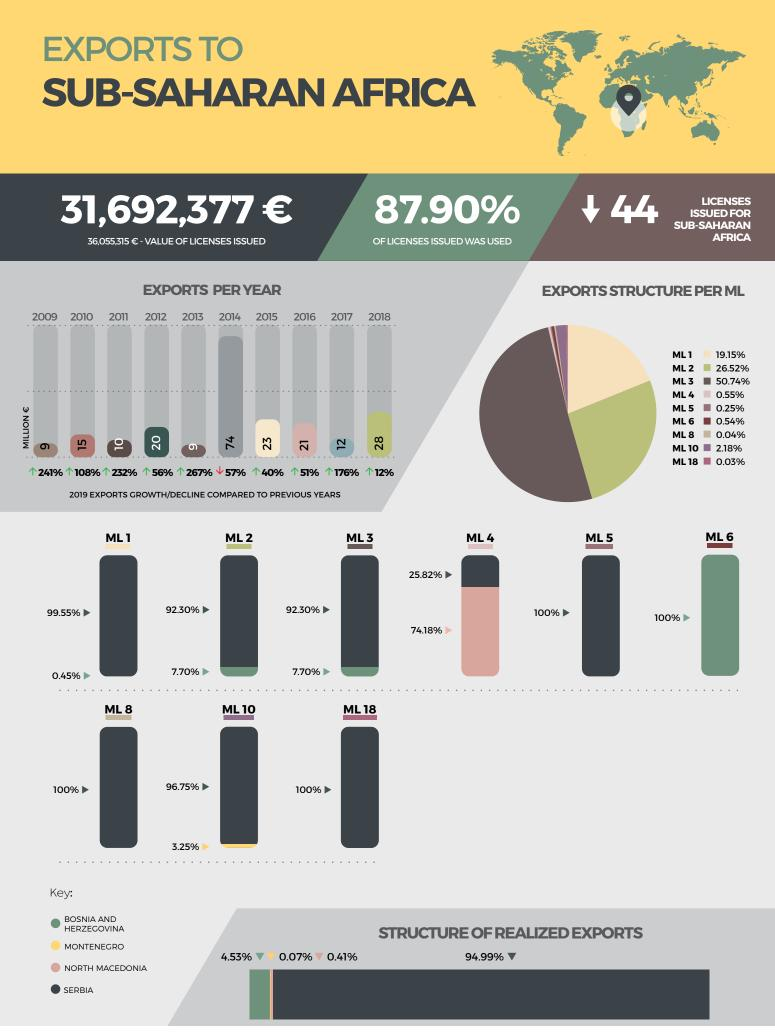


54

		ML 1	ML 2	ML 3	ML 4	ML 5	ML 6
Bosnia and Herzegovina	а		1	5			
	b		66 640	293 942			
	С		66 640	265 260			
Montenegro	а	1		1	2		
	b	1 216 500		2 672	348 691		
	С	1 216 500			281 533		
Serbia	а	1	2	18		3	1
	b	279 228	176 500	12 753 012		1 752 408	3 480 256
	С	279 228	176 500	9 950 617		1 752 408	1 711 684
TOTAL PER ML category	а	2	3	24	2	3	1
	b	1 495 728	243 140	13 049 626	348 691	1 752 408	3 480 256
	С	1 495 728	243 140	10 215 877	281 533	1 752 408	1 711 684

		ML 8	ML 10	ML 22	TOTAL per destination
Bosnia and Herzegovina	а				6
	b			39 450	400 032
	С			39 450	371 350
Montenegro	а				4
	b				1 567 863
	С				1 498 033
Serbia	а	1	1		27
	b	22 187	115 992		18 579 583
	С	22 187			13 892 623
TOTAL PER ML category	а	1	1		37
	b	22 187	115 992	39 450	20 547 478
	С	22 187		39 450	15 762 006

SOUTH EAST ASIA



		ML 1	ML 2	ML 3	ML 4	ML 5	ML 6	ML 8
Bosnia and Herzegovina	а	3		7			2	
	b	73 671		1 238 820			169 800	
	С	27 350		1 238 820			169 800	
Montenegro	а	1						
	b	1 391 200						
	С							
North Macedonia	а				1			
	b				130 000			
	С				130 000			
Serbia*	а	10	1	13	1	1		1
	b	6 043 170	8 405 105	16 350 009	45 250	528 000		10 000
	С	6 043 170	8 405 105	14 843 152	45 250	79 200		10 000
TOTAL PER ML			_		2	_	0	_
category	а	14	1	20	2	1	2	1
	b	7 508 041	8 405 105	17 588 829	175 250	528 000	169 800	10 000
	С	6 070 520	8 405 105	16 081 972	175 250	79 200	169 800	10 000

		ML 10	ML 18	TOTAL per destination
Bosnia and Herzegovina	а			12
	b			1 482 291
	С			1 435 970
Montenegro	а	1		2
	b	22 500		1 413 700
	С	22 500		22 500
North Macedonia				1
				130 000
				130 000
Serbia*	а	2	1	29
	b	1 639 759	8 030	33 029 324
	С	670 000	8 030	30 103 907
TOTAL PER ML				
category	а	3	1	44
	b	1 662 259	8 030	36 055 315
	С	692 500	8 030	31 692 377

SUB-SAHARAN AFRICA

3 TABLE SHOWING EXPORTS TO UNITED NATIONS-MANDATED OR OTHER INTERNATIONAL MISSIONS IN 2019

Exporting State	United Nations-Mandated or Other International Missions	Description of Goods
Serbia	AIR SOLUTION 2019 (Romania)	• Aircrafts, "lighter-than-air vehicles", airplanes, unmanned airborne vehicles
	ATALANTA 2019 (Djibouti)	 Smooth-bore weapons with a calibre of less than 20 mm, other arms and automatic weapons with a calibre of 12.7 mm (calibre 0.50 inches) Fire control and related alerting and warning equipment Armoured or protective equipment
	Capable logistician 2019 (Poland)	 Armoured or protective equipment Smooth-bore weapons with a calibre of less than 20 mm, other arms and automatic weapons with a calibre of 12.7 mm (calibre 0.50 inches)
	Lions Land 19 (Bulgaria)	 Ammunition and fuzes Armoured or protective equipment Electronic equipment Fire control and related alerting and warning equipment Smooth-bore weapons with a calibre of less than 20 mm, other arms and automatic weapons with a calibre of 12.7 mm (calibre 0.50 inches)
	LIVEX 19 (Greece)	 Ammunition and fuzes Smooth-bore weapons with a calibre of less than 20 mm, other arms and automatic weapons with a calibre of 12.7 mm (calibre 0.50 inches)
	PLATINUM LION 19 (Bulgaria)	 Ammunition and fuzes Armoured or protective equipment Chemical or biological toxic agents Electronic equipment Forgings, castings and other unfinished products Forgings, castings and other unfinished products Smooth-bore weapons with a calibre of less than 20 mm, other arms and automatic weapons with a calibre of 12.7 mm (calibre 0.50 inches)
	UNIFIL/2019 (Lebanon)	Ammunition and fuzesElectronic equipment

4 INFORMATION ON NATIONAL LEGISLATION RELEVANT TO ARMS EXPORT CONTROL

State	National Legislation	EU Code of Conduct/ EU Common Position	Brokering Provisions
Albania	Law No. 46/2018 dated on 23.07.2018 "On state, international transfer control of military goods and dual-use items and technologies".	Article 12 of the law No. 46/2018 dated on 23.07.2018 "On state, international	Brokering Definition in article 2 of the law No. 46/2018 dated on 23.07.2018
	Law No. 6/2014 dated 30.1.2014 "On the ratification of Arms Trade Treaty".	transfer control of military goods and dual-use items and technologies",	"On state, international transfer control of military goods and dual-use items
	Law No. 74/2014 "On Firearms".	incorporate the risk	and technologies".
	Decision of the Council of Ministers No. 91 dated on 26.02.2019 "For the approval of the updated dual use goods and technologies list and military items, object of the state control for international transfers", which fully transpose the list of dual- use goods determined by Annex I of "Commission Delegated Regulation (EU) 2017/2268 of 26	assessment criterias of the EU Council Common decision 2008/944/CFSP of 8 December 2008. Alignment with the Council's Common Position 2008/944/	Broker shall mean any citizen of Albania wherever located, or, any person or entity physically located within the territory of Albania who performs
	September 2017 amending Council Regulation (EC)	CFSP. Decision of the Council of	brokering activities". Brokering activities shall
	No. 428/2009 setting up a Community regime for the control of exports, transfer, brokering and transit	Ministers No. 604, dated August 28, 2003 "On the Approval, in Principle, of the EU Code of Conduct on Arms Exports".	mean:
	of dual-use items" and Council Common decision 2008/944/CFSP of 8 December 2008 defining common rules governing control of exports of military technology and equipment.		a) Negotiating or arranging transactions that may involve the transfer of controlled items from a third country to any other third
	Decision of the Council of Ministers No. 31 of 22.01.2020 "On organization, functioning and status		country; or
	of State Export Control Authority, the procedure on sharing information and gathering opinions with other Institutions involved in international transfer of controlled goods, and the procedures defining the issues of state guarantees and controls".		b) Who buy, sell or arrange the transfer of such items that are located in a third country to any other third country.
	Decision no. 658, dated 29.7.2015 "For determining procedures for the granting of licenses for		Auxiliary services shall not be considered brokers'

manufacture, disability and repair of weapons".

Decision of the Council of Ministers No. 604, dated August 28, 2003 "On the Approval, in Principle, of the EU Code of Conduct on Arms Exports".

DCM no. 33, dated 22.01.2020 "On the approval of the National Strategy on Nonproliferation of Weapons of Mass Destructions (WMD) and its Action Plan". services.

Auxiliary services include

transportation, financial

services, insurance or reinsurance, and advertising

or promotion.

National Legislation

Bosnia and Herzegovina

State

Law on control of foreign trade in weapons, military equipment and special-use goods ("Official Gazette of BiH" No. 53/16).

Book of rules on keeping the register of operators of foreign trade in weapons, military equipment and special-use goods ("Official Gazette of BiH" No. 68/17).

Book of rules on the design and contents of documents for foreign trade in weapons, military equipment and special-use goods ("Official Gazette of BiH" No. 68/17).

Instruction on the requirements and procedure for issuing documents for foreign trade in weapons, military equipment and special-use goods("Official Gazette of BiH" No. 69/17).

Guidelines on Conducting Oversight of Legal Entities and Individuals that Have Been Licensed or Registered for the Performance of International Transfers of Goods from the Control Lists ("Official Gazette of BiH" No. 28/10).

EU Council Common Position 2008/944/CFSP of 8 December 2008, Defining Common Rules Governing Control of Exports of Military Technology and Equipment ("Official Gazette of BiH" No. 30/10).

Common Military List ("Official Gazette of BiH" No. 64/19).

List of Dual-Use Goods ("Official Gazette of BiH" No. 64/19).

List of Special-Use Goods ("Official Gazette of BiH" No. 25/17).

EU Code of Conduct/ EU Common Position Brokering Provisions

The Law has been harmonized with the:

EU Council Common Position 2008/944/CFSP dated 8.12.2008, Defining Common Rules Governing Control of Exports of Military Technology and Equipment.

Common Position 2003/468/CFSP on the Control of Arms Brokering.

EU Council Joint Action 2000/401/CFSP Concerning the Control of Technical Assistance Related to Certain Military End-Uses.

Standards established by the UN SC Resolution 1540 on the Prevention of Proliferation of Weapons of Mass Destruction. The Law has been harmonized with the Common Position of the Council of Europe on the Controls of Arms Brokering.

State National Legislation

Montenegro

Law on Foreign Trade in Arms and Military Equipment ("Official Journal of Montenegro", No. 40/16 from 30 Jun 2016).

Decision on establishing National Control List of Weapons and Military Equipment ("Official Journal of Montenegro", No. 69/18 from 25 October 2018).

Rulebook on the Contents and records form of the Foreign Trade of controlled goods ("Official Journal of Montenegro", No. 60/16 from 23 September 2016).

Rulebook forms of applications permits and other documents for the external trade of controlled goods ("Official Journal of Montenegro", No. 51/16 from 04 August 2016).

Rulebook on the Application Form for Registration in the Register of Persons Who Can Perform Foreign Trade in Controlled Goods and the Content and Manner of Keeping the Register ("Official Journal of Montenegro", No. 51/16 from 04 August 2016).

EU Code of Conduct/EU Common Position

In May 2008 the Montenegrin Ministry of Interior officially informed the European Commission of its intention to observe all the criteria of the EU Code of Conduct in its procedures of control of exports of weapons, military equipment and dual-use goods.

In February 2009 the Ministry of Economic Development officially informed the European Commission that the Republic of Montenegro will observe the Council's Common Position 2008/944/CFSP.

In addition, the criteria of EU Code of Conduct have been incorporated in the Law on Foreign Trade in Arms and Military Equipment (Articles 22, 23 and 24.).

Common Position 2003/468/CFSP on the Control of Arms Brokering.

EU Council Joint Action 2000/401/ CFSP Concerning the Control of Technical Assistance Related to Certain Military End-Uses.

Brokering Provisions

The Law has been harmonized with the Common Position of the Council of Europe on the Controls of Arms Brokering.

State	National Legislation	EU Code of Conduct/EU Common Position	Brokering Provisions
North Macedonia	Law on Weapons ("Official Gazette of R. N. Macedonia "No. 7/05, 47/06, 42/07, 86/08, 72/10, 142/10, 158/11, 119/13, 164/13), 152/2015, 193/2015 and 55/2016 and 97/2018. Law on Production and Trade of Weapons and Military Equipment (Official Gazette of R.M., No.54/02, 84/07, 161/09, 145/10, 119/13, 164/13, 41/14, 192/15, and 39/16.	The amendments and supplements on the Law on Weapons adopted in May 2018, encompassed the provisions from the Commission Implementing Regulation (EU) 2015/2403 of 15 December 2015 establishing common guidelines on deactivation standards and techniques for ensuring that deactivated firearms are rendered irreversibly inoperable.	Law on Weapons ("Official Gazette of the Republic of Macedonia", No. 119/2013).

State	National Legislation	EU Code of Conduct/EU Common Position	Brokering Provisions
Serbia	Law on export and import of Arms and Military Equipment (entered into force in October 2014).	Fully harmonized.	Included.
	Decision on establishing National Control List of Arms and Military Equipment ("Official Gazette RoS no. 38/19).		
	Rulebook on Register of Persons Licensed to Conduct Export and Import of Arms and Military Equipment, Brokering Activities and Technical Assistance ("Official Gazette RoS", no. 96/18).		
	Rulebook on the application form for the issuance of license, license form and other forms of documents accompanying export and import of arms and military equipment ("Official Gazette RoS", no. 96/18).		
	Rulebook on the specific security checks. ("Official Gazette RoS", no. 96/18).		

5 TABLE OF REGIONAL ACTIVITIES IN WHICH STATES PARTICIPATED DURING 2019⁽⁶⁾

Event Location, Host Country & Date	Participants	State or Organization Supporting the Activity	Description of the Activity
Yerevan, Armenia, 27-28 March 2019	Serbia, Bosnia and Herzegovina	BAFA	Cross-Regional Workshop for Eastern Europe and Caucasus
Riga, Latvia, 14-16 May 2019	Albania, Bosnia and Herzegovina, Montenegro, Serbia	Control Arms	Central and Eastern European Regional Training on the Gender-based Violence (GBV) Criteria in the Arms Trade Treaty (ATT)
Brussels, Belgium, 3 July 2019	Albania, Bosnia and Herzegovina, Montenegro, North Macedonia, Serbia	EU P2P	EU - Western Balkans Export Control Dialogue by DG TRADE
Porvoo, Finland, 19-23 August 2019	Albania, Bosnia and Herzegovina, Montenegro, North Macedonia, Serbia	EU P2P	EU P2P Summer University on Strategic Trade Controls
Sarajevo, Bosnia and Herzegovina, 2-3 October 2019	Albania, Bosnia and Herzegovina, Montenegro, North Macedonia, Serbia	BAFA	Cross-Regional Workshop for South Eastern Europe and Eastern Europe
Edinburgh, Scotland, 22-24 October 2019	Albania, Bosnia and Herzegovina, Montenegro, North Macedonia, Serbia	EXBS	16th International Strategic Trade Controls and Border Security Conference

⁶ The table only includes activities related to conventional arms export controls in which at least two states in the region participated.

6 TABLE SHOWING INTERNET ADDRESSES AND CONTACT DETAILS OF NATIONAL AUTHORITIES RESPONSIBLE FOR ARMS EXPORT CONTROL

State	Institution	Contact Details	Website
Albania	State Export Control Authority	Address: Rr. "Skënderbej", Pall, 4 Kati V 1000 Tiranë Tel/Fax: +355 4 2416 096 E-mail: info_akshe@mod.gov.al	www.akshe.gov.al
Bosnia and Herzegovina	Ministry of Foreign Trade and Economic Relations	Address: Musala 9 71000 Sarajevo Tel: +387 33 220 546 Fax: +387 33 220 091 E-mail: dragisa.mekic@mvteo.gov.ba	www.mvteo.gov.ba
	Ministry of Defence	Address: Hamdije Kreševljakovića 98 71000 Sarajevo Tel: +387 33 286 545	www.mod.gov.ba
	Ministry of Foreign Affairs	Address: Musala 2 71000 Sarajevo Tel: +387 33 281 100	www.mfa.gov.ba
	Ministry of Security	Address: Trg BiH 2 71000 Sarajevo Tel: +387 33 213 623	www.msb.gov.ba
Montenegro	Ministry of Economy	Address: Rimski trg 45 81000 Podgorica Tel: +382 20 482 294 Fax: +382 20 234 576	www.mek.gov.me
	Ministry of Defence	Address: Jovana Tomasevica 29 81000 Podgorica Tel: + 382 20 483 297 Fax: +382 20 483 261	www.mod.gov.me
	Ministry of Interior Affairs	Address: Bulevar Svetog Petra Cetinjskog 22 81000 Podgorica Tel: + 382 20 481 801 Fax: +382 20 227 325	www.mup.gov.me
	Ministry of Foreign Affairs and European Integration	Address: Stanka Dragojevića 2 81000 Podgorica Tel: + 382 20 244 413 Fax: +382 20 225 702	www.mvp.gov.me

State	Institution	Contact Details	Website
North Macedonia	Ministry of Interior	Address: Dimce Mircev 9 1000 Skopje	www.moi.gov.mk
	Ministry of Foreign Affairs	Address: Filip II Macedonian Boulevard 7 1000 Skopje	www.mfa.gov.mk
	Ministry of Economy	Address: Jurij Gagarin 15 1000 Skopje	www.economy.gov.mk
Serbia ⁷	Ministry of Trade, Tourism and Telecommunications	Address: Nemanjina 26 11000 Belgrade Tel: +381 11 2642 115	www.mtt.gov.rs

⁷ In the process of deciding on the request, the competent ministry obtains an approval from the Ministry of Foreign Affairs, the Ministry of Defence, the Ministry of Interior and the Security Information Agency.

NOTES

CIP - Каталогизација у публикацији Народна библиотека Србије, Београд

339.564:623.44(100)"2019"(083.41)

REGIONAL Report on Arms Exports in 2019 / [editor Nenad Bošković]. - Beograd : UNDP SEESAC, 2021 (Beograd : Cicero). -72 str. : tabele, graf. prikazi ; 30 cm

Tiraž 100. - Napomene uz tekst.

ISBN 978-86-7728-312-4

а) Оружје -- Извоз -- 2019 -- Статистика

COBISS.SR-ID 47325449

www.seesac.org