







REGIONAL REPORT

ON ARMS EXPORTS IN 2018



REGIONAL REPORTON ARMS EXPORTS IN 2018

The South Eastern and Eastern Europe Clearinghouse for the Control of Small Arms and Light Weapons (SEESAC) has a mandate from the United Nations Development Programme (UNDP) and the Regional Cooperation Council (RCC) to support all national and international stakeholders by strengthening national and regional capacity to control and reduce the proliferation and misuse of small arms and light weapons, and thus contribute to enhanced stability, security and development in South Eastern and Eastern Europe.

For further information contact:

Head of SEESAC Bulevar Zorana Đinđića 64 11000 Belgrade Serbia

Tel: +381 11 415 5300 Fax: +381 11 415 5499 www.seesac.org

Regional Report on Arms Exports in 2018

Acknowledgements

We would like to express our gratitude to the national authorities responsible for arms exports control in Albania, Bosnia and Herzegovina, Montenegro, North Macedonia and Serbia, who have made this report possible. The publication of the Regional Report on Arms Exports in 2018 was facilitated by the contribution of the European Union, through the EU Council Decision (CFSP) 2019/2111 in Support of SEESAC Disarmament and Arms Control Activities in South-East Europe reducing the threat of illicit small arms and light weapons and their ammunition adopted within the framework of the EU Strategy to Combat Illicit Accumulation and Trafficking of SALW and their Ammunition.

© SEESAC 2020 - All rights reserved ISBN: 978-86-7728-291-2

Printed by:

Cicero d.o.o. Jovana Žujovića 8 11000 Beograd, Serbia

Circulation: 100 copies

Editor: Nenad Bošković, SEESAC Programme Associate

This publication has been produced with the financial assistance of the European Union. The views expressed herein can in no way be taken to reflect the official opinion of the European Union, the United Nations Development Programme, or the Regional Cooperation Council. The designations employed and the presentation of material in this publication do not imply the expression of any opinion whatsoever on the part of the European Union, the United Nations Development Programme, or the Regional Cooperation Council, concerning the legal status of any country, territory or area or of its authorities or armed groups, or concerning the delimitation of its frontiers or boundaries.

INTRODUCTION



The decision to produce the regional annual report on arms exports for South East Europe was made in July 2009 in Montenegro, at the "Conference on a Regional Report on Arms Exports" facilitated by SEESAC. On this occasion, representatives of Albania, Bosnia and Herzegovina, Montenegro, North Macedonia and Serbia agreed on a methodology and committed to publish their arms exports data in a joint publication. Following, the first report was published in December 2009. In 2012, Croatia began contributing its data as well, making the *Annual Report on Arms Exports in 2010* first six-state effort.

The participating states had, at that time, already been producing national reports that contained detailed information on their respective arms exports. Since 2007, with the support of SEESAC, thirty-nine (39) of these reports have been translated into English language and printed. The national reports should remain the primary source of information on each country's arms exports.

The production of a regional annual report on arms exports is intended to help to consolidate the gains in transparency that have already been made in the region, while also demonstrating an ability and willingness to uphold the commitments associated with the Council Common Position 2008/944/CFSP, defining common rules governing control of exports of military technology and equipment. By contributing to confidence building, through regional cooperation, the Report perfectly aligns with the core purpose of the Arms Trade Treaty (ATT), which all five states are a party to. The report is a practical example of successful cooperation within the framework of the Regional Co-operation Council (RCC).

The present report contains detailed information on conventional arms exports of Albania, Bosnia and Herzegovina, Montenegro, North Macedonia and Serbia during 2018. A single, unified method for data collection and reporting has been used by all five participating countries and it includes the number and value of all arms export licenses issued in 2018, as well as the value of all exports which were realized based on those licenses, regardless of whether the utilization took place in 2018 or 2019.

Furthermore, the report contains data on transfers to United Nations-mandated or other international missions, key national legislation governing arms transfers, details of regional activities in which at least two states in the region have participated, and contact information for different ministries tasked with controlling transfers of conventional weapons.

While Croatia partook in the compilation of four Regional Reports on Arms Exports covering years 2010 through 2013, following its accession to the European Union on 1 July 2013, Croatia began contributing its data to the EU's Annual Report on Arms Exports instead. Furthermore, starting with the report covering year 2014, Croatia is listed under the European Union countries.

The publication of the Regional Report on Arms Exports in 2018 was made possible by the contribution of the European Union, through the EU Council Decision (CFSP) 2019/2111 in Support of SEESAC Disarmament and Arms Control Activities in South-East Europe reducing the threat of illicit small arms and light weapons and their ammunition adopted within the framework of the EU Strategy to Combat Illicit Accumulation and Trafficking of SALW and their Ammunition.

CONTENTS



ANNEXES

I. BRIEF DESCRIPTION OF EU COMMON MILITARY LIST CATEGORIES	9
II. TABLES SETTING OUT EXPORTS WORLDWIDE, PER DESTINATION AND PER REGION	10
Exports Worldwide	11
Exports Per Destination	11
Exports Per Region	11
Central America and the Caribbean (Antigua and Barbuda, Bahamas, Barbados, Belize, Costa Rica, Cuba, Dominica, Dominican Republic, El Salvador, Grenada, Guatemala, Haiti, Honduras, Jamaica, Mexico, Nicaragua, Panama, Saint Kitts and Nevis, Saint Lucia, Saint Vincent and Grenadines, Trinidad and Tobago)	36
Central Asia (Kazakhstan, Kyrgyzstan, Tajikistan, Turkmenistan, Uzbekistan)	37
European Union (Austria, Belgium, Bulgaria, Croatia, Cyprus, Czech Republic, Denmark, Denmark (Greenland), Denmark (Faeroes), Estonia, Finland, France, France (French Polynesia), France (Mayotte), France (New Caledonia), Germany, Greece, Hungary, Ireland, Italy, Latvia, Lithuania, Luxembourg, Malta, Netherlands, Netherlands (Aruba), Netherlands (Netherlands Antilles), Poland, Portugal, Romania, Slovakia, Slovenia, Spain, Sweden, United Kingdom, United Kingdom (Bermuda), United Kingdom (Cayman Islands), United Kingdom (Channel Islands), United Kingdom (Gibraltar), United Kingdom (St Helena), United Kingdom (Turcs and Caicos Islands)	38
Middle East (Bahrain, Egypt, Iran, Iraq, Israel, Jordan, Kuwait, Lebanon, Oman, Palestinian controlled territories, Qatar, Saudi Arabia, Syria, United Arab Emirates, Yemen)	40
North Africa (Algeria, Libya, Morocco, Tunisia)	42
North America (Canada, United States)	43

	orth East Asia hina (Mainland), China (Hong Kong), China (Macao), Korea (Democratic People's Republic of), Korea	
	epublic of), Japan, Mongolia, Taiwan)	44
(Aı	ceania ustralia, Fiji, Kiribati, Marshall Islands, Micronesia (Fed. States of), Nauru, New Zealand, Palau, Papua ew Guinea, Samoa, Solomon Islands, Tonga, Tuvalu, Vanuatu)	45
(Al Lie	her European Destinations Ibania, Andorra, Armenia, Azerbaijan, Belarus, Bosnia and Herzegovina, Georgia, Holy See, Iceland, echtenstein, Kosovo*, Republic of Moldova, Monaco, Montenegro, North Macedonia, Norway, Russian ederation, Serbia, St Marino, Switzerland, Turkey, Ukraine)	46
(Aı	outh America rgentina, Bolivia, Brazil, Chile, Colombia, Ecuador, Guyana, Paraguay, eru, Suriname, Uruguay, Venezuela)	48
	outh Asia fghanistan, Bangladesh, Bhutan, India, Maldives, Nepal, Pakistan, Sri Lanka)	50
(Bı	outh East Asia runei, Cambodia, Indonesia, Laos, Malaysia, Myanmar, Philippines, ngapore, Thailand, Timor Leste, Vietnam)	52
(Ai Ch Eri Ma To	ub-Saharan Africa ngola, Benin, Botswana, Burkina Faso, Burundi, Cameroon, Cape Verde, Central African Republic, nad, Comoros, Congo (Republic of), Congo (Democratic Republic of), Djibouti, Equatorial Guinea, itrea, Ethiopia, Gabon, Gambia, Ghana, Guinea, Guinea-Bissau, Ivory Coast, Kenya, Lesotho, Liberia, adagascar, Malawi, Mali, Mauritania, Mauritius, Mozambique, Namibia, Niger, Nigeria, Rwanda, Sao ome and Principe, Senegal, Seychelles, Sierra Leone, Somalia, South Africa, Sudan, South Sudan, vaziland, Tanzania, Togo, Uganda, Zambia, Zimbabwe)	54
III.	TABLE SHOWING EXPORTS TO UNITED NATIONS-MANDATED OR OTHER INTERNATIONAL MISSIONS IN 2018	56
IV.	INFORMATION ON NATIONAL LEGISLATION RELEVANT TO ARMS EXPORT CONTROL	57
V.	TABLE OF REGIONAL ACTIVITIES, WHICH STATES PARTICIPATED IN DURING 2018	61
VI.	TABLE SHOWING INTERNET ADDRESSES AND CONTACT DETAILS OF NATIONAL AUTHORITIES RESPONSIBLE FOR ARMS EXPORT CONTROL	62
*	For the United Nations Development Programme, references to Kosovo shall be understood to be in the context of Security Council resolution 1244 (1999). For the European Union, this designation is without prejudice to positions on status, and is in line with UNISCR 1244/1999 and the IC LOpinion on the Kosovo declaration of independence.	

ANNEXES



The information on Conventional Arms Exports by Albania, Bosnia and Herzegovina, Montenegro, North Macedonia and Serbia based on the licenses issued in the period from 1 January to 31 December 2018. The attached tables contain the following information:

- I. BRIEF DESCRIPTION OF EU COMMON MILITARY LIST CATEGORIES
- II. TABLES SETTING OUT EXPORTS WORLDWIDE, PER DESTINATION AND PER REGION

 Figures are broken down by state, and where possible by EU Common Military List category, where (a)

 = number of licenses issued. (b) = value of licenses issued in Euros and (c) = the value of arms exports

= number of licenses issued, (b) = value of licenses issued in Euros and (c) = the value of arms exports in Euros (1) (2) (3) (4)

- III. TABLE SHOWING EXPORTS TO UNITED NATIONS-MANDATED OR OTHER INTERNATIONAL MISSIONS IN 2018
- IV. INFORMATION ON NATIONAL LEGISLATION RELEVANT TO ARMS EXPORT CONTROL
- V. TABLE OF REGIONAL ACTIVITIES WHICH STATES PARTICIPATED IN DURING 2018
- VI. TABLE SHOWING INTERNET ADDRESSES AND CONTACT DETAILS OF NATIONAL AUTHORITIES RESPONSIBLE FOR ARMS EXPORT CONTROL

The Annual Report of the Republic of Serbia includes, inter alia, data on arms exports broken down by export destination – i.e. the country of the buyer, together with the data on the end-user country - while agreed method in the Regional Report is to have data broken down only by end-user country. For this reason, data from the annual report of the Republic of Serbia may be different from the data published in the Regional Report on Arms Exports.

The Republic of Serbia's national regulations allow for situations where a number of different products, which may cover a range of different control categories, are attached to one license. Such transfers have been marked with a single asterisk (*).

4 Concerning Montenegro:

Montenegro's national regulations allow for situation where a number of different products, which may cover a range of different control categories, are attached to one license. Such transfers have been marked with two asterisks (**).

In many cases, transfers of controlled goods may pass through two or more states covered by this report before being delivered to their final destination. For this reason, there is likely to be a considerable amount of 'double counting' in this report, with the same transfer being reported multiple times by different states. The report should not, therefore, be used to generate an estimate of the combined value of the region's arms exports.

² To make the table more readable, nil values are omitted, and empty rows deleted.

³ Concerning the Republic of Serbia:

BRIEF DESCRIPTION OF EU COMMON MILITARY LIST CATEGORIES FOR 2018⁽⁵⁾



As adopted by the Council on 26 February 2018 (CFSP 2018/C 098/01)

- ML1 Smooth-bore weapons with a calibre of less than 20 mm, other arms and automatic weapons with a calibre of 12.7 mm (calibre 0.50 inches) or less and accessories and specially designed components therefor
- ML2 Smooth-bore weapons with a calibre of 20 mm or more, other weapons or armament with a calibre greater than 12.7 mm (calibre 0.50 inches), projectors and accessories, and specially designed components therefor
- ML3 Ammunition and fuze setting devices, and specially designed components therefor
- ML4 Bombs, torpedoes, rockets, missiles, other explosive devices and charges and related equipment and accessories, and specially designed components therefor
- ML5 Fire control, and related alerting and warning equipment, and related systems, test and alignment and countermeasure equipment, specially designed for military use, and specially designed components and accessories therefor
- ML6 Ground vehicles and components
- ML7 Chemical agents, "biological agents", "riot control agents", radioactive materials, related equipment, components and materials
- ML8 'Energetic materials', and related substances
- ML9 Vessels of war (surface or underwater), special naval equipment, accessories, components and other surface vessels
- ML10 'Aircraft', 'lighter-than-air vehicles', 'Unmanned Aerial Vehicles' ('UAVs'), aero-engines and 'aircraft' equipment, related equipment and components, specially designed or modified for military use
- ML11 Electronic equipment, 'spacecraft' and components, not specified elsewhere on the EU Common Military List
- ML12 High velocity kinetic energy weapon systems and related equipment, and specially designed components therefor
- ML13 Armoured or protective equipment, constructions and components
- ML14 'Specialised equipment for military training' or for simulating military scenarios, simulators specially designed for training in the use of any firearm or weapon specified by ML1 or ML2, and specially designed components and accessories therefor
- ML15 Imaging or countermeasure equipment, specially designed for military use, and specially designed components and accessories therefor
- ML16 Forgings, castings and other unfinished products, specially designed for items specified by ML1 to ML4, ML6, ML9, ML10, ML12 or ML19
- ML17 Miscellaneous equipment, materials and 'libraries', and specially designed components therefor
- ML18 'Production' equipment and components
- ML19 Directed Energy Weapon (DEW) systems, related or countermeasure equipment and test models, and specially designed components therefor
- ML20 Cryogenic and 'superconductive' equipment, and specially designed components and accessories therefor
- ML21 'Software'
- ML22 'Technology'

⁵ Full description of the military list categories as adopted by the Council on 26 February 2018 (CFSP 2018/C 098/01) can be found on https://www.seesac.org/f/docs/SALW-Resources/EU-Common-Military-List-2018.pdf

2 TABLES SETTING OUT EXPORTS PER DESTINATION, PER REGION AND WORLDWIDE

ARMS EXPORTS WORLDWIDE IN 2018

Albania			ML 1	ML 2	ML 3	ML 4	ML 5	ML 6	ML 7	ML 8	ML 9
Bosnia and Herzagovina	Albania	а	1		3	2					
Bosnia and Herzegovina a		b	2 074 096		948 376	837 000					_
Herzegovina		С	1 098 992		934 530	638 352					
Montenegro** 1 1 2 4 4 13 3 3 13 3 6 75 3 3 1 13 7 3 3 9 9 9 9 9 9 9 9			17	00	140		7	0			
Montenegro** 3	Herzegovina										
Montenegro** a											
B 6 202 386							341 537	/3 909	-		
North Macedonia a	Montenegro**										
North Macedonia Service Serbia* Serbia										-	
Serbia* a 95 14 159 30 1 2 3 3 45	N. d. M	_	1 393 539	74 844						1 264 820	7 500
Serbia* a 95	North Macedonia										
Serbia* a 95		_									
Description	Serbia*		95	14			1	2		45	
C 67 568 132 46 221 358 226 667 170 23 587 619 3 222 388 2 425 365 416 499 26 206 432 381 000 TOTAL PER ML Category a 124 38 330 57 8 11 4 47 2 b 103 352 386 69 578 826 593 067 612 52 725 714 5 713 379 4 623 884 426 008 46 296 394 688 500 c 70 548 069 49 985 402 343 182 619 30 818 139 3 563 925 2 499 274 425 999 27 471 252 388 500 ML 10											381 000
TOTAL PER ML category a											
Category	TOTAL PER MI		07 000 102	10 221 000	220 007 170	20 007 013	0 222 000	2 120 000	110 133	20 200 102	001 000
ML 10		а	124	38	330	57	8	11	4	47	2
ML 10		b	103 352 386	69 578 826	593 067 612	52 725 714	5 713 379	4 623 884	426 008	46 296 394	688 500
ML 10		С	70 548 069		343 182 619	30 818 139	3 563 925	2 499 274	425 999	27 471 252	388 500
Albania a 2										1	
Bosnia and Herzegovina a 2 2 1 1 1 213 213 213 214 215			ML 10	ML 11	ML 13	ML 15	ML 16	ML 18	ML 21	ML 22	
Serbia and Herzegovina Response Respon	Albania	а	2								8
Serbia and Herzegovina Response Respon		b	93 346								3 952 818
Bosnia and Herzegovina a 2 1 1 213 b 4 072 105 000 15 117 232 974 593 c 350 105 000 15 049 118 458 377 Montenegro** a 16 1 51 b 2 039 237 400 51 586 17 589 114 c 1 801 262 400 27 283 8 401 982 North Macedonia a 2 4 604 327 c 5 4 604 327 4 604 327 Serbia* a 2 1 7 4 7 1 3 374 b 417 745 3 439 960 252 845 3 232 045 17 635 672 1 106 956 14 197 364 659 943 195 TOTAL PER ML category a 20 1 9 4 1 8 1 4 212 481 919 064 047		С	93 346								
b 4072 105 000 15 117 232 974 593 Montenegro** a 16 1 51 b 2 039 237 400 51 586 17 589 114 c 1 801 262 400 27 283 8 401 982 North Macedonia a 2 23 4 604 327 b b 4 604 327 4 604 327 Serbia* a 2 1 7 4 7 1 3 374 b 417 745 3 439 960 252 845 3 232 045 17 635 672 1 106 956 14 197 364 659 943 195 TOTAL PER ML category a 20 1 9 4 1 8 1 4 669 b 2 550 328 3 439 960 256 917 3 232 445 51 586 17 740 672 1 106 956 14 212 481 919 064 047		а			2			1		1	213
Montenegro** a 16 350 105 000 15 049 118 458 377 Montenegro** a 16 1 51 b 2 039 237 400 51 586 17 589 114 c 1 801 262 400 27 283 8 401 982 North Macedonia a 23 4 604 327 c 4 604 327 4 604 327 Serbia* a 2 1 7 4 7 1 3 374 b 417 745 3 439 960 252 845 3 232 045 17 635 672 1 106 956 14 197 364 659 943 195 TOTAL PER ML category a 20 1 9 4 1 8 1 4 669 b 2 550 328 3 439 960 256 917 3 232 445 51 586 17 740 672 1 106 956 14 212 481 919 064 047					4 072			105 000			
Montenegro** a 16 1 51 b 2 039 237 400 51 586 17 589 114 c 1 801 262 400 27 283 8 401 982 North Macedonia a 23 b 4 604 327 4 604 327 c 4 604 327 4 604 327 Serbia* a 2 1 7 4 7 1 3 374 b 417 745 3 439 960 252 845 3 232 045 17 635 672 1 106 956 14 197 364 659 943 195 c 118 364 822 510 225 030 3 033 182 12 398 980 1 106 956 856 515 415 257 501 TOTAL PER ML category a 20 1 9 4 1 8 1 4 669 b 2 550 328 3 439 960 256 917 3 232 445 51 586 17 740 672 1 106 956 14 212 481 919 064 047											
b 2 039 237 400 51 586 17 589 114 c 1801 262 400 27 283 8 401 982 North Macedonia a 23 4 604 327 c 4 604 327 4 604 327 Serbia* a 2 1 7 4 7 1 3 374 b 417 745 3 439 960 252 845 3 232 045 17 635 672 1 106 956 14 197 364 659 943 195 c 118 364 822 510 225 030 3 033 182 12 398 980 1 106 956 856 515 415 257 501 TOTAL PER ML category a 2 2 3 439 960 256 917 3 232 445 51 586 17 740 672 1 106 956 14 212 481 919 064 047	Montenegro**		16				1	.00000		10015	
North Macedonia a 400 27 283 8 401 982 North Macedonia a 23 b 4 604 327 c 4 604 327 Serbia* a 2 1 7 4 7 1 3 374 b 417 745 3 439 960 252 845 3 232 045 17 635 672 1 106 956 14 197 364 659 943 195 c 118 364 822 510 225 030 3 033 182 12 398 980 1 106 956 856 515 415 257 501 TOTAL PER ML category a 20 1 9 4 1 8 1 4 669 b 2 550 328 3 439 960 256 917 3 232 445 51 586 17 740 672 1 106 956 14 212 481 919 064 047						400					
North Macedonia a											
C 4 604 327 Serbia* a 2 1 7 4 7 1 3 374 b 417 745 3 439 960 252 845 3 232 045 17 635 672 1 106 956 14 197 364 659 943 195 c 118 364 822 510 225 030 3 033 182 12 398 980 1 106 956 856 515 415 257 501 TOTAL PER ML category a 20 1 9 4 1 8 1 4 669 b 2 550 328 3 439 960 256 917 3 232 445 51 586 17 740 672 1 106 956 14 212 481 919 064 047	North Macedonia	Ť	1 001 202			100	27 200				
Serbia* a 2 1 7 4 7 1 3 374 b 417 745 3 439 960 252 845 3 232 045 17 635 672 1 106 956 14 197 364 659 943 195 c 118 364 822 510 225 030 3 033 182 12 398 980 1 106 956 856 515 415 257 501 TOTAL PER ML category a 20 1 9 4 1 8 1 4 669 b 2 550 328 3 439 960 256 917 3 232 445 51 586 17 740 672 1 106 956 14 212 481 919 064 047		b									
b 417 745 3 439 960 252 845 3 232 045 17 635 672 1 106 956 14 197 364 659 943 195 c 118 364 822 510 225 030 3 033 182 12 398 980 1 106 956 856 515 415 257 501 TOTAL PER ML category a 20 1 9 4 1 8 1 4 669 b 2 550 328 3 439 960 256 917 3 232 445 51 586 17 740 672 1 106 956 14 212 481 919 064 047		С									4 604 327
C 118 364 822 510 225 030 3 033 182 12 398 980 1 106 956 856 515 415 257 501 TOTAL PER ML category a 20 1 9 4 1 8 1 4 669 b 2 550 328 3 439 960 256 917 3 232 445 51 586 17 740 672 1 106 956 14 212 481 919 064 047	Serbia*	а	2	1	7	4		7	1	3	374
TOTAL PER ML category a 20 1 9 4 1 8 1 4 669 b 2 550 328 3 439 960 256 917 3 232 445 51 586 17 740 672 1 106 956 14 212 481 919 064 047		b	417 745	3 439 960	252 845	3 232 045		17 635 672	1 106 956	14 197 364	659 943 195
category a 20 1 9 4 1 8 1 4 669 b 2550328 3439960 256917 3232445 51586 17740672 1106956 14212481 919064047		С	118 364	822 510	225 030	3 033 182		12 398 980	1 106 956	856 515	415 257 501
b 2 550 328 3 439 960 256 917 3 232 445 51 586 17 740 672 1 106 956 14 212 481 919 064 047		а	20	1	9	4	1	8	1	4	669
					-		-				
	-	_									

EXPORTS WORLDWIDE



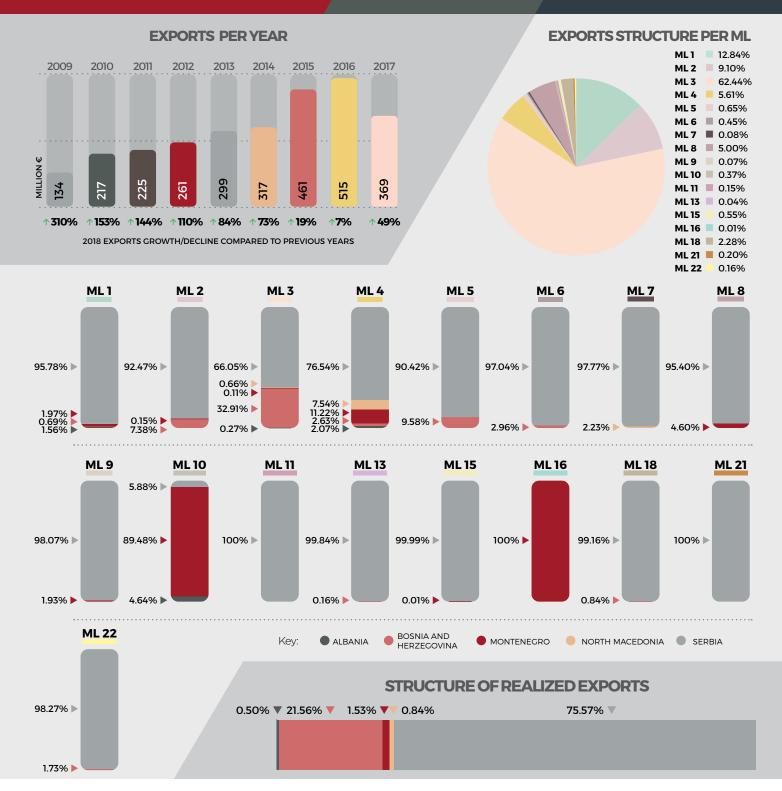
549,487,407€

59.79%

LICENSES **ISSUED**

919,064,047 € - VALUE OF LICENSES ISSUED

OF LICENSES ISSUED WAS USED



ARMS EXPORTS PER DESTINATION IN 2018

		ML 3	ML 4	TOTAL per destination
Bosnia and				
Herzegovina	а	1		1
	b	3 108 000		3 108 000
	С	3 108 000		3 108 000
Montenegro	а		1	1
	b		77 760	77 760
	С		77 760	77 760
Serbia	а	6		6
	b	11 619 582		11 619 582
	С	8 436 584		8 436 584
TOTAL PER ML				
category	а	7	1	8
	b	14 727 582	77 760	14 805 342
	С	11 544 584	77 760	11 622 344

		ML 2	TOTAL per destination
Bosnia and			
Herzegovina	a_	2	2
	b	63 000	63 000
	С	63 000	63 000
TOTAL PER ML			
category	а	2	2
	b	63 000	63 000
	С	63 000	63 000

		ML 1	ML 18	TOTAL per destination
Serbia	а	1	5	6
	b	47 560	17 548 482	17 596 042
	С	47 560	12 347 870	12 395 430
TOTAL PER ML category	а	1	5	6
	b	47 560	17 548 482	17 596 042
	С	47 560	12 347 870	12 395 430

		ML 2	ML 3	TOTAL per destination
Serbia	а	1	4	5
	b	950 000	5 675 560	6 625 560
	С	950 000	1 568 282	2 518 282
TOTAL PER ML category	а	1	4	5
	b	950 000	5 675 560	6 625 560
	С	950 000	1 568 282	2 518 282

		ML1	TOTAL per destination
Serbia	а	1	1
	b	5 600	5 600
	С	5 600	5 600
TOTAL PER ML category	а	1	1
	b	5 600	5 600
	С	5 600	5 600

		ML 1	ML 2	ML 3	ML 4	ML 5	ML 8	TOTAL per destination
Albania	а	11		11				2
	b	2 074 096		75 330				2 149 426
	С	1 098 992		75 330				1 174 322
Bosnia and								
Herzegovina	a		11		2	1_		4
	b		2 516		6 000	717		9 233
	С		2 516		6 000	717		9 233
Montenegro	а	5						5
	b	929 961						929 961
	С	599 636						599 636
Serbia	а	4		3			1	8
	b	85 898		642 995			17 500	746 393
	С	84 933		641 995			17 500	744 429
TOTAL PER ML								
category	а	10	1	4	2	1_	1_	19
	b	3 089 955	2 516	718 325	6 000	717	17 500	3 835 013
	С	1 783 561	2 516	717 325	6 000	717	17 500	2 527 620

AZERBAIJAN

AUSTRIA

		ML 3	TOTAL per destination
Serbia	а	2	2
	b	964 923	964 923
	С	42 423	42 423
TOTAL PER ML category	а	2	2
	b	964 923	964 923
	С	42 423	42 423

BAHRAIN

		ML 1	ML 13	TOTAL per destination
Serbia	а	1	1	2
	b	12 771	90 000	102 771
	С	12 771	90 000	102 771
TOTAL PER ML				
category	а	1	11	2
	b	12 771	90 000	102 771
	С	12 771	90 000	102 771

BANGLADESH

		ML 1	ML 2	ML 3	ML 21	TOTAL per destination
Serbia	а	3	1	2	1	7
	b	893 322	6 576 941	1 111 875	1 106 956	9 689 095
	С	893 322	6 576 941	1 111 875	1 106 956	9 689 095
TOTAL PER ML category	а	3	1	2	1	7
	b	893 322	6 576 941	1 111 875	1 106 956	9 689 095
	С	893 322	6 576 941	1 111 875	1 106 956	9 689 095

BELARUS

		ML 1	ML 4	TOTAL per destination
Serbia	а	2	1	3
	b	97 193	622 786	719 979
	С	92 496		92 496
TOTAL PER ML category	а	2	1	3
	b	97 193	622 786	719 979
	С	92 496		92 496

		ML3	ML 8	TOTAL per destination
Bosnia and Herzegovina	а	2		2
	b	50 872		50 872
	С	5 102		5 102
Serbia	а	12	1	13
	b	21 878 912	89 460	21 968 372
	С	6 593 196	89 460	6 682 656
TOTAL PER ML category	а	14	1	15
	b	21 929 784	89 460	22 019 244
	С	6 598 298	89 460	6 687 758

		ML 1	ML 3	ML 6	ML 8	ML 18	TOTAL per destination
Montenegro	а	2	1				3
	b	189 500	7 200				196 700
	С	189 500	7 200				196 700
Serbia	а	10	6	1	8	2	27
	b	798 321	902 135	7 425	7 458 500	84 390	9 250 771
	С	228 722	533 410	7 425	5 160 699	48 310	5 978 565
TOTAL PER ML			,				
category	а	12	7	11	8	2	30
	b	987 821	909 335	7 425	7 458 500	84 390	9 447 471
	С	418 222	540 610	7 425	5 160 699	48 310	6 175 265

		ML 4	ML 10	TOTAL per destination
Montenegro	а		2	2
	b		18 420	18 420
	С		18 420	18 420
Serbia	а	2		2
	b	43 885		43 885
	С	43 885		43 885
TOTAL PER ML				
category	а	2	2	4
	b	43 885	18 420	62 305
	С	43 885	18 420	62 305

		ML1	ML 3	ML 4	ML 5	ML 8	TOTAL per destination
Albania	а		2	2			4
	b		873 046	837 000			1 710 046
	С		859 200	638 352			1 497 552
Bosnia and Herzegovina	а		1		2		3
	b		18 340		113 280		131 620
	С		18 340		113 280		131 620
North Macedonia	а			3			3
	b			1 399 288			1 399 288
	С			1 399 288			1 399 288
Serbia	а	1	4	3		14	22
	b	15 397	1 390 395	1 355 000		19 628 375	22 389 167
	С	15 397	1 198 395	952 248		13 083 075	15 249 115
TOTAL PER ML				,			
category	а	11	7	88	2	14	32
	b	15 397	2 281 781	3 591 288	113 280	19 628 375	25 630 121
	С	15 397	2 075 935	2 989 888	113 280	13 083 075	18 277 575

14

SURKINA FASO

		ML 1	ML 3	TOTAL per destination
Serbia	а	3	2	5
	b	3 158 909	928 699	4 087 608
	С	3 158 909	780 000	3 938 909
TOTAL PER ML category	а	3	2	5
	b	3 158 909	928 699	4 087 608
	С	3 158 909	780 000	3 938 909

CAMEROON

		ML 1	ML 3	ML 4	TOTAL per destination
Serbia*	а	1		1	2
	b	21 662 500	3 855 000	9 909 166	35 426 666
	С	5 600 000	645 000	6 601 666	12 846 666
TOTAL PER ML category	а	1		1	2
	b	21 662 500	3 855 000	9 909 166	35 426 666
	С	5 600 000	645 000	6 601 666	12 846 666

CANADA

		ML 1	ML 3	TOTAL per destination
Bosnia and Herzegovina	а		2	2
Ticizegovina	b		68 255	68 255
	С		68 255	68 255
Serbia	а	1		1
	b	171 118		171 118
	С	171 118		171 118
TOTAL PER ML category	а	1	2	3
	b	171 118	68 255	239 373
	С	171 118	68 255	239 373

U V H V

		ML 1	TOTAL per destination
Bosnia and			
Herzegovina	а	1	1
	b	20 652	20 652
	С		
Serbia	а	1	1
	b	22 392	22 392
	С	·	
TOTAL PER ML			
category	а	2	2
	b	43 044	43 044
	С		

ц <u>Т</u>

		ML 3	TOTAL per destination
Bosnia and Herzegovina	а	3	3
	b	87 445	87 445
	С	46 716	46 716
Serbia	а	2	2
	b	874 700	874 700
	С	874 700	874 700
TOTAL PER ML category	а	5	5
	b	962 145	962 145
	С	921 416	921 416

CHINA MAINIMAND)

		ML 1	ML 3	TOTAL per destination
Serbia*	а	1	2	3
	b	107 859	537 786	645 645
	С	74 205	537 786	611 991
TOTAL PER ML				
category	а	1	2	3
	b	107 859	537 786	645 645
	С	74 205	537 786	611 991

COLOMBIA

		ML 13	TOTAL per destination
Serbia	а	1	1
	b	22 532	22 532
	С	22 532	22 532
TOTAL PER ML			
category	а	1	1
	b	22 532	22 532
·	С	22 532	22 532

CONGO DEMOCRATIC REPUBLIC OF)

		ML 1	ML 3	ML 6	TOTAL per destination
Serbia*	а		1		1
	b	74 175	682 004	74 612	830 790
	С	74 175	682 004	74 612	830 790
TOTAL PER ML category	а		1		1
	b	74 175	682 004	74 612	830 790
	С	74 175	682 004	74 612	830 790

		ML 1	TOTAL per destination
Serbia	а	2	2
	b	1 305 668	1 305 668
	С	735 662	735 662
TOTAL PER ML category	а	2	2
	b	1 305 668	1 305 668
	С	735 662	735 662

CYPRUS

1	
C)
<u> </u>	í
<u>۳</u>)
Ճ	
Щ	ļ
_	ì
Ċ)
片	1
7	١.

		ML 1	ML 2	ML 3	ML 4	ML 6	ML 8
Bosnia and Herzegovina	а		1	5		7	
	b		1 550	1 651 750		66 304	
	С		1 550	1 496 500		66 304	
Montenegro	а				1		
	b				34 600		
	С			·	34 600	·	
Serbia*	а	4		2			1
	b	152 895		160 252			98 000
	С	43 458		60 061			48 000
TOTAL PER ML							
category	а	4	1	7	1	7	1
	b	152 895	1 550	1 812 002	34 600	66 304	98 000
	C	43 458	1 550	1 556 561	34 600	66.304	48 000

		ML 10	TOTAL per destination
Bosnia and			·
Herzegovina	а		13
	b		1 719 604
	С		1 564 354
Montenegro	а	1	2
	b	22 906	57 506
	С	22 906	57 506
Serbia	а		7
	b	·	411 147
	С		151 519
TOTAL PER ML			_
category	а	1	22
	b	22 906	2 188 257
	С	22 906	1 773 379

		ML 2	ML 4	ML 5	ML 6	ML 11	ML 22	TOTAL per destination
Serbia*	а	1	1					2
	b	31 054 371	1 668 800	4 298 907	3 828 111	2 535 352	654 720	44 040 260
	С	15 805 648	1 668 800	2 149 453	1 914 055	227 680		21 765 637
TOTAL PER ML								
category	а	1	1					2
	b	31 054 371	1 668 800	4 298 907	3 828 111	2 535 352	654 720	44 040 260
	С	15 805 648	1 668 800	2 149 453	1 914 055	227 680		21 765 637

		ML 1	ML 2	ML 3	TOTAL per destination
Bosnia and					
Herzegovina	а		1	4	5
	b		24 402	983 438	1 007 840
	С		24 402	66 802	91 204
Serbia	а	2	2	3	7
	b	20 316	42 522	2 221 815	2 284 653
	С	3 475	42 522	1 118 369	1 164 366
TOTAL PER ML					
category	а	2	3	7	12
	b	20 316	66 924	3 205 253	3 292 493
	С	3 475	66 924	1 185 171	1 255 570

		ML 3	TOTAL per destination
Bosnia and Herzegovina	а	2	2
	b	738 900	738 900
	С	611 169	611 169
Serbia	а	1	1
	b	62 750	62 750
	С	62 750	62 750
TOTAL PER ML category	а	3	3
	b	801 650	801 650
	С	673 919	673 919

		ML 3	TOTAL per destination
Serbia	а	1	1
	b	187 886	187 886
	С	187 886	187 886
TOTAL PER ML category	а	1	1
	b	187 886	187 886
·		107 006	107 006

		ML 1	ML 3	ML 4	ML 7	ML 15	ML 22	TOTAL per destination
Bosnia and Herzegovina	а		5				1	6
	b	812	19 310 253				15 117	19 326 182
	С	812	19 310 253				15 049	19 326 114
Serbia*	а		2		2	1	1	6
	b	1 068 009	6 656 117	232 670	396 871	2 624	12 489 841	20 846 132
	С	1 068 009	6 656 117	232 670	396 862	2 624	650 189	9 006 471
TOTAL PER ML category	а		7		2	1	2	12
	b	1 068 821	25 966 370	232 670	396 871	2 624	12 504 958	40 172 314
	С	1 068 821	25 966 370	232 670	396 862	2 624	665 238	28 332 585

		ML 3	TOTAL per destination
Serbia	а	1	1
	b	423 834	423 834
	С	423 834	423 834
TOTAL PER ML category	а	1	1
	b	423 834	423 834
	С	423 834	423 834

		ML 15	TOTAL per destination
Albania			1
			84 346
			84 346
Bosnia and			
Herzegovina	а		2
	b		13 170
	С		13 170
Montenegro	а		2
	b		5 815
	С		5 815
Serbia*	а	2	7
	b	193 600	2 750 271
	С	193 600	2 292 021
TOTAL PER ML			
category	а	2	12
	b	193 600	2 853 602
	С	193 600	2 395 352
		•	•

		ML 1	ML 3	TOTAL per destination
Bosnia and				
Herzegovina	а	2	1	3
	b	53 000	22	53 022
	С	53 000	22	53 022
Montenegro	а	2		2
	b	3 900 805		3 900 805
	С	6 655		6 655
Serbia	а	5	1	6
	b	227 896	18 246 284	18 474 180
	С	164 121	2 440 786	2 604 907
TOTAL PER ML				
category	а	9	2	11
	b	4 181 701	18 246 306	22 428 007
	С	223 776	2 440 808	2 664 584

		ML 1	TOTAL per destination
Serbia	а	1	1
	b	1 399 520	1 399 520
	С		
TOTAL PER ML category	а	1	1
	b	1 399 520	1 399 520
	С		

		ML3	TOTAL per destination
Bosnia and Herzegovina	а	1	1
	b	12 304	12 304
	С		
Serbia	а	1	1
	b	56 640	56 640
	С		
TOTAL PER ML category	а	2	2
	b	68 944	68 944
	С		

		ML 3	TOTAL per destination
Bosnia and Herzegovina	а	1	1
	b	180 175	180 175
	С	180 175	180 175
TOTAL PER ML category	а	1	1
	b	180 175	180 175
	С	180 175	180 175

		ML 1	ML 3	ML 8	TOTAL per destination
Bosnia and Herzegovina	a		4		4
Tierzegovina			· · · · · · · · · · · · · · · · · · ·		
	b		315 385		315 385
	С		302 785		302 785
Serbia	а	1	1	2	3
	b	84	14 548	130 130	144 678
	С		693	130	823
TOTAL PER ML					
category	а	1	5	2	7
	b	84	329 933	130 130	460 063
	С		303 478	130	303 608

		ML 4	ML 13	TOTAL per destination
Bosnia and Herzegovina			2	2
			4 072	4 072
			350	350
North Macedonia	а	1		1
	b	960		960
	С	960		960
TOTAL PER ML category	а	1	2	3
	b	960	4 072	5 032
	С	960	350	1 310

		ML 2	ML 3	ML 4	ML 10	TOTAL per destination
Bosnia and			0			0
Herzegovina	a		2			2
	b		322 000			322 000
	С		157 750			157 750
Montenegro**	а			2	1	3
	b		9 000	242 899	42 338	294 237
	С		9 000	242 899	42 338	294 237
Serbia*	а	2	9			11
	b	3 289 060	5 431 275			8 720 335
	С	3 289 060	5 431 275			8 720 335
TOTAL PER ML						
category	а	2	11	2	1	16
	b	3 289 060	5 762 275	242 899	42 338	9 336 572
·		3 289 060	5 598 025	242 899	42 338	9 172 322

		ML 1	ML 3	ML 9	ML 15	TOTAL per destination
Bosnia and						
Herzegovina	а		11			1
	b		2 118 194			2 118 194
	С		2 118 194			2 118 194
Montenegro**	а	,		1		1
	b			7 500	400	7 900
	С			7 500	400	7 900
Serbia	а	1				1
	b	3 490 053				3 490 053
	С	3 490 053				3 490 053
TOTAL PER ML						
category	а	1	1	1		3
<u> </u>	b	3 490 053	2 118 194	7 500	400	5 616 147
	С	3 490 053	2 118 194	7 500	400	5 616 147

ISRAEL

		ML 3	ML 4	TOTAL per destination
Bosnia and Herzegovina	а	1		1
	b	292 000		292 000
	С	70 820		70 820
North Macedonia	а		2	2
	b		905 500	905 500
	С		905 500	905 500
Serbia	а	1		1
	b	197 114		197 114
	С	197 114		197 114
TOTAL PER ML				
category	а	2	2	4
	b	489 114	905 500	1 394 614
	С	267 934	905 500	1 173 434

		ML3	ML 10	TOTAL per destination
Albania	а		1	1
	b		9 000	9 000
	С		9 000	9 000
Bosnia and				
Herzegovina	а	1		1
	b	180		180
	С	180		180
Serbia	а	2		2
	b	7 272 695		7 272 695
	С	1 071 295		1 071 295
TOTAL PER ML				
category	а	3	1	4
	b	7 272 875	9 000	7 281 875
	С	1 071 475	9 000	1 080 475

		ML 3	TOTAL per destination
Bosnia and Herzegovina		1	1
		1 347 500	1 347 500
		2 695	2 695
Serbia	а	1	1
	b	30 615	30 615
	С	30 615	30 615
TOTAL PER ML category	а	2	2
	b	1 378 115	1 378 115
	С	33 310	33 310

		ML 3	ML 4	ML 8	ML 13	TOTAL per destination
Bosnia and		1				
Herzegovina	a	l l				I
	b	105 108				105 108
	С	105 108				105 108
Serbia	а	1	1	1	3	6
	b	3 796	173 900	141 264	120 184	439 144
	С	3 796	122 650	141 264	92 368	360 079
TOTAL PER ML						
category	а	2	11	11	3	7
	b	108 904	173 900	141 264	120 184	544 252
	С	108 904	122 650	141 264	92 368	465 187

		ML 1	ML 2	ML 3	TOTAL per destination
Bosnia and				0	
Herzegovina	a			2	
	b			2 757 200	2 757 200
	С			2 757 200	2 757 200
Serbia	а	1	1	2	4
	b	472 338	4 600	774 628	1 251 566
	С	472 338	4 600	774 628	1 251 566
TOTAL PER ML					
category	а	1	1	4	6
	b	472 338	4 600	3 531 828	4 008 766
	С	472 338	4 600	3 531 828	4 008 766

1	_
*	5
尸	<u>c</u>
뜻	α
Q	ü
Y	ă

		ML 1	TOTAL per destination
Serbia	а	1	1
	b	2 300	2 300
	С	2 300	2 300
TOTAL PER ML category	а	1	1
	b	2 300	2 300
·	С	2 300	2 300

LEBANON

		ML 4	ML 13	TOTAL per destination
Serbia	а	1	1	2
	b	2 886 510	13 394	2 899 904
	С	2 886 510	13 394	2 899 904
TOTAL PER ML category	а	1	1	2
	b	2 886 510	13 394	2 899 904
	С	2 886 510	13 394	2 899 904

LITHUANIA

		ML 3	TOTAL per destination
Bosnia and Herzegovina	а	1	1
	b	153 610	153 610
	С	94 530	94 530
TOTAL PER ML category	а	1	1
	b	153 610	153 610
	С	94 530	94 530

MALAYSIA

		ML3	ML 8	ML 10	TOTAL per destination
Bosnia and Herzegovina	а	1			1
	b	61 595			61 595
	С	60 295			60 295
Montenegro	а			1	1
	b			2 069	2 069
	С			2 069	2 069
Serbia	а		1		1
	b		28 400		28 400
	С		28 400		28 400
TOTAL PER ML					
category	а	1	1	1_	3
	b	61 595	28 400	2 069	92 064
	С	60 295	28 400	2 069	90 764

		ML 1	ML 3	ML 4	ML 8	TOTAL per destination
Bosnia and Herzegovina	а	2	2			4
	b	910 150	932 638			1 842 788
	С	99 327	4 065			103 392
Serbia*	а	2	3	4	2	11
	b	200	420 937	97 009	86 153	604 298
	С		62 468	97 009	52 139	211 615
TOTAL PER ML					-	45
category	a	4	5	4	2	15
	b	910 350	1 353 575	97 009	86 153	2 447 086
	С	99 327	66 533	97 009	52 139	315 007

		ML 3	TOTAL per destination
Bosnia and			
Herzegovina	а	2	2
	b	1 090 000	1 090 000
	С	1 090 000	1 090 000
TOTAL PER ML		_	
category	а	2	2
	b	1 090 000	1 090 000
	С	1 090 000	1 090 000

		ML 1	TOTAL per destination
Serbia	а	1	1
	b	6 000	6 000
	С	6 000	6 000
TOTAL PER ML category	а	1	1
	b	6 000	6 000
	С	6 000	6 000

		ML 1	ML 2	ML 5	TOTAL per destination
Serbia*	а	1	1		2
	b	16 707	2 200 960	820 930	3 038 597
	С	16 707	2 200 960	820 930	3 038 597
TOTAL PER ML					
category	а	1	1		2
	b	16 707	2 200 960	820 930	3 038 597
	С	16 707	2 200 960	820 930	3 038 597

		ML 3	TOTAL per destination
Serbia	а	1	1
	b	535 000	535 000
	С		
TOTAL PER ML category	а	1	1
	b	535 000	535 000
	С		

NETHERLANDS

		ML 1	TOTAL per destination
Serbia	а	1	1
	b	40 585	40 585
	С	29 510	29 510
TOTAL PER ML category	а	1	1
	b	40 585	40 585
	С	29 510	29 510

NEW ZEALAND

		ML 1	TOTAL per destination
Serbia	а	3	3
	b	17 820	17 820
	С	16 092	16 092
TOTAL PER ML category	а	3	3
	b	17 820	17 820
	С	16 092	16 092

NIGERIA

		ML3	TOTAL per destination
Serbia	а	2	2
	b	1 638 569	1 638 569
	С	1 638 569	1 638 569
TOTAL PER ML category	а	2	2
	b	1 638 569	1 638 569
	С	1 638 569	1 638 569

NORWAY

Bosnia and Herzegovina a 1
neizegovilla a
b 950 9
c 950 99
Serbia a 2
b 104 150 104 1
c 104150 1041s
TOTAL PER ML
category a 3
b 105 100 105 10
<u>c 105 100 105 1</u>

		ML 1	ML3	TOTAL per destination
Bosnia and Herzegovina	а		2	2
	b		2 226 040	2 226 040
	С		1 612 200	1 612 200
Serbia	а	1		1
	b	2 011 810		2 011 810
	С	2 011 810		2 011 810
TOTAL PER ML category	а	1	2	3
	b	2 011 810	2 226 040	4 237 850
	С	2 011 810	1 612 200	3 624 010

		ML3	ML 4	ML 10	TOTAL per destination
Bosnia and					
Herzegovina	а	3			3
	b	2 274			2 274
	С	973			973
Montenegro**	а		1	1	2
	b	38 000	799 650	32 077	869 727
	С	38 000	5 331	32 077	75 408
TOTAL PER ML					
category	а	3	1	11	5
	b	40 274	799 650	32 077	872 001
	C	38 973	5 331	32 077	76 381

		ML 10	TOTAL per destination
Serbia	а	1	1
	b	394 945	394 945
	С	118 364	118 364
TOTAL PER ML category	а	1	1
	b	394 945	394 945
	С	118 364	118 364

		ML 3	TOTAL per destination
Bosnia and Herzegovina	а	2	2
	b	2 102 360	2 102 360
	С	169 670	169 670
Serbia	а	1	1
	b	306 390	306 390
	С	306 390	306 390
TOTAL PER ML category	а	3	3
	b	2 408 750	2 408 750
	С	476 060	476 060

		ML3	ML 6	ML 10	TOTAL per destination
Bosnia and		_	_		
Herzegovina	a	3	1		4
	b	76 531	165 000		241 531
	С	70 586			70 586
Montenegro	а	1		3	4
	b	12 900		261 083	273 983
	С	12 900		259 083	271 983
North Macedonia		1			1
		390			390
		390			390
Serbia	а	1			1
	b	1 833 000			1 833 000
	С	1 833 000			1 833 000
TOTAL PER ML			,		
category	а	6	1	3	10
	b	1 922 821	165 000	261 083	2 348 904
	С	1 916 876		259 083	2 175 959

		ML3	TOTAL per destination
Bosnia and			
Herzegovina	а	1	1
	b	619 850	619 850
	С	619 850	619 850
TOTAL PER ML			
category	а	1	1
	b	619 850	619 850
	С	619 850	619 850

REPUBLIC OF MOLDOVA

		ML 3	TOTAL per destination
Bosnia and			
Herzegovina	а	1	1
	b	497 471	497 471
	С	497 471	497 471
TOTAL PER ML			
category	а	1	1
	b	497 471	497 471
	С	497 471	497 471

		ML 3	ML 4	ML 7	ML 8	TOTAL per destination
Bosnia and Herzegovina		7	1			8
		932 016 719 406	979 200 482 100			1 911 216 1 201 506
North Macedonia	а		1	1		2
	b		18 155	9 500		27 655
	С		18 155	9 500		27 655
Serbia*	а	6	2		7	15
	b	4 063 542	640 714		7 380 916	12 085 173
	С	2 251 842	291 664		4 764 321	7 307 827
TOTAL PER ML						
category	а	13	4	1_	7	25
	b	4 995 558	1 638 069	9 500	7 380 916	14 024 044
	С	2 971 248	791 919	9 500	4 764 321	8 536 988

		ML 1	ML3	ML 8	ML 10	TOTAL per destination
Serbia	а	6	1	1	1	9
	b	511 383	296 405	148 125	22 800	978 713
	С	295 883	296 405	148 125		740 413
TOTAL PER ML category	а	6	1	1	1	9
	b	511 383	296 405	148 125	22 800	978 713
•	С	295 883	296 405	148 125		740 413

		ML 1	ML 2	ML 3	ML 4	TOTAL per destination
Bosnia and Herzegovina	а			5		5
	b			59 279 229		59 279 229
	С			51 344 347		51 344 347
Montenegro	а				1	1_
	b				120 000	120 000
	С					
Serbia*	а	8	1	29	3	40
	b	23 332 246	2 369 335	81 353 788	2 458 694	109 514 063
	С	16 738 224	2 369 335	71 910 219	1 850 778	92 868 555
TOTAL PER ML						
category	а	8	1	34	4	46
	b	23 332 246	2 369 335	140 633 017	2 578 694	168 913 292
	С	16 738 224	2 369 335	123 254 566	1 850 778	144 212 902

		ML 3	ML 18	TOTAL per destination
Serbia*	а	2		2
	b	67 204	2 800	70 004
	С	67 204	2 800	70 004
TOTAL PER ML category	а	2		2
	b	67 204	2 800	70 004
	С	67 204	2 800	70 004

	l
_	
7	
ם	
Ľ	
Ц	
A	ı

		ML 9	ML 10	ML 16	ML 18	TOTAL per destination
Bosnia and						
Herzegovina	а				1	27
	b				105 000	21 431 943
	С				105 000	5 653 426
Montenegro	а	1	1	1		10
	b	300 000	411 424	51 586		4 890 776
	С		411 424	27 283		2 664 213
TOTAL PER ML						
category	а	1	1	1	1	38
	b	300 000	411 424	51 586	105 000	26 324 293
	С		411 424	27 283	105 000	8 319 213

SINGAPORE

		ML 8	TOTAL per destination
Serbia	а	1	1
	b	28 400	28 400
	С	28 400	28 400
TOTAL PER ML category	а	1	1
	b	28 400	28 400
	С	28 400	28 400

4	
\mathbf{Z}	
⋖	
6	
SL	
0)	

		ML 3	ML 4	ML 8	TOTAL per destination
Bosnia and Herzegovina	а	6			6
Herzegovilla					
	b	281 464			281 464
	С	133 241			133 241
North Macedonia	а	10			10
	b	2 073 659			2 073 659
	С	2 073 659			2 073 659
Serbia	а	4	1	1	6
	b	426 454	316 800	105 590	848 844
	С	426 454	316 800	105 590	848 844
TOTAL PER ML					_
category	а	20	11	1	22
	b	2 781 577	316 800	105 590	3 203 967
	С	2 633 354	316 800	105 590	3 055 744

4
\sim
×
વ
1
\sim
_
IN.

		ML 1	ML 2	ML 3	ML 4	TOTAL per destination
Bosnia and Herzegovina	а	5		7		12
	b	227 799		1 328 800		1 556 599
	С	5 799		536 718		542 517
Serbia	а		1	1	1	3
	b		102	175 009	60 000	235 111
	С			172 309	60 000	232 309
TOTAL PER ML category	а	5	1	8	1	15
	b	227 799	102	1 503 809	60 000	1 791 710
	С	5 799		709 027	60 000	774 826

		ML 1	TOTAL per destination
Serbia	а	1	1
	b	6 298	6 298
	С		
TOTAL PER ML			
category	а	1	1
	b	6 298	6 298
	С		

		ML 1	ML 3	ML 4	TOTAL per destination
Bosnia and					
Herzegovina	а		6		6
	b		719 046		719 046
	С		335 046		335 046
Serbia	а	1	1	1	3
	b	4 260	164 420	580 635	749 315
	С	4 260	164 420	580 635	749 315
TOTAL PER ML					
category	а	1	7	11	9
	b	4 260	883 466	580 635	1 468 361
	С	4 260	499 466	580 635	1 084 361

		ML 1	ML 3	ML 4	TOTAL per destination
Bosnia and Herzegovina	а		7		7
	b		950 581		950 581
	С		407 951		407 951
Serbia		1	4	1	6
		14 150	753 567	28 500	796 217
		14 150	736 115	28 500	778 765
TOTAL PER ML category	а	1	11	1	13
	b	14 150	1 704 148	28 500	1 746 798
	С	14 150	1 144 066	28 500	1 186 716

		ML 7	TOTAL per destination
Serbia	а	1	1
	b	19 637	19 637
	С	19 637	19 637
TOTAL PER ML category	а	1	1
	b	19 637	19 637
	С	19 637	19 637

Z
⋖
Ω
フ
$I \cap$

		ML 4	TOTAL per destination
Montenegro	а	2	2
	b	35 760	35 760
	С	5 760	5 760
TOTAL PER ML			
category	а	2	2
	b	35 760	35 760
	С	5 760	5 760

SWEDEN

		ML 1	TOTAL per destination
Serbia	а	1	1
	b	23 490	23 490
	С	23 490	23 490
TOTAL PER ML category	а	1	1
	b	23 490	23 490
	С	23 490	23 490

SWITZERLAND

		ML 1	ML 3	TOTAL per destination
Bosnia and			_	
Herzegovina	а	11	5	6
	b	274 260	3 667 930	3 942 190
	С	31 683	1 053 402	1 085 085
Montenegro	а	11		1
	b	48 150		48 150
	С	18 350		18 350
Serbia	а	3		3
	b	66 332		66 332
	С	53 747		53 747
TOTAL PER ML				
category	а	5	5	10
	b	388 742	3 667 930	4 056 672
	С	103 780	1 053 402	1 157 182

THAILAND

		ML 3	TOTAL per destination
Bosnia and			destination
Herzegovina	а	2	2
	b	12 135	12 135
	С	12 135	12 135
Serbia	а	2	2
	b	1 589 767	1 589 767
	С	1 589 767	1 589 767
TOTAL PER ML category	а	4	4
	b	1 601 902	1 601 902
	С	1 601 902	1 601 902

TUNISIA

		ML 3	TOTAL per destination
Serbia	а	1	1
	b	520 000	520 000
	С		
TOTAL PER ML category	а	1	1
	b	520 000	520 000
	С		

		ML 2	ML 3	ML 4	ML 8	ML 15	TOTAL per destination
Bosnia and							
Herzegovina	а	2	22	1			25
	b	540 800	19 939 922	320 953			20 801 675
	С	540 800	14 216 424	320 953			15 078 177
Montenegro	а				1		1
	b				11 000		11 000
	С				11 000		11 000
Serbia	а		4	2	1	1	8
	b		4 973 174	486 297	486 000	3 035 821	8 981 292
	С		4 973 174	53 320	486 000	2 836 958	8 349 452
TOTAL PER ML							
category	а	2	26	3	2	1	34
	b	540 800	24 913 096	807 250	497 000	3 035 821	29 793 967
	С	540 800	19 189 598	374 273	497 000	2 836 958	23 438 629

		ML 2	ML 3	ML 4	ML 6	ML 9	ML 11
Bosnia and Herzegovina	а		1				
	b		53 470				
	С						
Serbia*	а	1	1	2	1		
	b	3 511 046	1 530 000	531 618	474 827	381 000	64 300
	С		1 530 000	·	429 273	381 000	64 300
TOTAL PER ML category	а	1	2	2	1		
category	b	3 511 046	1 583 470	531 618	474 827	381 000	64 300
	С		1 530 000		429 273	381 000	64 300

		ML 22	TOTAL per destination
Bosnia and Herzegovina	а		1
	b		53 470
	С		
Serbia*	а	1	6
	b	788 200	7 280 990
	С	155 825	2 560 398
TOTAL PER ML			
category	а	1	7
	b	788 200	7 334 460
	С	155 825	2 560 398

		ML 3	ML 4	ML 10	TOTAL per destination
Montenegro	а	1	1	3	5
	b	1 760 000	2 200 000	1 166 238	5 126 238
	С	236 000	2 200 000	973 623	3 409 623
North Macedonia	а	1			1
	b	54 675			54 675
	С	54 675			54 675
TOTAL PER ML category	а	2	1	3	6
	b	1 814 675	2 200 000	1 166 238	5 180 913
	С	290 675	2 200 000	973 623	3 464 298

		ML 1	ML 2	ML 3	ML 4	ML 5	ML 11	ML 13
Bosnia and				0			'	
Herzegovina	а		2	2				
	b	5 618	2 009 050	1 901 302		44 370		
	С	5 605	2 009 050	1 901 302		44 370		
Montenegro	а				1	'		
	b				644 000			
	С				644 000			
Serbia*	а	5	3	8	1	1	1	1
	b	31 045 110	14 966 992	60 298 591	15 698 520	252 005	840 308	6 735
	С	31 045 110	14 966 992	57 873 359	6 969 520	252 005	530 530	6 735
TOTAL PER ML						'	'	
category	а	6	5	10	2	2	1	1_
	b	31 050 728	16 976 042	62 199 893	16 342 520	296 375	840 308	6 735
	С	31 050 715	16 976 042	59 774 661	7 613 520	296 375	530 530	6 735

		ML 22	TOTAL per
		IVIL ZZ	destination
Bosnia and			
Herzegovina	а		6
	b		3 960 340
	С		3 960 327
Montenegro**	а		1
	b		644 000
	С		644 000
Serbia*	а	1	21
	b	264 603	123 372 863
	С	50 501	111 694 752
TOTAL PER ML			
category	а	1	28
	b	264 603	127 977 203
	С	50 501	116 299 079

		ML 2	ML 3	ML 4	ML 10	TOTAL per destination
Bosnia and						
Herzegovina	а	2		1		3
	b	5 020		522		5 542
	С	2 740		522		3 262
Montenegro	а				1	1
	b				34 947	34 947
	С				34 947	34 947
Serbia			2			2
			1 145 748			1 145 748
			571 503			571 503
TOTAL PER ML						
category	а	2	2	1	1	6
	b	5 020	1 145 748	522	34 947	1 186 237
	С	2 740	571 503	522	34 947	609 712

		ML1	ML 3	ML 4	ML 8	ML 10	TOTAL per destination
Bosnia and Herzegovina	а	4	4				8
	b	291 078	74 647 653				74 938 731
	С	291 078	2 876 496				3 167 574
Montenegro**	а					1	1
	b					43 360	43 360
	С						
Serbia	а	9	3	1	2		15
	b	755 432	101 319 895	830 965	5 629 580		108 535 871
	С	725 924	31 298 274	830 965	67 580		32 922 744
TOTAL PER ML			-				
category	а	13	7	1	2	1	24
	b	1 046 510	175 967 548	830 965	5 629 580	43 360	183 517 962
	С	1 017 002	34 174 770	830 965	67 580		36 090 318

		ML3	ML 4	TOTAL per destination
Serbia	а	1	1	2
	b	6 619 730	5 232 659	11 852 389
	С	6 619 730		6 619 730
TOTAL PER ML category	а	1	1	2
	b	6 619 730	5 232 659	11 852 389
	С	6 619 730		6 619 730

		ML 3	TOTAL per destination
Bosnia and Herzegovina	а	1	1
	b	262 000	262 000
	С	262 000	262 000
TOTAL PER ML category	а	1	1
	b	262 000	262 000
	С	262 000	262 000



ARMS EXPORTS PER REGION IN 2018

ARMS EXPORTS PER REGION IN 2018

EXPORTS TO

CENTRAL AMERICA AND THE CARIBBEAN



180,175 €

180,175 € - VALUE OF LICENSES ISSUED

100%

OF LICENSES ISSUED WAS USED

↓1

LICENSE ISSUED FOR CENTRAL AMERICA AND THE CARIBBEAN

EXPORTS PER YEAR



2018 EXPORTS GROWTH/DECLINE COMPARED TO PREVIOUS YEARS

EXPORTS STRUCTURE PER ML

ML 3 100%



CENTRAL AMERICA AND THE CARIBBEAN

		ML 3	TOTAL per destination
Bosnia and Herzegovina	а	1	1
	b	180 175	180 175
	С	180 175	180 175
TOTAL PER ML category		1	1
	a		
	b	180 175	180 175
	С	180 175	180 175

Kev:



Key:

a = number of licences issued

b = value of licences issued in Euros

c = value of arms exports in Euro

■ ALBANIA BOSNIA AND HERZEGOVINA MONTENEGRO NORTH MACEDONIA SERBIA

STRUCTURE OF REALIZED EXPORTS

100% 🔻

EXPORTS TO CENTRAL ASIA



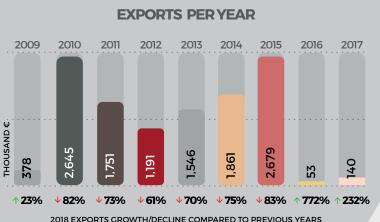
465,187 €

544,252 € - VALUE OF LICENSES ISSUED

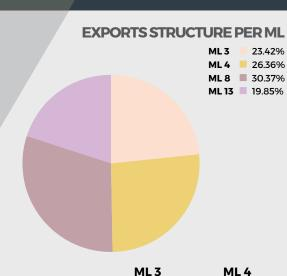
85.47%

OF LICENSES ISSUED WAS USED

ISSUED



2018 EXPORTS GROWTH/DECLINE COMPARED TO PREVIOUS YEARS



3.49% ▶

96.51%

		ML 3	ML 4	ML 8	ML 13	TOTAL per destination
Bosnia and						
Herzegovina	а	1				1
	b	105 108				105 108
	С	105 108				105 108
Serbia*	а	1	1	1	3	6
	b	3 796	173 900	141 264	120 184	439 144
	С	3 796	122 650	141 264	92 368	360 079
TOTAL PER ML						
category	а	2	1	1	3	7
	b	108 904	173 900	141 264	120 184	544 252
	С	108 904	122 650	141 264	92 368	465 187



100%

Key:

CENTRAL ASIA

a = number of licences issued

b = value of licences issued in Euros

c = value of arms exports in Euro



STRUCTURE OF REALIZED EXPORTS

22.59% ▼ **77.41%** ▼

EXPORTS TO EUROPEAN UNION



76,316,785 €

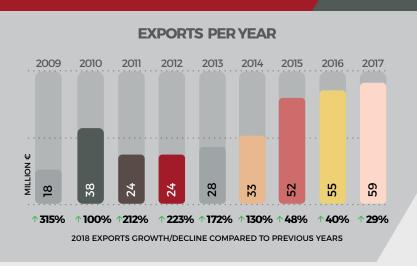
159,842,707 € - VALUE OF LICENSES ISSUED

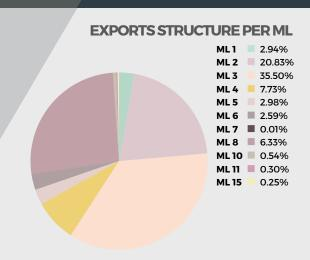
47.74%

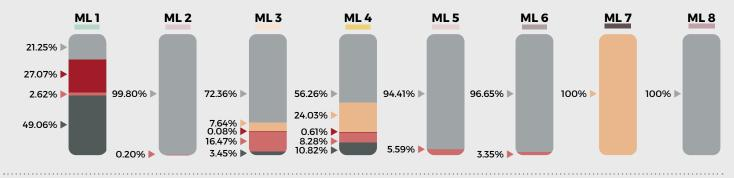
OF LICENSES ISSUED WAS USED

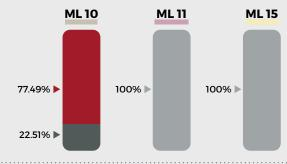
† 236

LICENSES
ISSUED
FOR
EUROPEAN
UNION











STRUCTURE OF REALIZED EXPORTS



Serbia*

category

TOTAL PER ML

а

b

С

b

28

28

416 657

414 657

29 893 971

20 093 826

29 893 971

20 093 826

		ML 1	ML 2	ML 3	ML 4	ML 5	ML 6	ML 7
Albania	а	1		3	2			
	b	2 074 096		948 376	837 000			
	С	1 098 992		934 530	638 352			
Bosnia and Herzegovina	а	7	5	52	4	5	8	
	b	280 799	33 488	7 494 193	985 722	127 167	231 304	
	С	58 799	31 208	4 463 332	488 622	127 167	66 304	
Montenegro**	а	7		11	2			
	b	4 830 766		12 900	36 040			
	С	606 291		12 900	36 040			
North Macedonia	а			11	4			1
	b			2 074 049	1 417 443			9 500
	С			2 074 049	1 417 443			9 500
Serbia*	а	23	4	49	9			
	b	677 998	31 112 295	60 768 439	4 069 814	4 298 907	3 828 111	
	С	475 906	15 863 470	19 602 597	3 318 012	2 149 453	1 914 055	
TOTAL PER ML category	а	38	9	116	21	5	8	1
	b	7 863 659	31 145 783	71 297 957	7 346 019	4 426 074	4 059 415	9 500
	С	2 239 988	15 894 678	27 087 408	5 898 469	2 276 620	1 980 359	9 500
		ML 8	ML 10	ML 11	ML 15	ML 22	TOTAL per destination	
Albania	а		2				8	
	b		93 346				3 952 818	
	С		93 346				2 765 220	
Bosnia and Herzegovina	а						81	
	b						9 152 673	
	С						5 235 432	
Montenegro**			6				5 235 432 16	
Montenegro**	С		6 323 311					
Montenegro**	а						16	
Montenegro** North Macedonia	c a b		323 311				16 5 203 017	
	c a b		323 311				16 5 203 017 976 542	

2 535 352

2 535 352

227 680

227 680

2

193 600

193 600

193 600

193 600

115

236

63 838 599

76 316 785

654 720 138 033 207

654 720 159 842 707

EXPORTS TO MIDDLE EAST



302,913,990 €

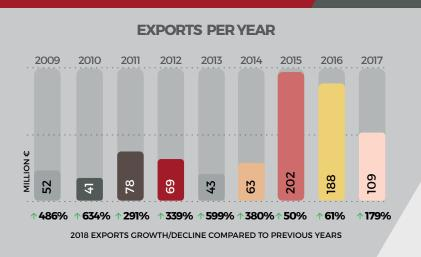
353,312,059 € - VALUE OF LICENSES ISSUED

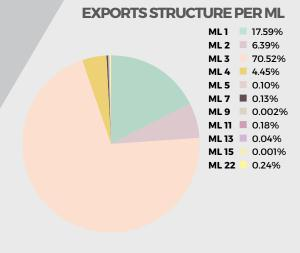
85.74%

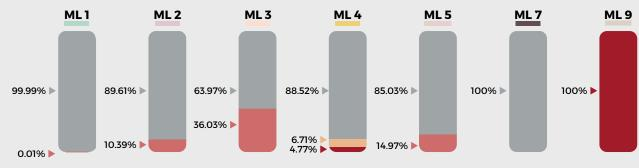
OF LICENSES ISSUED WAS USED

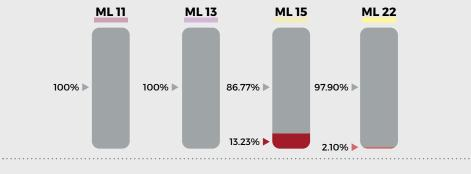
† 103

LICENSES
ISSUED
FOR
MIDDLE
FAST












STRUCTURE OF REALIZED EXPORTS



ALBANIA

		ML 1	ML 2	ML 3	ML 4	ML 5	ML 7
Bosnia and Herzegovina	а	1	2	18		1	
rierzegovina	<u>a</u> b	6 430	2 009 050	87 094 368		44 370	
	С	6 417	2 009 050	76 979 661		44 370	
Montenegro**	a	0417	2 009 000	70 97 9 00 1	2	44 370	
Wontenegro	<u>u</u>				764 000		
	С				644 000		
North Macedonia	a				2		
TTOTAL MAGGACINA	b				905 500		
	C				905 500		
Serbia*	a	16	4	40	5	1	
	b	60 959 998	17 336 327	148 536 224	21 276 394	252 005	396 871
	C	54 365 976	17 336 327		11 939 478	252 005	396 862
TOTAL PER ML							
category	а	17	6	58	9	2	2
	b	60 966 428	19 345 377	235 630 592	22 945 894	296 375	396 871
	С	54 372 393	19 345 377	213 647 084	13 488 978	296 375	396 862
		ML 9	ML 11	ML 13	ML 15	ML 22	TOTAL per
Bosnia and							destinatior
Herzegovina	а					1_	23
Herzegovina	a b					1 15 117	
Herzegovina							89 169 335
Herzegovina Montenegro**	b	1				15 117	89 169 335 79 054 547
	b c	1 7 500			400	15 117	89 169 335 79 054 547
Ţ	b c a				400	15 117	89 169 335 79 054 547 3 771 900
Ţ	b c a b	7 500				15 117	89 169 335 79 054 547 3 771 900 651 900
Montenegro**	b c a b	7 500				15 117	89 169 335 79 054 547 3 771 900 651 900
Montenegro**	b c a b c	7 500				15 117	89 169 335 79 054 547 3 771 900 651 900 2 905 500
Montenegro**	b c a b c a b	7 500	1	3		15 117	89 169 335 79 054 547 3 771 900 651 900 2 905 500 905 500
Montenegro** North Macedonia	b c a b c a b c c	7 500	1 840 308	3 110 129	400	15 117 15 049	89 169 335 79 054 547 3 771 900 651 900 2 905 500 905 500
Montenegro** North Macedonia	b c a b c a b c a c	7 500			400	15 117 15 049	89 169 335 79 054 547 3 771 900 651 900 2 905 500 905 500 75 262 465 324
Montenegro** North Macedonia	b c a b c a b c a b c a b	7 500	840 308	110 129	1 2 624	15 117 15 049 2 12 754 444	89 169 335 79 054 547 3 771 900 651 900 2 905 500 905 500 75 262 465 324 222 302 043
Montenegro** North Macedonia Serbia* TOTAL PER ML	b c a b c a b c a b c c	7 500 7 500	840 308 530 530	110 129 110 129	1 2 624 2 624	15 117 15 049 2 12 754 444 700 690	89 169 335 79 054 547 3 771 900 651 900 2 905 500 905 500

EXPORTS TO **NORTH AFRICA**



13,485,430 €

19,206,042 € - VALUE OF LICENSES ISSUED

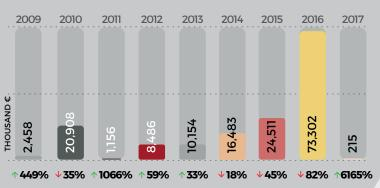
70.21%

OF LICENSES ISSUED WAS USED

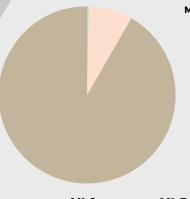
†9

LICENSES ISSUED FOR NORTH AFRICA

EXPORTS PER YEAR



2018 EXPORTS GROWTH/DECLINE COMPARED TO PREVIOUS YEARS



NORTH AFRICA

		ML 1	ML 3	ML 18	TOTAL per destination
Bosnia and					
Herzegovina	а		2		2
	b		1 090 000		1 090 000
	С		1 090 000		1 090 000
Serbia*	а	1	1	5	7
	b	47 560	520 000	17 548 482	18 116 042
	С	47 560		12 347 870	12 395 430
TOTAL PER ML					
category	а	1	3	5	9
	b	47 560	1 610 000	17 548 482	19 206 042
	С	47 560	1 090 000	12 347 870	13 485 430

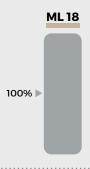


a = number of licences issued

b = value of licences issued in Euros

c = value of arms exports in Euro







STRUCTURE OF REALIZED EXPORTS



EXPORTS TO NORTH AMERICA



36,329,690 €

183,757,335 € - VALUE OF LICENSES ISSUED

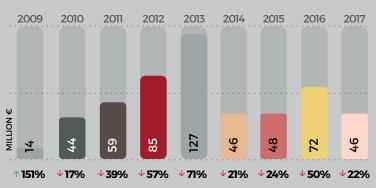
19.77%

OF LICENSES ISSUED WAS USED

+ 27

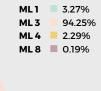
LICENSES ISSUED FOR NORTH AMERICA

EXPORTS PER YEAR



2018 EXPORTS GROWTH/DECLINE COMPARED TO PREVIOUS YEARS

EXPORTS STRUCTURE PER ML



2010 EXPORTS GROWTH/DECLINE COMPARED TO PREVIOUS TEAR.

		ML 1	ML 3	ML 4	ML 8	ML 10	TOTAL per destination
Bosnia and Herzegovina	а	4	6				10
	b	291 078	74 715 908				75 006 986
	С	291 078	2 944 751				3 235 829
Montenegro**	а					1	1
	b					43 360	43 360
	С						
Serbia*	а	10	3	1	2		16
	b	926 549	101 319 895	830 965	5 629 580		108 706 989
	С	897 042	31 298 274	830 965	67 580		33 093 861
TOTAL PER ML							
category	а	14	9	1_	2	1_	27
	b	1 217 627	176 035 803	830 965	5 629 580	43 360	183 757 335
	С	1 188 120	34 243 025	830 965	67 580		36 329 690





Key:

NORTH AMERICA


a = number of licences issued

b = value of licences issued in Euros

c = value of arms exports in Euro



STRUCTURE OF REALIZED EXPORTS



EXPORTS TO NORTH EAST ASIA



614,291€

647,945 € - VALUE OF LICENSES ISSUED

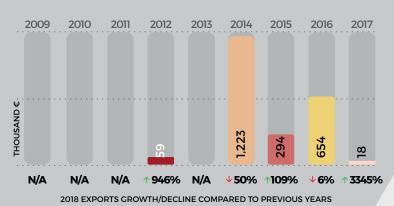
94.81%

OF LICENSES ISSUED WAS USED

† 4

LICENSES ISSUED FOR NORTH EAST ASIA

EXPORTS PER YEAR



EXPORTS STRUCTURE PER ML





		ML 1	ML 3	101AL per destination
Serbia	а	2	2	4
	b	110 159	537 786	647 945
	С	76 505	537 786	614 291
TOTAL PER ML category	а	2	2	4
	b	110 159	537 786	647 945
	С	76 505	537 786	614 291



Kev.

a = number of licences issued

b = value of licences issued in Euros

c = value of arms exports in Euro

ey: • ALBANIA • BOSNIA AND HERZEGOVINA • MONTENEGRO • NORTH MACEDONIA • SERBIA

STRUCTURE OF REALIZED EXPORTS

100% ▼

EXPORTS TO OCEANIA



21,692€

23,420 € - VALUE OF LICENSES ISSUED

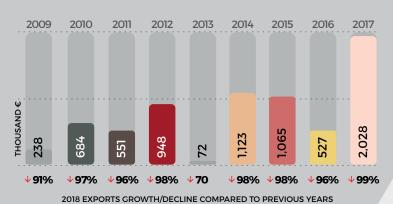
92.62%

OF LICENSES ISSUED WAS USED

+4

LICENSES
ISSUED
FOR

EXPORTS PER YEAR



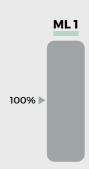
EXPORTS STRUCTURE PER ML





4	4		
	<	T.	
	5	7	
	4	7	
	⋖	1	
	п	7	
	۳	4	
	L)	
	>	≺	
	u	01	

		ML 1	destination
Serbia	а	4	4
	b	23 420	23 420
	С	21 692	21 692
TOTAL PER ML category	а	4	4
	b	23 420	23 420
	С	21 692	21 692



Kev:

a = number of licences issued

b = value of licences issued in Euros

c = value of arms exports in Euro

Key: • ALBANIA • BOSNIA AND MONTENEGRO • NORTH MACEDONIA • SERBIA

STRUCTURE OF REALIZED EXPORTS

100% ▼

EXPORTS TO OTHER EUROPEAN DESTINATIONS

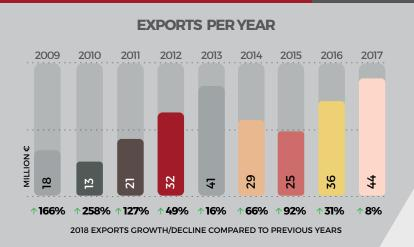
47,423,236 €

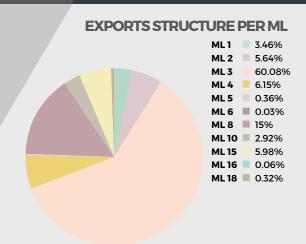
87,712,005 € - VALUE OF LICENSES ISSUED

53.84%

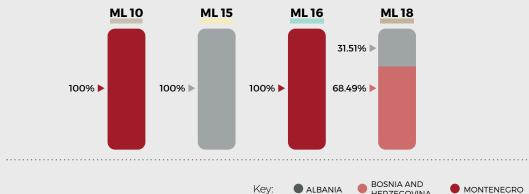
OF LICENSES ISSUED WAS USED

166 LICENSES ISSUED FOR OTHER EUROPEAN DESTINATIONS













47.76% ▼ 13.28% ▼ 0.41% ▼ 38.55% ▼

		ML 1	ML 2	ML 3	ML 4	ML 5	ML 6	ML 8
Bosnia and Herzegovina	а	4	15	45	1	1	1	
	b	1 184 512	2 307 471	44 662 526	320 953	170 000	7 605	
	С	131 112	1 648 942	20 263 539	320 953	170 000	7 605	
Montenegro**	а	4	2	3	3			2
	b	1 371 620	247 589	1 881 507	2 446 900			2 396 000
	С	787 248	74 844	313 744	2 446 900			1 264 820
North Macedonia	а			4				
	b			196 875				
	С			196 875				
Serbia*	а	24	1	25	7		1	12
	b	1 524 661	950 000	13 474 233	1 206 091		7 425	8 178 778
	С	722 079	950 000	7 717 261	150 329		7 425	5 846 963
TOTAL PER ML								
category	а	32	18	77	11	11	2	14
	b	4 080 793	3 505 060	60 215 141	3 973 944	170 000	15 030	10 574 778
	С	1 640 439	2 673 786	28 491 419	2 918 182	170 000	15 030	7 111 783
					· · · · · · · · · · · · · · · · · · ·			

		ML 9	ML 10	ML 15	ML 16	ML 18	TOTAL per destination
Bosnia and							
Herzegovina	a					1_	68_
	b					105 000	48 758 067
	С					105 000	22 647 151
Montenegro**	а	1	4		1		20
	b	300 000	1 577 662		51 586		10 272 864
	С		1 385 047		27 283		6 299 886
North Macedonia	а						4
	b						196 875
	С						196 875
Serbia*	а		1	1		2	74
	b		22 800	3 035 821		84 390	28 484 199
	С			2 836 958		48 310	18 279 324
TOTAL PER ML							
category	а	1	5	1	1	3	166
	b	300 000	1 600 462	3 035 821	51 586	189 390	87 712 005
	С		1 385 047	2 836 958	27 283	153 310	47 423 236

EXPORTS TO SOUTH AMERICA



1,124,618 €

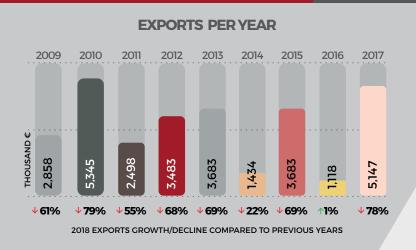
1,441,927 € - VALUE OF LICENSES ISSUED

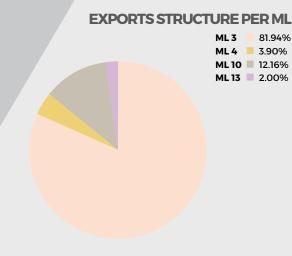
OF LICENSES ISSUED WAS USED

LICENSES ISSUED FOR SOUTH **AMERICA**

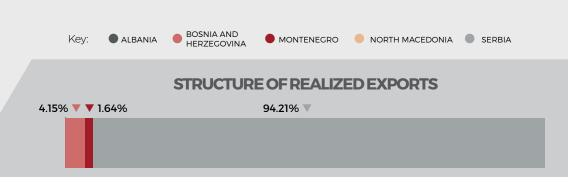
81.94%

3.90%









SOUTH AMERICA

		ML 3	ML 4	ML 10	ML 13	TOTAL per destination
Bosnia and Herzegovina	а	3				3
	b	87 445				87 445
	С	46 716				46 716
Montenegro	а			2		2
	b			18 420		18 420
	С			18 420		18 420
Serbia	а	2	2	1	1	6
	b	874 700	43 885	394 945	22 532	1 336 062
	С	874 700	43 885	118 364	22 532	1 059 482
TOTAL PER ML category	а	5	2	3	1	11
	b	962 145	43 885	413 365	22 532	1 441 927
	С	921 416	43 885	136 784	22 532	1 124 618

EXPORTS TO SOUTH ASIA



21,408,768 €

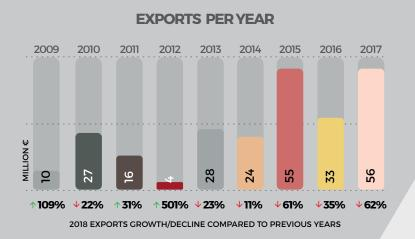
25,391,107 € - VALUE OF LICENSES ISSUED

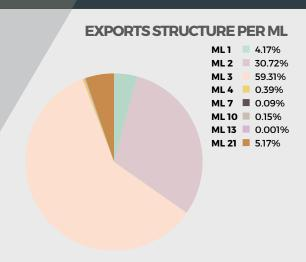
84.32%

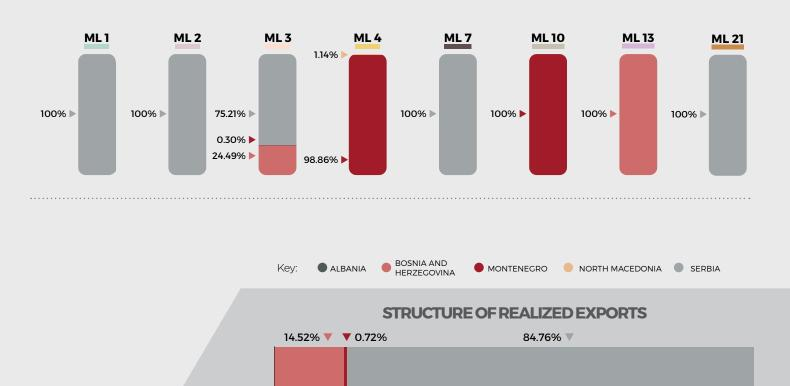
OF LICENSES ISSUED WAS USED

†24

ISSUED FOR SOUTH ASIA







		ML 1	ML 2	ML 3	ML 4	ML 7	ML 10	ML 13
Bosnia and								
Herzegovina	а			4				2
	b			3 110 274				4 072
	С			3 108 973				350
Montenegro**	а				2		1	
	b			38 000	877 410		32 077	
	С			38 000	83 091		32 077	
North Macedonia	а				1			
	b				960			
	С				960			
Serbia*	а	3	1	8		1		
	b	893 322	6 576 941	12 731 457		19 637		
	С	893 322	6 576 941	9 548 460		19 637		
TOTAL PER ML							_	
category	а	3	1	12	3	1	1	2
	b	893 322	6 576 941	15 879 731	878 370	19 637	32 077	4 072
	С	893 322	6 576 941	12 695 433	84 051	19 637	32 077	350

		ML 21	TOTAL per destination
Bosnia and			
Herzegovina	a		6
	b		3 114 346
	С		3 109 323
Montenegro**	а		3
	b		947 487
	С		153 168
North Macedonia	а	·	1
	b		960
	С		960
Serbia*	а	1	14
	b	1 106 956	21 328 314
	С	1 106 956	18 145 317
TOTAL PER ML			
category	а	1	24
	b	1 106 956	25 391 107
	С	1 106 956	21 408 768
·			

EXPORTS TO SOUTH EAST ASIA



21,027,775 €

28,358,674 € - VALUE OF LICENSES ISSUED

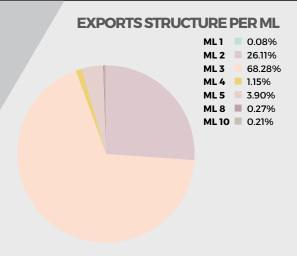
74.15%

OF LICENSES ISSUED WAS USED

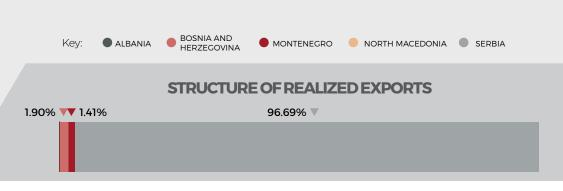
↓ 31

LICENSES ISSUED FOR SOUTH EAST ASIA









		ML 1	ML 2	ML 3	ML 4	ML 5	ML 8
Bosnia and Herzegovina	а			7			
	b			2 498 090			
	С			399 850			
Montenegro**	а				2		
	b			9 000	242 899		
	С			9 000	242 899		
Serbia*	а	1	3	13	1		2
	b	16 707	5 490 020	13 947 162	5 232 659	820 930	56 800
	С	16 707	5 490 020	13 947 162		820 930	56 800
TOTAL PER ML category	а	1	3	20	3		2
	b	16 707	5 490 020	16 454 252	5 475 558	820 930	56 800
	С	16 707	5 490 020	14 356 012	242 899	820 930	56 800

		ML 10	TOTAL per destination
Bosnia and Herzegovina	а		7
Ticizegovilla	a b		2 498 090
	D		
	С		399 850
Montenegro**	а	2	4
	b	44 407	296 306
	С	44 407	296 306
Serbia*	а		20
	b		25 564 278
	С		20 331 619
TOTAL PER ML			
category	а	2	31
	b	44 407	28 358 674
	С	44 407	21 027 775

EXPORTS TO SUB-SAHARAN AFRICA



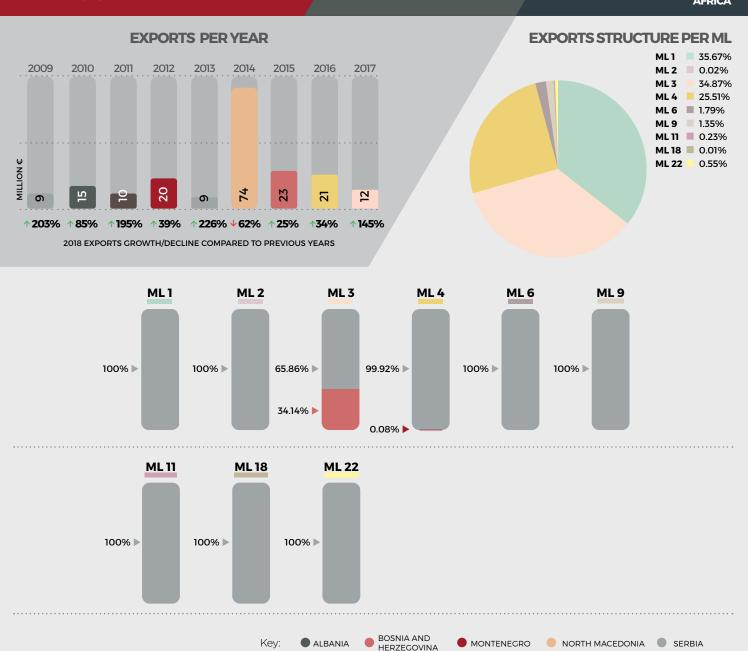
28,175,771 €

58,646,400 € - VALUE OF LICENSES ISSUED

48.04%

OF LICENSES ISSUED WAS USED

LICENSES
ISSUED
FOR
SUB-SAHARAN
AFRICA





11.90% ▼▼ 0.02% 88.08% ▼

		ML 1	ML 2	ML 3	ML 4	ML 6	ML 9	ML 11
Bosnia and Herzegovina	а	1		10				
	b	20 652		3 791 716				
	С			3 354 246			,	
Montenegro**	а				2			
	b				35 760			
	С				5 760			
Serbia*	а	12	2	13	4	1		
	b	28 112 060	3 515 646	10 363 409	11 021 418	549 439	381 000	64 300
	С	10 051 344	4 600	6 469 710	7 182 301	503 884	381 000	64 300
TOTAL PER ML								
category	а	13	2	23	6	1		
	b	28 132 712	3 515 646	14 155 125	11 057 178	549 439	381 000	64 300
	С	10 051 344	4 600	9 823 956	7 188 061	503 884	381 000	64 300

		ML 18	ML 22	TOTAL per destination
Bosnia and				4.4
Herzegovina	a			11
	b			3 812 368
	С			3 354 246
Montenegro**	а			2
	b			35 760
	С			5 760
Serbia*	а		1	33
	b	2 800	788 200	54 798 272
	С	2 800	155 825	24 815 765
TOTAL PER ML				
category	а		1	46
	b	2 800	788 200	58 646 400
	С	2 800	155 825	28 175 771

TABLE SHOWING EXPORTS TO UNITED NATIONS-MANDATED OR OTHER INTERNATIONAL MISSIONS IN 2018

Exporting State	United Nations-Mandated or Other International Missions	Description of Goods
Serbia	EU ATALANTA (Djibouti)	 Smooth-bore weapons with a calibre of less than 20 mm, other arms and automatic weapons with a calibre of 12.7 mm (calibre 0.50 inches) Fire control and related alerting and warning equipment Ammunition and fuzes
	European Union-United Nations Interim Force in Lebanon (UNFIL)	 Ammunition and fuzes Electronic equipment Smooth-bore weapons with a calibre of less than 20 mm, other arms and automatic weapons with a calibre of 12.7 mm (calibre 0.50 inches) Fire control and related alerting and warning equipment Armoured or protective equipment
	PLATINUM LION 18 (Bulgaria)	 Smooth-bore weapons with a calibre of less than 20mm, other arms and automatic weapons with a calibre of 12.7mm (calibre 0.50 inches) Electronic equipment Imaging or countermeasure equipment Armoured or protective equipment Forgings, castings and other unfinished products Ammunition and fuzes
	TANK BIATHLON 2018 (Russian Federation)	Fire control and related alerting and warning equipment Electronic equipment
	THRACIAN SWORD 18 (Bulgaria)	 Ammunition and fuzes Smooth-bore weapons with a calibre of less than 20 mm, other arms and automatic weapons with a calibre of 12.7 mm (calibre 0.50 inches)
	AIR SOLUTION 2018 (Romania)	• Aircrafts, "lighter-than-air vehicles", airplanes, unmanned airborne vehicles
	Combined Resolve XI (Germany)	 Ammunition and fuzes; Smooth-bore weapons with a calibre of less than 20 mm, other arms and automatic weapons with a calibre of 12.7 mm (calibre 0.50 inches); Electronic equipment; Armoured or protective equipment; Bombs, torpedoes, rackets, projectiles and other explosive devices and charges; Fire control and related alerting and warning equipment; Chemical or biological toxic agents (Protective and decontamination equipment)

INFORMATION ON NATIONAL LEGISLATION RELEVANT TO ARMS EXPORT CONTROL

State National Legislation	EU Code of Conduct/ EU Common Position	Brokering Provisions
Albania Law No. 46/2018 dated on 23.07.2018 "On state, international transfer control of military goods and dual-use items and technologies". Law No. 6/2014 dated 30.1.2014 "On the ratification of Arms Trade Treaty". Law No. 74/2014 "On Weapons". Decision of the Council of Ministers No. 91 dated on 26.02.2019 "For the approval of the updated dual use goods and technologies list and military items, object of the state control for international transfers", which fully transpose the list of dualuse goods determined by Annex I of "Commission Delegated Regulation (EU) 2017/2268 of 26 September 2017 amending Council Regulation (EC) No. 428/2009 setting up a Community regime for the control of exports, transfer, brokering and transit of dual-use items" and Council Common decision 2008/944/CFSP of 8 December 2008 defining common rules governing control of exports of military technology and equipment. Decision of the Council of Ministers No. 31 of 22.01.2020 "On organization, functioning and status of State Export Control Authority, the procedure on sharing information and gathering opinions with other Institutions involved in international transfer of controlled goods, and the procedures defining the issues of state guarantees and controls". Decision no. 658, dated 29.7.2015 "For determining procedures for the granting of licenses for manufacture, disability and repair of weapons". Decision of the Council of Ministers No. 604, dated August 28, 2003 "On the Approval, in Principle, of the EU Code of Conduct on Arms Exports". DCM no. 33, dated 22.01.2020 "On the approval of the National Strategy on Nonproliferation of Weapons of Mass Destructions (WMD) and its Action Plan".	Article 12 of the law No. 46/2018 dated on 23.07.2018 "On state, international transfer control of military goods and dual-use items and technologies", incorporate the risk assessment criterias of the EU Council Common decision 2008/944/CFSP of 8 December 2008. Alignment with the Council's Common Position 2008/944/CFSP. Decision of the Council of Ministers No. 604, dated August 28, 2003 "On the Approval, in Principle, of the EU Code of Conduct on Arms Exports".	Brokering Definition in article 2 of the law No. 46/2018 dated on 23.07.2018 "On state, international transfer control of military goods and dual-use items and technologies". Broker shall mean any citizen of Albania wherever located, or, any person or entity physically located within the territory of Albania who performs brokering activities'. Brokering activities shall mean: a) Negotiating or arranging transactions that may involve the transfer of controlled items from a third country; or b) Who buy, sell or arrange the transfer of such items that are located in a third country. Auxiliary services shall not be considered brokers' services. Auxiliary services include transportation, financial services, insurance or reinsurance, and advertising or promotion.

State	National Legislation	EU Code of Conduct/ EU Common Position	Brokering Provisions
Bosnia and Herzegovina	Law on control of foreign trade in weapons, military equipment and special-use goods ("Official Gazette of BiH" No. 53/16). Book of rules on keeping the register of operators of foreign trade in weapons, military equipment and special-use goods ("Official Gazette of BiH" No. 68/17). Book of rules on the design and contents of documents for foreign trade in weapons, military equipment and special-use goods ("Official Gazette of BiH" No. 68/17). Instruction on the requirements and procedure for issuing documents for foreign trade in weapons, military equipment and special-use goods("Official Gazette of BiH" No. 69/17). Guidelines on Conducting Oversight of Legal Entities and Individuals that Have Been Licensed or Registered for the Performance of International Transfers of Goods from the Control Lists ("Official Gazette of BiH" No. 28/10). EU Council Common Position 2008/944/CFSP of 8 December 2008, Defining Common Rules Governing Control of Exports of Military Technology and Equipment ("Official Gazette of BiH" No. 30/10). Common Military List ("Official Gazette of BiH" No. 64/19). List of Dual-Use Goods ("Official Gazette of BiH" No. 64/19). List of Special-Use Goods ("Official Gazette of BiH" No. 25/17).	The Law has been harmonized with the: EU Council Common Position 2008/944/CFSP dated 8.12.2008, Defining Common Rules Governing Control of Exports of Military Technology and Equipment. Common Position 2003/468/CFSP on the Control of Arms Brokering. EU Council Joint Action 2000/401/CFSP Concerning the Control of Technical Assistance Related to Certain Military End-Uses. Standards established by the UN SC Resolution 1540 on the Prevention of Proliferation of Weapons of Mass Destruction.	The Law has been harmonized with the Common Position of the Council of Europe on the Controls of Arms Brokering.

State	National Legislation	EU Code of Conduct/EU Common Position	Brokering Provisions
Montenegro	Law on Foreign Trade in Arms and Military Equipment ("Official Journal of Montenegro", No. 40/16 from 30 Jun 2016).	In May 2008 the Montenegrin Ministry of Interior officially informed the European Commission of its intention to observe all the	The Law has been harmonized with the Common Position of the Council of Europe
	Decision on establishing National Control List of Weapons and Military Equipment ("Official Journal of Montenegro", No. 69/18 from 25	criteria of the EU Code of Conduct in on the	on the Controls of Arms Brokering.
	October 2018). Rulebook on the Contents and records form of the Foreign Trade of controlled goods ("Official Journal of Montenegro", No. 60/16 from 23 September 2016).	In February 2009 the Ministry of Economic Development officially informed the European Commission that the Republic of Montenegro will observe the Council's Common Position 2008/944/CFSP.	
	Rulebook forms of applications permits and other documents for the external trade of controlled goods ("Official Journal of Montenegro", No. 51/16 from 04 August 2016).	In addition, the criteria of EU Code of Conduct have been incorporated in the Law on Foreign Trade in Arms and Military Equipment (Articles 22, 23 and 24.).	
	Rulebook on the Application Form for Registration in the Register of Persons	Common Position 2003/468/CFSP on the Control of Arms Brokering.	
	Who Can Perform Foreign Trade in Controlled Goods and the Content and Manner of Keeping the Register ("Official Journal of Montenegro", No. 51/16 from 04 August 2016).	EU Council Joint Action 2000/401/ CFSP Concerning the Control of Technical Assistance Related to Certain Military End-Uses.	

State	National Legislation	EU Code of Conduct/EU Common Position	Brokering Provisions
North Macedonia	Law on Weapons ("Official Gazette of R. N. Macedonia "No. 7/05, 47/06, 42/07, 86/08, 72/10, 142/10, 158/11, 119/13, 164/13), 152/2015, 193/2015 and 55/2016 and 97/2018. Law on Production and Trade of Weapons and Military Equipment	During 2015 amendments were made to the Law on Weapons in order to provide technical and normative precision to the legal provisions and to provide provisions for compliance with the European Directives.	Law on Weapons ("Official Gazette of the Republic of Macedonia", No. 119/2013).
	Weapons and Military Equipment (Official Gazette of R.M., No.54/02, 84/07, 161/09, 145/10, 119/13, 164/13, 41/14, 192/15, and 39/16.	For this reason, in this Report we refer to the Regulations already mentioned in the 2014 report:	
		"Republic of North Macedonia unilaterally adhered to the European Code of Conduct on Arms Export in November 2004. In June 2010, Republic of North Macedonia complied with the Council Common Position 2008/944 / CFSP of 8 December 2008."	
		The amendments and supplements on the Law on Weapons adopted in May 2018, encompassed the provisions from the Commission Implementing Regulation (EU) 2015/2403 of 15 December 2015 establishing common guidelines on deactivation standards and techniques for ensuring that deactivated firearms are rendered irreversibly inoperable.	

State	National Legislation	EU Code of Conduct/EU Common Position	Brokering Provisions
Serbia	Law on export and import of Arms and Military Equipment (entered into force in October 2014).	Fully harmonized.	Included.
	Decision on establishing National Control List of Arms and Military Equipment ("Official Gazette RoS no.61/17).		
	Rulebook on the Register of Persons Licensed to Conduct Export and Import of Arms and Military Equipment, Brokering Activities and Technical Assistance ("Official Gazette RoS", no 28/15).		
	Rulebook on the application form for the issuance of license, license form and other forms of documents accompanying export and import of arms and military equipment ("Official Gazette RoS", no 28/15).		
	Rulebook on the specific security checks. ("Official Gazette RoS", no 28/15).		

TABLE OF REGIONAL ACTIVITIES IN WHICH STATES PARTICIPATED DURING 2018⁽⁶⁾

Event Location, Host Country & Date	Participants	State or Organization Supporting the Activity	Description of the Activity
Vienna, Austria, 25 June 2018	Albania, Bosnia and Herzegovina, Montenegro, North Macedonia, Serbia	U.S. State Department/ EXBS	Wassenaar Arrangement - Technical briefing for non-member states
Valletta, Malta 25-27 June 2018	Albania, Bosnia and Herzegovina, North Macedonia, Serbia	U.S. State Department/ EXBS	Workshop on Strategic Trade Controls and Counterproliferation: Investigation and Prosecution
Tirana, Albania 10 – 11 October 2018	Albania, Bosnia and Hercegovina, North Macedonia, Montenegro, Serbia	EU/COARM - BAFA	EU Outreach Project on the Promotion of Effective Arms Export Controls, Regional Workshop

⁶ The table only includes activities related to conventional arms export controls in which at least two states in the region participated.

TABLE SHOWING INTERNET ADDRESSES AND CONTACT DETAILS OF NATIONAL AUTHORITIES RESPONSIBLE FOR ARMS EXPORT CONTROL

State	Institution	Contact Details	Website
Albania	State Export Control Authority	Address: Rr. "Skënderbej", Pall, 4 Kati V 1000 Tiranë Tel/Fax: +355 4 2416 096 E-mail: info_akshe@mod.gov.al	www.akshe.gov.al
Bosnia and Herzegovina	Ministry of Foreign Trade and Economic Relations	Address: Musala 9 71000 Sarajevo Tel: +387 33 220 546 Fax: +387 33 220 091 E-mail: dragisa.mekic@mvteo.gov.ba	www.mvteo.gov.ba
	Ministry of Defence	Address: Hamdije Kreševljakovića 98 71000 Sarajevo Tel: +387 33 286 545	www.mod.gov.ba
	Ministry of Foreign Affairs	Address: Musala 2 71000 Sarajevo Tel: +387 33 281 100	www.mfa.gov.ba
	Ministry of Security	Address: Trg BiH 2 71000 Sarajevo Tel: +387 33 213 623	www.msb.gov.ba
Montenegro	Ministry of Economy	Address: Rimski trg 45 81000 Podgorica Tel: +382 20 482 294 Fax: +382 20 234 576	www.mek.gov.me
	Ministry of Defence	Address: Jovana Tomasevica 29 81000 Podgorica Tel: + 382 20 483 297 Fax: +382 20 483 261	www.mod.gov.me
	Ministry of Interior Affairs	Address: Bulevar Svetog Petra Cetinjskog 22 81000 Podgorica Tel: + 382 20 481 801 Fax: +382 20 227 325	www.mup.gov.me
	Ministry of Foreign Affairs and European Integration	Address: Stanka Dragojevića 2 81000 Podgorica Tel: + 382 20 244 413 Fax: +382 20 225 702	www.mvp.gov.me

State	Institution	Contact Details	Website
North Macedonia	Ministry of Interior	Address: Dimce Mircev.9 1000 Skopje	www.moi.gov.mk
	Ministry of Foreign Affairs	Address: Filip II Macedonian Boulevard 7 1000 Skopje	www.mfa.gov.mk
	Ministry of Economy	Address: Jurij Gagarin15 1000 Skopje	www.economy.gov.mk
Serbia ⁷	Ministry of Trade, Tourism and Telecommunications	Address: Nemanjina 26 11000 Belgrade Tel: +381 11 2642 115	www.mtt.gov.rs

⁷ In the process of deciding on the request, the competent ministry obtains an approval from the Ministry of Foreign Affairs, the Ministry of Defence, the Ministry of Interior and the Security Information Agency.

NOTES







CIP - Каталогизација у публикацији Народна библиотека Србије, Београд

339.564:623.44(100)"2018"(083.41)

REGIONAL Report on Arms Exports in 2018 / [editor Nenad Bošković]. - Beograd : UNDP SEESAC, 2020 (Beograd : Cicero). - 64 str. : tabele, graf. prikazi ; 30 cm

Tiraž 100. - Napomene uz tekst.

ISBN 978-86-7728-291-2

а) Оружје -- Извоз -- 2018 -- Статистика

COBISS.SR-ID 23986953

